# SCIENCE OF SPICES & CULINARY HERBS LATEST LABORATORY, PRE-CLINICAL, AND CLINICAL STUDIES

Editors: Atta-ur-Rahman M. Iqbal Choudhary Sammer Yousuf

## **Bentham Books**

## Science of Spices and Culinary Herbs

## Latest Laboratory, Pre-clinical, and Clinical Studies

## (Volume 5)

### Edited by

### Atta-ur-Rahman, FRS

Kings College, University of Cambridge, Cambridge, UK

### M. Iqbal Choudhary & Sammer Yousuf

H.E.J. Research Institute of Chemistry, International Center for Chemical and Biological Sciences, University of Karachi, Karachi, Pakistan

### Science of Spices & Culinary Herbs

Latest Laboratory, Pre-clinical, and Clinical Studies

*Volume # 5* 

Editors: Prof. Atta-ur-Rahman, Prof. M. Iqbal Choudhary & Dr. Sammer Yousuf

ISSN (Online): 2590-0781

ISSN (Print): 2590-0773

ISBN (Online): 978-981-4998-15-4

ISBN (Print): 978-981-4998-16-1

ISBN (Paperback): 978-981-4998-17-8

©2021, Bentham Books imprint.

Published by Bentham Science Publishers Pte. Ltd. Singapore. All Rights Reserved.

### BENTHAM SCIENCE PUBLISHERS LTD.

### End User License Agreement (for non-institutional, personal use)

This is an agreement between you and Bentham Science Publishers Ltd. Please read this License Agreement carefully before using the ebook/echapter/ejournal (**"Work"**). Your use of the Work constitutes your agreement to the terms and conditions set forth in this License Agreement. If you do not agree to these terms and conditions then you should not use the Work.

Bentham Science Publishers agrees to grant you a non-exclusive, non-transferable limited license to use the Work subject to and in accordance with the following terms and conditions. This License Agreement is for non-library, personal use only. For a library / institutional / multi user license in respect of the Work, please contact: permission@benthamscience.net.

### **Usage Rules:**

- 1. All rights reserved: The Work is the subject of copyright and Bentham Science Publishers either owns the Work (and the copyright in it) or is licensed to distribute the Work. You shall not copy, reproduce, modify, remove, delete, augment, add to, publish, transmit, sell, resell, create derivative works from, or in any way exploit the Work or make the Work available for others to do any of the same, in any form or by any means, in whole or in part, in each case without the prior written permission of Bentham Science Publishers, unless stated otherwise in this License Agreement.
- 2. You may download a copy of the Work on one occasion to one personal computer (including tablet, laptop, desktop, or other such devices). You may make one back-up copy of the Work to avoid losing it.
- 3. The unauthorised use or distribution of copyrighted or other proprietary content is illegal and could subject you to liability for substantial money damages. You will be liable for any damage resulting from your misuse of the Work or any violation of this License Agreement, including any infringement by you of copyrights or proprietary rights.

### **Disclaimer:**

Bentham Science Publishers does not guarantee that the information in the Work is error-free, or warrant that it will meet your requirements or that access to the Work will be uninterrupted or error-free. The Work is provided "as is" without warranty of any kind, either express or implied or statutory, including, without limitation, implied warranties of merchantability and fitness for a particular purpose. The entire risk as to the results and performance of the Work is assumed by you. No responsibility is assumed by Bentham Science Publishers, its staff, editors and/or authors for any injury and/or damage to persons or property as a matter of products liability, negligence or otherwise, or from any use or operation of any methods, products instruction, advertisements or ideas contained in the Work.

### Limitation of Liability:

In no event will Bentham Science Publishers, its staff, editors and/or authors, be liable for any damages, including, without limitation, special, incidental and/or consequential damages and/or damages for lost data and/or profits arising out of (whether directly or indirectly) the use or inability to use the Work. The entire liability of Bentham Science Publishers shall be limited to the amount actually paid by you for the Work.

#### General:

2. Your rights under this License Agreement will automatically terminate without notice and without the

<sup>1.</sup> Any dispute or claim arising out of or in connection with this License Agreement or the Work (including non-contractual disputes or claims) will be governed by and construed in accordance with the laws of Singapore. Each party agrees that the courts of the state of Singapore shall have exclusive jurisdiction to settle any dispute or claim arising out of or in connection with this License Agreement or the Work (including non-contractual disputes or claims).

need for a court order if at any point you breach any terms of this License Agreement. In no event will any delay or failure by Bentham Science Publishers in enforcing your compliance with this License Agreement constitute a waiver of any of its rights.

3. You acknowledge that you have read this License Agreement, and agree to be bound by its terms and conditions. To the extent that any other terms and conditions presented on any website of Bentham Science Publishers conflict with, or are inconsistent with, the terms and conditions set out in this License Agreement, you acknowledge that the terms and conditions set out in this License Agreement shall prevail.

Bentham Science Publishers Pte. Ltd. 80 Robinson Road #02-00 Singapore 068898 Singapore Email: subscriptions@benthamscience.net



### CONTENTS

PREFACE	i
LIST OF CONTRIBUTORS	iii
CHAPTER 1 CLOVE: THE SPICE OF POLYVALENT MERIT	1
Abdul Jalil Shah, Reyaz Hassan Mir, Roohi Mohi-ud-din, Prince Ahad Mir, Saba	
Sabreen, Rafia Jan, Taha Umair Wani, Shah Asma Farooq and Mubashir Hussain,	
Masoodi	
INTRODUCTION	
BOTANY, TAXONOMY & DISTRIBUTION	
Taxonomical classification of <i>S. aromaticum</i> (L.)	
ETHNOMEDICINAL/TRADITIONAL USES	
METHODS	
PHYTOCHEMISTRY OF CLOVE	
PHARMACOLOGICAL ACTIVITIES	
Antioxidant Activity	
Anesthetic Activity	
Anti-bacterial Activity	
Anti-bacterial Activity	
Herbicidal Activity	
Insecticidal Activity	
Antiviral Activity	
Nematicidal Activity	
Hepatoprotective Activity	
Antidiabetic Property	
Antiplatelet Activity	
Antinociceptive Property	
Anti-inflammatory Activity	
Anticancer Activity	
TOXICITY STUDIES	
PHARMACOKINETIC STUDIES	
CONCLUSION AND FUTURE PERSPECTIVES	
LIST OF ABBREVIATIONS	
CONSENT FOR PUBLICATION	
CONFLICT OF INTEREST	19
ACKNOWLEDGEMENTS	19
REFERENCES	19
CHAPTER 2 BLACK CUMIN SEEDS: FROM ANCIENT MEDICINE TO CURRENT	
CLINICAL TRIALS	27
Toktam Akaberi, Maryam Akaberi, Faegheh Farhadi and Seyed Ahmad Emami	
INTRODUCTION	28
Nigelle estive in Traditional Madiaina	29
6	
Phytochemistry	
Anti-inflammatory and Antioxidant Activities	
Asthma	
Rheumatoid Arthritis and Osteoarthritis	
Anti-virus Activity	
Wound Healing Activity	
Hepatoprotective Activity	45

Renal Protective Activity	46
Metabolic Problems	
Cancer	47
Neuroprotective Activities	
Clinical Studies	
CONCLUDING REMARKS	
CONSENT FOR PUBLICATION	48
CONFLICT OF INTEREST	48
ACKNOWLEDGEMENT	48
ABBREVIATIONS	48
REFERENCES	50
CHAPTER 3 MENTHA ARVENSIS (L.): AN INSIGHT ON THE PHARMACOLOGICAL AND PHYTOCHEMICAL PROFILE	60
Mohd Akbar Dar, Prince Ahad, Weekar Younis, Showkat Rasool, Bahar Ahmad	
Seema Akbar and Mubashir Hussain Masoodi	
INTRODUCTION	61
Scientific Classification	61
Taxonomy	61
Vernacular/Common Names	
Distribution and Spread of Usage	
Traditional Uses	
Pharmacology Report	63
Antimicrobial Activity	64
Antioxidant Activity	65
Antifertility Activity	65
Effect on Anaphylactic Reactions and Production of (TNF)-alpha	66
Radioprotective Effect	66
Cardiovascular Effects	
Anti-ulcer Activity	
Neuroleptic Activity	
Nephroprotective Activity	
Sedative-Hypnotic Activity	
Antiemetic Activity	
Analgesic Activity	
Anti-Allergic Activity	
Anti-Inflammatory Activity	
Anticancer Activity	
Phytochemistry Report	
CONCLUSION	
CONSENT FOR PUBLICATION:	
CONFLICT OF INTEREST	
ACKNOWLEDGEMENTS	
REFERENCE	80
<b>CHAPTER 4</b> ZINGIBER OFFICINALE: THE GOLDEN SPICE, AS PORTRAYED IN AYURVEDA	84
Rabinarayan Acharya and Om Prakash Rout	
INTRODUCTION	85
BIOLOGICAL SOURCE	
Synonyms	
HABITAT AND DISTRIBUTION	

VERNACULAR NAMES	
BOTANICAL IDENTIFICATION	
Description of the Plant	
Macroscopic Identification of Official Part (Tables 1 and 2)	
MICROSCOPIC	
Powder	
PHYTOCONSTITUENTS	
GINGER IN ANCIENT AYURVEDIC TEXTS	
Nomenclature	
Ayurvedic Pharmacodynamics	
Actions and Therapeutic Uses	
QUALITATIVE STANDARDS	
Indian Standards	
Pharmacopoeia Standard	
United States Standards	
European Standards	
PHARMACOLOGICAL ACTIONS	
Ayurvedic Approach of Management of Pain and Inflammation (Vata)	
Antioxidant Activity	
VETERINARY USES	
PHARMACOVIGILANCE CONCERN	
Toxicology	
Ginger is Generally Recognized as Safe	
Subacute Thyroiditis Following Ginger Consumption	
Contraindication	
CONCLUSION	
CONSENT FOR PUBLICATION	
CONFLICT OF INTEREST	
ACKNOWLEDGEMENT	
REFERENCES	
CHAPTER 5 EFFECTS OF CINNAMON ON HEALTH AND ITS POTENTIAL AS	
FUNCTIONAL FOOD INGREDIENT	115
Feyza Tosya and Sibel Bolek	115
INTRODUCTION	
Nutritional Composition of Cinnamon	
Health Benefits of Cinnamon	
Effects of Cinnamon on Diabetes Mellitus	
Antiinflammatory Effect	
Anticancer Effect	
Antioxidant Effect	
Antibacterial and Antifungal Effects	
Side Effects of Cinnamon Consumption	
Safety Levels of Cinnamon And Components	
Case Studies on Nutrient Enrichment with Cinnamon	
CONCLUSION	
CONSENT FOR PUBLICATION	
CONFLICT OF INTEREST	
ACKNOWLEDGEMENTS	
REFERENCES	124

Ceyda Sibel KILIÇ	
NTRODUCTION	
FRADITIONAL USES	
Traditional Uses in Turkey	
Traditional Uses in Iran	
Traditional Uses in Other Parts of the World	
ACTIVE SUBSTANCES	
Fatty Acid Composition and Sterols Found in the Fixed Oil Obtained fro	
Essential Oil Composition	
Phenolic Substances/Polyphenols	
Macro and Micro Elements	
Amino Acids and Proteins	
Vitamins	
Other Substances	
BIOACTIVITY STUDIES PERFORMED ON THE SPECIES	
Anti AChE Activity	
Antiangiogenic Activity	
Anticancer Activity	
Antidiabetic/Hypoglycemic Activity	
Antigenotoxic/Genotoxic Activity	
Anti-Inflammatory Activity	
Antilipidemic Activity	
Antimicrobial/Antifungal Activity	
Antinociceptive Activity	
Antioxidant Activity	
Cardiovascular Activity	
Dentistry	
Dermatological Diseases/Wound Healing	
Hepatoprotective Activity	
Osteoarthritis Treatment	
Other Effects	
SIDE EFFECTS/ADVERSE EFFECTS	
CONCLUDING REMARKS	
CONSENT FOR PUBLICATION	
CONFLICT OF INTEREST	
ACKNOWLEDGEMENTS	
REFERENCES	

### PREFACE

Spices and culinary herbs have been used as food and medicine since antiquity. Their use in traditional medicines is well documented. The field of research on spices, as health promoting and disease preventing materials, received a new impetus with the scientific work on turmeric as a source of anti-inflammatory, anti-arthritic, anticancer and antioxidant compounds. Since then tremendous studies have been conducted to decipher the science behind the therapeutic and nutritional properties of spices and culinary herbs. The world literature on phytochemistry, pharmacology, preclinical and clinical trials on health foods and spices is fast growing, creating the need for comprehensive reviews with critical analysis of the available data. The 5<sup>th</sup> volume of the book series "*Science of Spices & Culinary Herbs*" is a compilation of several such reviews, contributed by leading experts in the field.

The review by Shah *et al* is focused on the recent literature on ethnomedicinal uses, unique chemistry and a range of pharmacological properties of the versatile spice clove, Svzvgium aromaticum. Clove is famous for its essential oils, and it is widely used and tested for its antifungal, nematicidal, antitumor, anti-inflammatory, anesthetic, pain relieving and insecticidal properties, to name a few. Age old Black Cumin (Nigella sativa) seeds have attracted major scientific interest in recent years due to its novel secondary metabolites, such as thymoquinone, nigellidine, and nigellicine, and for their therapeutic properties. Akaberi et al have reviewed the results of various clinical trials on black cumin seeds and its oil for treatment of infertility, cancer, asthma, non-alcoholic fatty liver diseases and rheumatoid arthritis, as well as for the chemistry, and pharmacology of this important spice. Dar et al have contributed a review on pharmacological and clinical studies on Mint or Indian "Podina", Mentha arvensis in the context of its nutritional, ethnomedicinal, phytochemical, and biological properties, such as antimicrobial, anti-oxidant, antifertility, TNF-alpha inhibition, and neuroprotective, etc. They have also presented results of clinical studies on the efficacy of *Mentha* extract preventing chemotherapy induced nausea and vomiting, and in the management of somatic and psychological symptoms of premenstrual syndrome. Rabinarayan Acharya has contributed a review on the use of Zingiber officinale (Ginger) as an essential constituent of Ayurvedic medicines in India. The author has provided a critical review of nutritional and phytochemical properties, as well as clinical evaluation of Ginger extract, and its phytoconstituents for the treatment of post-operative nausea and vomiting, excessive menstural bleeding and dysmenorrhea, diabetes, rheumatic disorders, etc. The article of Tosya and Bolek focuses on nutritional importance, chemical constituents and mechanisms of action of one of the most important spices, cinnamon (*Cinnamomum verum*) bark. They have also discussed the use of cinnamon as a food ingredient, and the changes it causes in the structures of various foods. Sumac (*Rhus coriar*) is a common spice, also known for health benefits. Ceyda S. Kilic present a review on primary and secondary metabolites of Sumac, its reported antioxidants and its anticancer properties.

We would like to express our thanks to all the authors of the above cited review articles for their excellent contributions in this dynamic and exciting field of biomedical and pharmaceutical research. The efforts of the efficient team of Bentham Science Publishers, particularly Mrs. Fariya Zulfiqar (Manager Publications), and Mr. Mahmood Alam (Editorial Director) for the timely production of the 5<sup>th</sup> volume deserve our appreciation.

Karachi, Pakistan

M. Iqbal Choudhary & Sammer Yousuf Atta-ur-Rahman, FRS H.E.J. Research Institute of Chemistry Kings College University of Cambridge International Center for Chemical and Biological Sciences Cambridge University of Karachi UK

ii

### **List of Contributors**

Abdul Jalil Shah	Pharmaceutical Chemistry Division, Department of Pharmaceutical Sciences, School of Applied Sciences and Technology, University of Kashmir, Hazratbal, Srinagar-190006, Kashmir, India
Bahar Ahmad	Department of Pharmaceutical Chemistry, Jamia Hamdard University, New Delhi, India-110062
Ceyda Sibel KILIÇ	Department of Pharmeceutical Botany, Faculty of Pharmacy, Ankara University, Ankara, Turkey
Faegheh Farhadi	Department of Pharmacognosy, School of Pharmacy, Mashhad University of Medical Sciences, Mashhad, Iran
Feyza Tosya	Department of Food Technology, University of Health Sciences, Istanbul, Turkey
Maryam Akaberi	Department of Pharmacognosy, School of Pharmacy, Mashhad University of Medical Sciences, Mashhad, Iran
Mohd Akbar Dar	Natural Product Research Lab, Department of Pharmaceutical Sciences, University of Kashmir, Hazratbal, Srinagar, Jammu and Kashmir, India-190006
Mubashir Hussain Masoodi	Natural Product Research Lab, Department of Pharmaceutical Sciences, University of Kashmir, Hazratbal, Srinagar, Jammu and Kashmir, India-190006
Om Prakash Rout	Department of Drvyaguna, Shri NPA Government Ayurveda College, Raipur, Chhattisgarh, India
Prince Ahad	Pharmacognosy and Phytochemistry Lab, Department of Pharmaceutical Sciences, University of Kashmir, Hazratbal, Srinagar, Jammu and Kashmir, India-190006
Prince Ahad Mir	Amritsar Pharmacy College, 12 KM stone Amritsar Jalandhar GT Road, Mandwala-143001, India
Rabinarayan Acharya	Department of Dravyaguna, Institute of Teaching and Research in Ayurveda, Jamnagar, Gujarat, India
Rafia Jan	Department of Pharmacology & Toxicology, National Institute of Pharmaceutical Education & Research (NIPER), Mohali, Punjab-160062, India
Reyaz Hassan Mir	Pharmaceutical Chemistry Division, Department of Pharmaceutical Sciences, School of Applied Sciences and Technology University of Kashmir, Hazratbal, Srinagar-190006, Kashmir, India
Roohi Mohi-ud-din	Pharmacognosy and Phytochemistry Division, Department of Pharmaceutical Sciences, School of Applied Sciences and Technology, University of Kashmir, Hazratbal, Srinagar-190006, Kashmir, India
Saba Sabreen	Pharmaceutical Chemistry Division, Department of Pharmaceutical Sciences, School of Applied Sciences and Technology, University of Kashmir, Hazratbal, Srinagar-190006,Kashmir, India
Seema Akbar	Regional Research Institute of Unani Medicine, University of Kashmir, Hazratbal Srinagar, Srinagar-190006, Kashmir, India

Seyed Ahmad Emami	Department of Pharmacognosy, School of Pharmacy, Mashhad University of Medical Sciences, Mashhad, Iran Department of Traditional Medicine, School of Pharmacy, Mashhad University of Medical Sciences, Mashhad, Iran	
Shah Asma Farooq	MM College of Pharmacy, Maharishi Markandeshwer Deemed to be University, Mullana, Ambala, India	
Showkat Rasool	Phytopharmaceutical Research Lab, Jamia Hamdard University, New Delhi, India-110062	
Sibel Bolek	Department of Food Technology, University of Health Sciences, Istanbul, Turkey	
Taha Umair Wani	Department of Nanotechnology, University of Kashmir, Hazratbal, Srinagar- 190006, Kashmir, India	
Toktam Akaberi	Department of Organic Chemistry, Ferdowsi University, Mashhad, Iran	
Weekar Younis	Pharmacognosy and Phytochemistry Lab, Department of Pharmaceutical Sciences, University of Kashmir, Hazratbal, Srinagar-190006, Kashmir, India	

### **Clove: The Spice of Polyvalent Merit**

Abdul Jalil Shah<sup>1</sup>, Reyaz Hassan Mir<sup>1,\*</sup>, Roohi Mohi-ud-din<sup>2</sup>, Prince Ahad Mir<sup>3</sup>, Saba Sabreen<sup>1</sup>, Rafia Jan<sup>4</sup>, Taha Umair Wani<sup>5</sup>, Shah Asma Farooq<sup>6</sup> and Mubashir Hussain Masoodi<sup>1,\*</sup>

<sup>1</sup> Pharmaceutical Chemistry Division, Department of Pharmaceutical Sciences, School of Applied Sciences and Technology, University of Kashmir, Hazratbal, Srinagar-190006, Kashmir, India

<sup>2</sup> Pharmacognosy and Phytochemistry Division, Department of Pharmaceutical Sciences, School of Applied Sciences and Technology, University of Kashmir, Hazratbal, Srinagar-190006, Kashmir India

<sup>3</sup> Amritsar Pharmacy College, 12 KM Stone Amritsar, Jalandhar GT Road, Mandwala-143001, India

<sup>4</sup> Department of Pharmacology & Toxicology, National Institute of Pharmaceutical Education & Research (NIPER), Mohali, Punjab-160062, India

<sup>5</sup> Department of Nanotechnology, University of Kashmir, Hazratbal, Srinagar-190006, Kashmir, India

<sup>6</sup> MM College of Pharmacy, Maharishi Markandeshwer Deemed to be University, Mullana, Ambala, India

Abstract: Syzygium aromaticum (Family Myrtaceae), commonly acknowledged as clove, is one of the most valuable spices in the world trade market with global distribution, though Indonesia has maintained its top position as a producer. Clove has sustained its value in the past, dating back to 1700 BC, as is evident from clove found in a ceramic vessel in Syria and modern society. It is well integrated into culinary and non-culinary practices. Apart from culinary use, its distinctive chemical style has demonstrated incredible potential for cosmetic, medicinal, nutrition, and agricultural applications. The ORAC (Oxygen Radical Absorption Capacity) of the clove is above 10 million, making it the most potent antioxidant source ever found in a natural system. Clove imparts a vast range of activities due to various chemical compounds, for example, phenolics, monoterpenes, sesquiterpenes, and other hydrocarbon compounds. The significant phytoconstituents present in clove oil are primarily eugenol (70-85%), trailed by eugenol acetate (14-15%), and  $\beta$ -caryophyllene (5–12%). Their derivatives result in an extensive gamut of biological activity as antifungal, herbicidal, nematicidal, antitumor, anti-inflammatory, antioxidant, antiviral, antimicrobial, antidiabetic, antithrombotic, anaesthetic, pain-relieving, and insect repellent properties. Clove also finds its exceptional locus among various traditional medicinal practices.

<sup>\*</sup> Corresponding authors Mubashir Hussain Masoodi and Reyaz Hassan Mir: Department of Pharmaceutical Sciences, School of Applied Sciences and Technology, University of Kashmir, Hazratbal, Srinagar-190006, Kashmir, India; Tel: 9419076525; E-mail: mubashir@kashmiruniversity.ac.in and E-mail: reyazhassan249@gmail.com, respectively

### 2 Science of Spices & Culinary Herbs, Vol. 5

Along these lines, it is wise to say that clove itself has magnanimous pride among natural products. That is why we thought of covering its phytochemistry, phytopharmacology, and traditional values in detail. This chapter aims to present a comprehensive review of traditional and ethnomedicinal uses of clove in traditional medicine. We will then discuss the pharmacological activities reported for clove.

**Keywords:** Antioxidant, Clove, Eugenol, Pharmacological properties, Phytochemistry, Traditional medicine.

### **INTRODUCTION**

Syzygium aromaticum (Clove) is a dried, aromatic, and unopened flower bud obtained from a tree belonging to the Myrtaceae family, a taxon of dicotyledon plants [1]. Syzygium is the largest genus of the Myrtaceae family, comprising about 1200 to 1800 species of flowering plants. Various synonyms used for the clove are *Caryophyllus aromaticus*, *Caryophyllus* silvestris, Eugenia carvophyllus, Jambosa carvophyllus, and Myrtus carvophyllus [2]. Clove is known by different vernacular names in different languages. It is known as garanful (Arabic), Karamfil (Bulgarian), Ding Xiang (Chinese), Jeonghyang (Korean), Kruidnagel (Danish), Garifalo (Greek), Gvosdika (Russian), Clavo (Spanish), Mikhaki (Georgian), Nelke (German), Szegfu (Hungarian), Cengkeh Krustnaglinas (Indonesian), Choji (Japanese). (Latvian), Laung (Urdu/Punjabi/Hindi) Lawang (Nepalese), Carvo de India (Portuguese), Mikhak (Persian), Carenfil (Turkish), Garn ploo (Thai), Dhing Huong (Vietnamese), and Kala (Pashto) [3]. Clove is found in tropical and subtropical areas of Asia, Africa, Madagascar, and throughout Pacific and Oceanic regions [1, 2]. Clove is the most essential and second valuable spice in world trade and is widely cultivated in North Maluku Islands in Indonesia. Major cultivator countries of clove are Pemba, Zanzibar, Indonesia, Madagascar, and some wild clove varieties found in Bacan, Ternate, Motir, Tidore, Makian, and Western parts of Irian Jaya [4].

### **BOTANY, TAXONOMY & DISTRIBUTION**

*S. aromaticum* is an evergreen tree that grows up to a height of 8-12 m; branches are semi-erect, greyish in color, and dense. Leaves are large oblong to elliptic, simple obovate opposite, glabrous, and possess plenty of oil glands on the lower surface. The tree begins flowering in about seven years and continues flowering for 80 years or more [4]. Flowers are small, crimson in color, and hermaphrodite (bisexual) borne at the terminal ends of short branches arranged in clusters. Each peduncle carries 3 to 4 stalked flowers, and inflorescence length remains between 4 to 5 cm (Fig. 1). Young flower buds are pale in color and slowly change to green and further to bright red when buds are ready for harvesting. These are 1-2 cm long with a thick cylindrical ovary consisting of four fleshy sepals. Buds are

### Clove: The Spice of Polyvalent Merit

### Science of Spices & Culinary Herbs, Vol. 5 3

divided into an elongated stem and a globose bulbous head, which stimulates the nail. Fruit matures nine months after flowering, and the red ovary gradually turns to reddish-purple. The fruit nearly contains one or two seeds known as the mother of clove. The cultivated trees are rarely allowed to reach the fruit stage. These are harvested when they develop dark red ellipsoid berry. Harvesting should be done when buds have 1.5-2 cm length, long calvx terminating in four closed petals (forming a tiny ball in the core) and spreading sepals [3, 5, 6]. Clove growth requires well-drained, loamy, and organic matter-rich soils. Constant temperature above 10 °C is crucial, while the optimum temperature is around 20 to 30 °C. Clove tree requires heavy sunlight with high atmospheric temperature (25 to 35 °C), well-distributed rainfall 150 to 300 cm, and high humidity above 70% [7]. This species cannot tolerate soggy conditions [3]. S. aromaticum (L.) tree is habitually grown at 200 m altitude above sea level in coastal areas. Clove buds are collected before flowering during the maturation phase. The collection is done either manually or chemically using a natural phyto-hormone that releases ethylene in the vegetal tissue, producing precocious maturation [9].



Fig. (1). S. aromaticum aerial parts.

### Taxonomical classification of S. aromaticum (L.) [5]:

Kingdom: Plantae

Subkingdom: Tracheobionta

Superdivision: Spermatophyta

Division: Magnoliophyta

Class: Magnoliopsida

Subclass: Rosidae

**Order:** Myrtales

Family: Myrtaceae

**CHAPTER 2** 

### **Black Cumin Seeds: From Ancient Medicine to Current Clinical Trials**

Toktam Akaberi<sup>1,#</sup>, Maryam Akaberi<sup>2,#</sup>, Faegheh Farhadi<sup>2</sup> and Seyed Ahmad Emami<sup>2,3,\*</sup>

<sup>1</sup> Department of Organic Chemistry, Ferdowsi University, Mashhad, Iran

<sup>2</sup> Department of Pharmacognosy, School of Pharmacy, Mashhad University of Medical Sciences, Mashhad, Iran

<sup>3</sup> Department of Traditional Medicine, School of Pharmacy, Mashhad University of Medical Sciences, Mashhad, Iran

Abstract: Black cumin seeds are the seeds from *Nigella sativa* (Ranunculaceae), an annual flowering plant native to southwest Asia. Traditionally, the seeds or the oil from them have been used for a range of health problems, particularly diabetes, digestive diseases, arthritis, and asthma, as well as a food additive and spice. Laboratory studies have shown that the seeds of N. sativa have anti-diabetic, anti-hyperlipidemic, anticonvulsant, anti-microbial, anti-hypertensive, anti-asthmatic and anti-cancer activities. It has also been proven to possess analgesic and wound healing properties. These seeds are also of clinical interest, especially for metabolic disorders, as they have the ability to reduce fat body contents and have beneficial effects on hypertension and diabetes. In addition, many clinical trials are ongoing to investigate the effects of black cumin seeds for the treatment of infertility, cancer, asthma, non-alcoholic fatty liver disease (NAFLD), and arthritis rheumatoid. The mode of action of black cumin seeds is mostly mediated via anti-oxidant, immunomodulatory, cytoprotective and antiinflammatory mechanisms. The most important bioactive constituents of black cumin seeds are essential oils, including thymoquinone and alkaloids, including pyrazole alkaloids such as nigellidine and nigellicine, and isoquinoline alkaloids such as nigellimine-N-oxide. The aim of the current chapter is to review the chemical, botanical, and pharmacological studies as well as the clinical potential of black cumin seeds.

**Keywords:** Asthma, Black cumin seeds, Metabolic syndrome, *Nigella sativa*, Ranunculaceae, Thymoquinone.

<sup>\*</sup> **Corresponding author Seyed Ahmad Emami:** Department of Traditional Pharmacy, School of Pharmacy, Mashhad University of Medical Sciences, Mashhad, Iran; Tel: +9831801267; E-mail: emamia@mums.ac.ir

<sup>&</sup>lt;sup>#</sup> These authors have equal contribution.

Akaberi et al.

### **INTRODUCTION**

*Nigella sativa* is a dicotyledonous flowering plant belonging to the Ranunculaceae family. The black seeds, known as black cumin seeds or black seeds in English, "Siahdaneh" in Persian, and "Habbata Al-Barakah" in Arabic, are embedded inside the plant capsules and have a bitter taste and aromatic odor. The seeds of *N. sativa* have been used traditionally as herbal medicine, additive in bread, cookies, food preservative, or spice in various cultures (Fig. 1). The seeds or oil have been frequently recommended and prescribed in Ayurvedic, African, Islamic and Chinese medicines as a general tonic and for treating various diseases [1]. Phytochemically, the black cumin seeds possess non-volatile oil [2], essential oil [3], alkaloids [4 - 7], saponins [8, 9], *etc.* Non-volatile oil mainly constitutes tocopherols, fatty acids, including palmitic, oleic, linoleic, and stearic acids. The volatile oil of black cumin seeds constitutes over a hundred components, depending on the region of cultivation and the extraction method. Thymoquinone (30–48%) in combination with its derivatives, such as thymohydroquinone and thymolin, are the major bioactive compounds in the volatile oil [3].



**Fig. (1).** *Nigella sativa* seeds (A); The flowers of *N. sativa* bearing black seeds (B); The oil obtained from black cumin seeds (C); The seeds have been traditionally used as food additives (D). The photos are from the websites: https://gosumitup.com/health-benefits-of-nigella-seeds-benefits-of-kalonji and https://www.aaj. tv/news/10468476.

### Black Cumin Seeds

### Science of Spices & Culinary Herbs, Vol. 5 29

*Nigella sativa* and thymoquinone have shown potential pharmacological effects such as regulation of blood glucose and lipid levels, which are the main components of metabolic disorders, anti-cancer activities through induction of apoptosis, and anti-inflammatory activities. It is also effective against respiratory diseases and auto-immune disorders [10, 11]. The efficacy and safety of *N. sativa* seeds, its essential oil, and its main components have been confirmed through many human clinical studies. For instance, regarding metabolic disorders, the administration of *N. sativa* oil in patients with diabetes could decrease blood glucose and lipid levels [118]. In addition, seed oil of *N. sativa* showed a significant impact on plasma lipid concentrations, decreasing the total cholesterol, TG, and LDL-C levels [12]. In this chapter, we aim to provide a comprehensive review of the phytochemical investigations, pharmacological studies and clinical trials focused on this valuable spice and medicinal herb. Besides, the therapeutic potential of this plant in different systems of traditional medicine, such as Islamic traditional medicine, is discussed.

### Nigella sativa in Traditional Medicine

Black cumin seeds have been used for centuries in different systems of traditional medicine, fpr e.g. Unani, Ayurveda, Chinese and Islamic medicines as nutritional flavoring agents and natural remedies treating many ailments. In Islamic Traditional Medicine (ITM), black cumin seeds have been applied for a range of diseases. Razi quoted Galen: "Administration of black seeds on the forehead is effective in relieving headaches caused by cold temper. Inhalation of its powder mixture with Irsa oil (lily) is useful in the treatment of early stages of cataracts. Applying a mixture of its powder with vinegar eliminates acne and phlegm swellings. A poultice of a mixture of black cumin seed with old urine eradicates corns and relieves chronic phlegm. Applying a poultice made from black seed powder and water to the navel removes parasitic worms from the gastrointestinal tract. Sipping its decoction with pinewood relieves toothache. Smelling black seed is useful in improving colds and its long-term oral administration is used as an emmenagogue and milk-enhancing agent. Taking it orally with Natron relieves shortness of breath. Oral consumption of one dirham with water is useful in tarantula bites and its smoke is insect repellent". He also quoted Ibn Māsooyeh: "Black cumin seeds are hot and dry in the third degree and one of its major properties is to eliminate phlegm and melancholy fevers and eliminate tapeworms" [13].

Ibn Sinā (Avicenna) considers black seed as a pungent spice with anti-phlegm and anti-flatulence properties that eliminate warts, moles, scars, and leprosy. He also believed that whenever roasted black seed is left in a bag and placed on the forehead, it is effective in treating colds. If the powder is soaked in vinegar

# *Mentha arvensis* (L.): an Insight on the Pharmacological and Phytochemical Profile

Mohd Akbar Dar<sup>1,\*</sup>, Prince Ahad<sup>2</sup>, Weekar Younis<sup>2</sup>, Showkat Rasool<sup>3</sup>, Bahar Ahmad<sup>4</sup>, Seema Akbar<sup>5</sup> and Mubashir Hussain Masoodi<sup>1</sup>

<sup>1</sup> Natural Product Research Lab, Department of Pharmaceutical Sciences, University of Kashmir, Hazratbal, Srinagar, Jammu and Kashmir, India-190006

<sup>2</sup> Pharmacognosy and Phytochemistry Lab, Department of Pharmaceutical Sciences, University of Kashmir, Hazratbal, Srinagar, Jammu and Kashmir, India-190006

<sup>3</sup> Phytopharmaceutical Research Lab, Jamia Hamdard University, New Delhi, India-110062

<sup>4</sup> Department of Pharmaceutical Chemistry, Jamia Hamdard University, New Delhi, India-110062

<sup>5</sup> Regional Research Institute of Unani Medicine, University of Kashmir, Hazratbal, Srinagar, Jammu and Kashmir, India-190006

Abstract: Mentha arvensis Linn. commonly called Podina, is a traditional herb of the family Lamiaceae distributed all over the world. First grown in Europe in ancient times, cultivation spread to Japan in the nineteenth century, then to China and other Asian countries ethnomedical records. Preliminary studies from the animal model have provided valuable scientific evidence for its use and the novel bioactive compounds. The chapter summarizes the selected scientific evidence on the pharmacological properties and phytochemistry of Mentha arvensis (L.) over the past 47 years from 1972 to 2020 available on several Non-English journals and English/Non-English, while identifying potential areas of further development of this herb as an economic adjunct. The evidence suggests that the extracts and compounds from Mentha arvensis (L.) possess antimicrobial action against several gram-positive and gram-negative bacteria, antioxidant, antifertility, TNF-alpha inhibition, radioprotective, anti-ulcer, neuroleptic, nephroprotective, sedative-hypnotic, anticancer, antiemetic, analgesic, anti-allergic, anti-inflammatory and other cardiovascular protective activities. The various scientific evidence suggests that there is strong pharmacological potential in developing Mentha arvensis (L.) as a drug to be used in the treatment of various disorders from antimicrobial to anticancer therapy.

**Keywords:** Bioactive compounds, Ethnopharmacology, *Mentha Arvensis*, Novel Herbal Drugs, Podina, Phytochemistry.

<sup>\*</sup> Corresponding Author Mohd Akbar Dar: Natural Product Research Lab, Department of Pharmaceutical Sciences, University of Kashmir, Hazratbal Srinagar, Jammu and Kashmir, India-190006, Tel:+917006061719; Email: mohdakbardar@kashmiruniversity.net

Mentha arvensis

### **INTRODUCTION**

Medicinal plants have been used in healthcare since time immemorial. Natural products from plants, animals, and minerals are the basis for treating human diseases [1]. Medicinal plants are presently in demand, and their acceptance is increasing progressively. Studies have been carried out globally to verify their efficacy, and some of the findings have led to the production of plant-based medicines. The global market value of medicinal plant products exceeds \$100 billion per annum [2]. Medicinal herbs have constantly acted as an overall indicator of ecosystem health. Human beings have undoubtedly considered medicinal plants since ancient times [3]. The majority of the world population has used traditional medicine for thousands of years [4]. The World Health Organization reported that an estimated 80% of the population in developing countries depend on traditionally used medicinal plants for their primary health care [5]. Even the current conventional medicine uses plant-derived phytochemicals as therapeutic agents. Therefore, there is a compelling need for detailed scientific validation of all traditional medicinal plant drugs to establish their efficacy and safety in light of modern science [6]. The plant is shown in Fig. (1) below.



Fig. (1). Mentha arvensis L.

### **Scientific Classification**

### Taxonomy

*Mentha arvensis* L. is a branched herb that grows to a height of 60 cm [7, 8]. The plant possesses suckers and a cylindrical stem with 2.5-5 cm long simple and opposing leaves [7, 8]. Leaves are short petioles or sessile oblong-ovate or lanceolate, obtusely or acutely serrate cuneate at the base, sparsely hairy or almost glabrous; flower lilac, arranged in verticillasters arranged on axils of leaves [7, 8]. The lower surface of the leaves have stomata of diacytic type and striated cuticle

### 62 Science of Spices & Culinary Herbs, Vol. 5

clothing trichomes (3-8 celled) [7, 8]. Glandular trichomes have two types viz. unicellular base with small single cell head and multicellular head, which are the main feature of this family [9].

### Vernacular/Common Names

*Mentha arvensis* L. is distributed all over the world and has been given different cultural names in the countries where it is mostly used [10]. Various vernacular names of *Mentha arvensis* L. are below mentioned below in Table **1** [10].

Name of Language	f Language Vernacular Names	
Sanskrit	Puthea	
Japanese	Midorihakka	
German	Minze	
Chinese	Po-ho	
Hindi	Pudina, podina	
English	Corn mint	
Unani	Pudinah	
Arabian	Putnaj	
Bengali	Pudina	
Nepalese	Nawaghya	
Tamil	Puthina	
Sinhalese	Odutalan	
Kashmiri	Pudenah	

Table 1. Several vernacular names of Mentha arvensis L. in different languages.

### **Distribution and Spread of Usage**

In ancient times *Mentha arvensis* L. was first grown in Europe [11]. But in the nineteenth century, its cultivation was started by Japan [11]. Medicinal use of *Mentha arvensis* L. was first documented by China and Japan [11] and later introduced in India by the name Pudina [11]. *Mentha arvensis* L. is currently widely cultivated in temperate regions of Europe, western and central Asia, and also east of the Himalayas [11].

### Traditional Uses

Traditionally *Mentha arvensis* L. is widely used as a contraceptive [12], carminative, antispasmodic, anti-peptic ulcer healing agent to prevent indigestion,

# *Zingiber officinale*: The Golden Spice, As Portrayed in Ayurveda

### Rabinarayan Acharya<sup>1,\*</sup> and Om Prakash Rout<sup>2</sup>

<sup>1</sup> Department of Dravyaguna, Institute of Teaching and Research in Ayurveda, Jamnagar, Gujarat, India

<sup>2</sup> Department of Drvyaguna, Shri NPA Government Ayurveda College, Raipur, Chhattisgarh, India

**Abstract:** Zingiber officinale Rosc. (Zingiberaceae) - Ginger, an essential raw spice and natural medicine, plays an important role in the kitchen (a food spice) and has medicinal uses worldwide for health benefits. It is an ancient recipe of Indian systems of medicine such as Ayurveda, Unani, Siddha, and Homoeopathy. Ginger is one of the important drugs of the Ayurvedic System of Medicine, known as the universal medicine (*Viswabhesaja*), and found in almost all classical formulations of Ayurveda for the treatment of different diseases, and the majority of Ayurvedic prescription drugs contain ginger as one of the ingredients. The present paper highlights the use of *Zingiber officinale* in the Ayurveda system of medicine in India. In Ayurveda, *Zingiber* officinale is used both in fresh (Ardraka) and dry (*Shunthi*) forms. Description of the drug appears in almost all pharmacopeia of Ayurveda known as *Nighantu* (lexicons), *Samhita* (treaties), *Chikitsagrantha* (Compendia), and *Rasa grantha* (Pharmacopeia), etc. Dry ginger is one of the ingredients of *Trikatu* (group of three pungent spices), a famous Ayurvedic formulation for the treatment of digestive and other disorders.

In Ayurveda, fresh ginger alone or along with other drugs is used in fever, coryza, and bronchial asthma, cough, disorders due to change of place, inadequate digestion, diarrhea, anorexia, piles, oedema, abdominal disorders, fainting, urticaria, earache, and rheumatoid arthritis, *etc*.

Dry ginger alone or with other medicines is used for fever, diarrhea, loss of appetite, indigestion, malabsorption syndrome, piles, hyperacidity, abdominal pain, heart diseases, abdominal lump, diseases of abdomen, oedema, hiccough and bronchial asthma, cough, alcoholism, rheumatoid arthritis, filarial, diseases of the mouth, diseases of the ear, eye diseases, diseases of the head, for purifying breast milk, jaundice and scorpion poisoning, *etc.* 

Recent research works have shown that the drug has nutritional value and has been clinically evaluated and found to be effective in the treatment of postoperative nausea and vomiting, excessive menstrual bleeding and dysmenorrhea, cancer, diabetics, and

<sup>\*</sup> **Corresponding author Rabinarayan Acharya:** Department of Dravyaguna, Institute of Teaching and Research in Ayurveda, Jamnagar, India; Tel: 91 0288 3550552; E-mail: drrnacharya@gmail.com

### Zingiber officinale

### Science of Spices & Culinary Herbs, Vol. 5 79

rheumatic disorders, *etc.* The rhizome is rich in volatile oils (known as ginger essential oils), containing active compounds such as [6]-gingerol (a phenylpropanoid, pungent compound found in fresh ginger), [6]-shogaols (a dehydrated form of gingerols formed when ginger is dried or cooked, responsible for the pungency of dry ginger), zingiberol, Zingiberone, and  $\alpha$ -Zingiberene. The plant has a number of chemicals responsible for its medicinal uses, including antiarthritis, anti-inflammatory, antidiabetic, antibacterial, anticancer, antifungal properties, *etc.* 

Keywords: Ardrak, Dry Ginger, Fresh Ginger, Green Ginger, Shunthi, Spice, Trikatu, Zingiber officinale.

### **INTRODUCTION**

Zingiber officinale, or Ginger, was well-known by the ancients and was widely used by the Greeks and Romans, who regarded it as an Arabian commodity because it arrived from the Red Sea, along with other spices from India. It was a common item of import from the East to Europe between the eleventh and thirteenth centuries A.D., and possibly for a long time before that. Ginger, pepper, garlic, galangal, cubebs, and other spices were taxed as spices. It was often mentioned in the eleventh century. It was also mentioned in Anglo-Saxon domestic works on medicine, and Welsh physicians used it in the thirteenth and fourteenth centuries when it was second to pepper in popularity. Around 1280-90, Marco Polo witnessed it in China and India [1].

Ginger is a popular food spice all over the world. It has been an essential ingredient in Ayurvedic, Chinese, Tibb-Unani, and Siddha medicines for centuries [2]. The deception of ginger is known by many names in Ayurvedic literature, including Mahaushadha (great remedy), Visva (pervade), Visvabheshaja (panacea), Sringavera (antlered), and Katubhadra (the good acrid). In contrast to Ardraka (fresh ginger), its dry form is known as Sunthi and Nagara. It is defined as acrid and digestive in Ayurvedic lexicons and is used to treat cold humours, costiveness, nausea, asthma, cough, colic, palpitation of the heart, tympanitis, swellings, piles, and other ailments. Trikatu (three acrids), one of the frequently used drugs in Ayurveda, contains an equal quantity of dry ginger (Sunthi), black pepper (Maricha), and long pepper (Pilppali) [3].

Nowadays, ginger is one of the most commonly used home remedies all over the world. Ginger rhizomes are used as a spice in food and beverages. The World Health Organization (WHO) monograph on ginger compiles data on antiinflammatory, analgesic, anti-emetic, anti-diabetes properties, and cancer preventive activities available from different sources, including the pharmacopeias of China, Japan, British, African Japanese, Europe and, German commission [4]. Section 409 of the Food and Drug Administration (FDA) has specified in the act about the safety of the intended use of its essential oils, oleoresins (solvent-free), and natural extractives (including distillates) [5].

Ginger is commonly used in the preparation of pickles, confections, and as a restorative or medicinal herb. It is produced in numerous economies, such as India, China, Indonesia, Brazil, and other countries which have humid and tropical conditions. It comes in a variety of forms, including crude ginger, dry ginger, faded dry ginger, ginger powder, ginger oil, ginger oleoresin, ginger treats, ginger lager, brined ginger, ginger wine, ginger squash, ginger pieces, and so forth. Ginger is widely used in convenience food and snacks, culinary, bakery items, sauces and soups, alcoholic and non-alcoholic drinks, confectionery, and chocolate. The opportunities in this sector are expected to develop at a CAGR of 6.50 percent between 2017 and 2022, reaching an approximate value of US\$4.18 billion by the end of 2022 [6].

### **BIOLOGICAL SOURCE**

Ginger is the dried rhizome [7] and fresh rhizome [8] of Zingiber officinale Roscoe, a monocot of the family Zingiberaceae.

### Synonyms

The botanical synonyms [9] are *Amomum zingiber* L., *Curcumia longifolia* Wall., *Zingiber cholmondeleyi* (F.M.Bailey) K.Schum., *Zingiber majus* Rumph., *Zingiber missionis* Wall., and *Zingiber zingiber* (L.) H. Karst.

### HABITAT AND DISTRIBUTION

Habitat: It grows in a wild state.

Global distribution: It is mainly cultivated in China, India, Nepal, Thailand, Nigeria, Indonesia, Bangladesh, Philippines, Republic of Korea, and Sri Lanka [10].

Regional distribution: It is widely cultivated in India, mainly in Assam, Kerala, Odisha, Gujarat, Sikkim, Mizoram, and Arunachal Pradesh [10].

### VERNACULAR NAMES

Ginger is known by various names in different parts of the world [9]. Some of them are Bulgaria: Dzhindzhifil; Cambodia: Chnay; Khnhei; Khnheiphlung; Chinese: Jiang; Croatia: Dumber; Ecuador: Agiringuire; sachaajo; English: Common ginger, garden ginger true ginger; French Polynesia: Rea moru, rea tinito,re'a-ma'ohi,re'amoruru; French: Gingembre,gingembre chinos; Germany:

# Effects of Cinnamon on Health and its Potential as a Functional Food Ingredient

Feyza Tosya<sup>1</sup> and Sibel Bolek<sup>1,\*</sup>

<sup>1</sup> Department of Food Technology, University of Health Sciences, Istanbul, Turkey

Abstract: Cinnamon has been used as a spice in many societies for a long time, as well as for medical use. Botanical source, climatic conditions, and harvesting and production techniques alter the cinnamon's quality and chemical components. However, the geographical origin of the cinnamon and the conditions under which it is processed affect the chemical composition. Essential oils derived from the bark, leaf, and root bark of Cinnamomum verum vary significantly in chemical composition. Cinnamon and its extract are known to have many positive effects on health, regardless of the type. In traditional medicine, cinnamon barks are used in many kinds of treatment methods of diseases, such as gastrointestinal system disorders, type 2 diabetes mellitus, lungs infections, cardiovascular diseases, cancer, and neurological disorders. For several decades, cinnamon has been used for its potential antioxidant, antimicrobial, anti-cancer, anti-inflammatory attributes. It is effective in controlling blood sugar and lipid levels. In this study, components, structures, nutrients of cinnamon were reviewed. Various food enrichment studies with cinnamon were reviewed, and the changes cinnamon caused in the composition of foods were examined.

**Keywords:** Anti-Inflammatory, Anticancer, Antimicrobial, Antioxidant, Antidiabetic Effect, Cinnamon, Enrichment.

### **INTRODUCTION**

Besides its medical use, cinnamon has been used as a spice in many societies for a long time [1, 2]. *Cinnamomum zeylanicum* or *Cinnamomun verum* originated from Sri Lanka and India. *Cinnamomum tamala* comes from the southern hillsides of the Himalayas. *Cinnamomum burmannii*, which is Indonesian cinnamon, originally grows in Sumatra's west. *Cinnamomum pauciflorum* is grown in the southwest of China, northeast India, and the hillside of Assam and Khassia [3].

Botanical source, climatic conditions, and harvesting techniques alter the quality

<sup>\*</sup> Corresponding author Sibel Bolek: Department of Food Technology, University of Health Sciences, Istanbul, Turkey; Tel: +90-216-418 9616; Fax: +90-216-418 9620; E-mail: sibel.bolek@sbu.edu.tr

### 116 Science of Spices & Culinary Herbs, Vol. 5

Tosya and Bolek

and chemical components of cinnamon [4]. Moreover, the geographical origin of the cinnamon and the conditions under which it is processed affect the chemical composition [5]. However, cinnamaldehyde, cinnamate, cinnamic acid, gum, mannitol, coumarins, and essential oils are the main components of cinnamon [6]. The specific flavor and aroma of cinnamon come from its aromatic essential oils [2]. Essential oils derived from the bark, leaf, and root bark of *Cinnamomum verum* vary significantly in chemical composition (Table 1), suggesting that they also vary in their pharmacological effects. These oils, which are from three different parts of the cinnamon plant given in Fig. (1), have the same monoterpene hydrocarbon sequence in different percentages. Each of these oils contains a different main ingredient, such as higher content of cinnamaldehyde is present in bark oil, eugenol in leaf oil, and camphor in root bark oil [1, 6]. Bark oil of cinnamon consists of cinnamaldehyde (80-90%), which is responsible for its sweet taste [5]. This specific taste and smell are due to the oxygen absorption of cinnamaldehyde. When cinnamon gets older, its oxygen absorption increases, making it darker in color and improving resinous compounds. The structures of compounds of cinnamon are given in Fig. (2) [7].



Leaves

Fruits

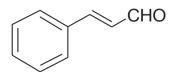
Barks and powder

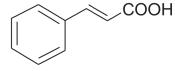
Fig. (1). Part of *C. verum* plants.

Table 1. The distribution of the composition of the *C.verum* according to its different parts.

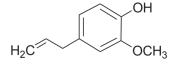
Part of the Plant	Compound	%
Leaves	Cinnamldehyde	1.00-5.00
	Eugenol	70.00-95.00
Bark	Cinnamldehyde	65.00-80.00
	Eugenol	5.00-10.00
Root Bark	Camphor	60.00
Fruit	Trans-Cinnamyl acetate	42.00-54.00
	Caryophyllene	9.00-14.00

Effects of Cinnamon (Table 1) cont	Science of Spices &	Science of Spices & Culinary Herbs, Vol. 5 117	
Part of the Plant	Compound	%	
C.verum Buds	Tepene hydrocarbons	78.00	
	α-Bergamotene	27.38	
	α-Copaene	23.05	
	Oxygenated terpenoids	9.00	
C.verum Flowers	E-Cinnamyl acetate	41.98	
	Trans-a- Bergamotene	7.97	
	Caryophyllene oxide	7.20	

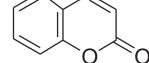




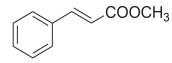
1-cinnamaldehyde







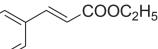
3-eugenol



5-Methyl cinnamate

 $\wedge$ 

4-coumarin



6-Ethyl cinnamate



7-camphor

Fig. (2). Structures of compounds of cinnamon.

### Nutritional Composition of Cinnamon

The nutritional composition of cinnamon is given in Table 2. Cinnamon has a high content of carbohydrates. Fat and protein content are relatively lower compared to the carbohydrate content. Besides, it has rich dietary fiber content. Cinnamon bark oil contains chromium (0.4 mg/g), zinc (2.6 mg/g), iron (7.0

### **CHAPTER 6**

### **Sumac: A Spice with Many Health Benefits**

### Ceyda Sibel KILIÇ<sup>1,\*</sup>

<sup>1</sup> Department of Pharmeceutical Botany, Faculty of Pharmacy, Ankara University, Ankara, Turkey

Abstract: *Rhus coriaria* is a plant which has been known and used for a long time all throughout the world as a dyestuff and condiment, and in addition to these well-known uses, it has various biological activities and thus is being used traditionally in different countries due to various important primary and secondary metabolites that it contains. Besides its traditional uses, there are studies on the antioxidant, antinociceptive, antimicrobial, antifungal, antilipidemic, anti-inflammatory, antidiabetic, and anticancer activities of the plant; it is also known to have positive effects on the cardiovascular system and is used as a wound healer. Over time, an extensive amount of studies have been performed on the plant, and more studies are quite likely on the way in respect of a computational study performed on its effectiveness against COVID-19.

Keywords: Anacardiaceae, Antioxidant, Anticancer, Composition, Dye, Ethnobotany, Foodstuff, *Rhus coriaria* L., Sumac, Spice.

### **INTRODUCTION**

*Rhus coriaria* L., is a small deciduous shrub or a small tree of the family Anacardiaceae. Young branches of the plant are brownish tomentose, leaves are pinnately compound with 9-15, broadly lanceolate to elliptic, serrate to deeply serrate leaflets, sparsely pilose above and beneath. Flowers are in spikes or dense panicles having five greenish-white petals. Fruit is a reddish or purple-colored drupe having brown seeds [1 - 3]. The general appearance of the plant is given in Fig. (1).

The plant naturally grows in the temperate and tropical regions, mainly in the countries having a coast on the Mediterranean Sea. It grows in South Europe, North Africa, Iran and Afghanistan [4, 5], and Anatolia is considered to be the gene center.

<sup>\*</sup> **Corresponding author Ceyda Sibel KILIC:** Department of Pharmeceutical Botany, Faculty of Pharmacy, Ankara University, Ankara, Turkey; Tel: +903122033107; Fax: +903122131081; E-mail: erdurak@pharmacy.ankara.edu.tr



Fig. (1). General appearance of *R. coriaria* (Photo by G. Yılmaz).

This plant and the spice obtained from the plant are both known by the name Sumac, and this word is considered to come from the word "summaq" [6] or "sumaga", which means red/dark red in Arabic [7]. Dark red colored fruits of the plant Fig. (2) are collected, dried and powdered to obtain a crimson-colored sour spice that is highly appreciated in the Middle Eastern cuisine [8]. *R. coriaria* is used as a spice, sprinkled over kebabs and salads [9] and especially on onions in Turkey, and gives these dishes a sour taste [10]; it is also eaten as an appetizer [11].

However, it is known with the name "sommaccheti" in Sicily (originating from its local name "Sommacco") and is considered to be a noxious weed since fruits are toxic when consumed fresh, though used for culinary purposes after drying. The plant is largely used in tanneries due to its tannin-rich bark and leaves [12], and therefore, known by the name "tanner's sumac" [13].



Fig. (2). R. coriaria fruits (Photo by G. Yılmaz).

In addition to its culinary usage, different colored dyes are obtained from different parts of the plant in Turkey; for *e.g.*, a black dye is obtained from the leaves and

Sumac

twigs, and a yellow colored dye is obtained from the bark and used to dye wool or cotton [14]. Moreover, the dye obtained from the plant is known to be effective against decaying of wood [15].

In addition to these aforementioned uses, this is actually a medicinal plant having various biological activities, and thus, it has been used in different countries for different purposes throughout the world.

### **TRADITIONAL USES**

The plant grows naturally in many countries, and is therefore used for different purposes to treat and/or to prevent some ailments. Some of these traditional uses are listed below as country-based.

### **Traditional Uses in Turkey**

Since this plant grows naturally in Turkey, it is used extensively and for various purposes in the country. For example, the leaves of the plant are used against diseases of the mouth and throat in Turkey [16]. Mature fruits of the plant are grounded, kept in water for a period of time and then used as a gargle in the treatment of oral wounds [17, 18]; sour extracts prepared from the berries are used for this purpose as well [19] and *R. coriaria* inflorescences are used against throat inflammation in the form of a paste [20]. Berries are known to be diuretic and they are also used against bowel complaints, as an antiseptic, and for reducing fever [11]. The plant is reported to be used against tooth abscess in Turkey [21]. *R. coriaria* fruits are considered to be effective against diabetes and are used to give flavor to dishes in Muğla, Balıkesir [22] and Gaziantep provinces of Turkey [23]. It is also reported to be used for gastric bleeding traditionally [24]. Fresh leaves are boiled with water, filtered and the filtrate is used in stomach pain and also used for the treatment of wounds in animals. In addition, leaves are known to be antiseptic, antimicrobial, hemostatic and febrifuge and are used against diarrhea especially in children [17, 25, 26]. Fruits are either eaten or seeds are used as infusion internally, and leaves are used as a decoction and also as maceration internally for this purpose [27]. Moreover, some alternative treatments involving the application of R. coriaria juice are implemented in atopic dermatitis, a chronic inflammatory dermatological disease that is characterized by dryness and itching of the skin which can not be healed completely [28]. The plant is also reported to be used in eczema [29]. Decoction and infusion of the leaves and the decoction of the fruits are used as pain killer [30]. The plant was also reported to be effective against diabetes; flower and leaf decoctions of the plant are used against diabetes as 1 tea glass per day [31], and similarly, fruits and

### **SUBJECT INDEX**

### A

Acetylcholinesterase 139 Acid(s) 4, 5, 6, 13, 28, 31, 65, 70, 71, 72, 73, 84, 86, 87, 92, 93, 94, 99, 116, 123, 133, 134, 136, 137, 138, 148, 151, acetic 13, 87, 99 amino 87, 138 arachidonic (AA) 13, 94 ascorbic 65, 84, 137, 138 aspartic 87, 138 caffeic 5. 6. 70. 71. 137 cinnamic 116, 137 citric 87 ellagic 5, 6, 136 fatty 28, 31, 133 fecal bile 99 ferulic 5, 6, 70, 71 formic 87 gallic 5, 136, 137, 148, 151 geranic 86 ginger sulphonic 99 glutamic 138 hydrochloric 4 hydroxybenzoic 5, 6 hydroxycinamic 5 Hydroxycinnamic 6 hydroxylcinnamic 5 lactic 87, 123 linoleic 72, 133, 134, 151 linolenic 72, 151 malic 134 malonic 87 nonanoic 135 oleic 133, 134, 151 oxalic 87 palmitic 72, 133, 134 stearic 28, 133 succinic 87 tetracosanoic 133 vanillic 137 Actions 13, 66, 67, 69

antinociceptive 13 antiplatelet 66 cytoprotective 67 effective anti-inflammatory 69 Adenylyl cyclase (AC) 96, 149 Alkaline phosphatase 99 Alzheimer's disease 47, 118, 119, 139, 142 AMPK signaling pathway 13 Anaphylactic reactions 66 Anesthetic activity 7 Angiogenesis 47, 121, 139, 140 Anti-AChE activity 139 Anti-allergic 68 activity 68 effect 68 Anti-angiogenesis activity 139 Antibacterial 79, 121, 122, 123, 145, 146, 149 activity 122, 146, 149 agent 121 effect 123, 145, 146 therapy 122 Anticancer 5, 18, 14, 60, 69, 121, 128, 140, 141 activity 14, 69, 128, 140, 141 effects 5, 18, 121, 141 therapy 60 Antidepressant activity 68 Antidiabetic 1, 12, 13, 17, 79, 115, 128, 142 activity 12 effect 115, 142 Antiemetic Activity 68 Antiepatotoxic activity 100 Antifertility activity 65 Anti-flatulence properties 29 Antifungal 9, 79, 145 activity 9, 145 properties 9, 79 Antigenotoxic effect 143 Antihypertensive effect 148 Antiinflammatory factor 121 Antileishmanial activity 151 Antilipidemic activity 143

#### 164 Science of Spices & Culinary Herbs, Vol. 5

Antimicrobial 4, 60, 64, 98, 100, 122, 145, 146, 147 action 60 activities 64, 98, 100, 145, 146 agent 4 effect of Cinnamon 122 fabrics 147 properties 147 Antimutagenic activity 18 Anti-neuroinflammatory effects 118 Antinociceptive activity 147 Antinociceptive 13, 147 effect 147 property 13 Anti-obesity effect 47 Antioxidant 1, 2, 5, 7, 15, 18, 37, 45, 47, 48, 65, 96, 97, 120, 121, 124, 128, 131, 132, 142, 148, 150, 151 effective 121 defense system constituents (ADSCs) 142 effects 48, 120, 121, 124, 148, 150, 151 enzymes 97 pathways 96 properties 97, 148 Anti-proliferative activities 141 Anti-rheumatoid arthritis 48 Antispasmodic effect 100 Antitumor activities 98, 99 Antiulcer effects 94 Antiviral activity 10, 45, 151 Apoptosis 69, 98, 121, 143 Arthritis, rheumatoid 37, 42, 43, 78, 119 Aspergillus flavus 145 Asthma 27, 37, 38, 39, 48, 63, 79 Atheroprotective 131, 132 activities 132 effects 131 Atherosclerosis 143, 144 Ayurveda therapeutics 89 Ayurvedic 4, 28, 79, 89, 91, 92 lexicons 79 pharmacodynamics 89 pharmacopoeia of India 91, 92

#### Atta-ur-Rahman et al.

### B

Bacillus 65, 122, 146 cereus 122 subtilis 65, 146 Bacteriostatic activity 145 Black cumin seeds 27, 28, 30, 38 effects of 27, 38 volatile oil of 28, 30 Black seeds 28, 29 Blood 39, 115, 118 eosinophils 39 sugar 115, 118 urea 39 Bone marrow failure 66 Breast cancer 140 Bronchodilation 38

### С

Cancer 14, 47, 48, 78, 79, 97, 99, 115, 118, 121, 132, 139, 140, 141 cervical 141 cervix 141 colon 99 lung 14, 97 pancreatic 99 prostate 140 related fatigue 97 Candida albicans 64. 145 Carbohydrates, hydrolysis 13 Cardioprotective effect 39, 148 Cardiovascular 66, 100, 128, 148 activity 148 effects 66, 100 system 128 Cartilage destruction 43 Chemoprevention 99 of cancer 99 of skin cancer 99 Chemotherapeutic agents 47 Chemotherapy 97, 150 agent 150 induced nausea 97

#### Subject Index

Cholesterolemic activity 100 Cholinergic transmission 139 Chondroprotective effects 43 Chronic obstructive pulmonary disease (COPD) 39 Cinnamomum 115, 116 burmannii 115 pauciflorum 115 tamala 115 verum 115, 116 zevlanicum 115 verum 115 Cinnamon 119, 123 consumption 123 polyphenol extract 119 Clove 1, 5, 7, 9, 10, 11, 13, 14, 18 alcoholic extract of 10, 14 oil 1, 5, 7, 9, 10, 11, 13, 14, 18 Covid-19 44, 45, 128, 151 outbreak 151 pandemic 151 Cytokine activity 119 Cytomegalovirus 151 Cytotoxicity activities 98

### D

Damages 96, 119, 148 neurodegenerative 119 oxidative DNA 148 oxygen-free radical 96 **DAS-ELISA** technique 11 Deaths 140, 141, 144 cancer-related 140 Degenerative joint disease 43 Dexamethasone 44, 96 Diabetes 12, 17, 27, 29, 37, 39, 42, 46, 115, 118, 119, 130, 131, 132, 141, 142, 143 mellitus 42, 115, 119 streptozotocin-induced 12, 17 Diabetic 39, 142 nephropathy 39 serum biomarkers (DSB) 142 Diacylglycerol acyltransferase 119

#### Science of Spices & Culinary Herbs, Vol. 5 165

Diarrhea 78, 130, 131, 132 Diffusion technique 9 Digestive 27, 89, 90 diseases 27 system 89, 90 Disc-diffusion method 64, 65 Diseases 18, 28, 29, 74, 78, 88, 115, 118, 130, 132, 141, 144, 149, 151, 152 cardiac 144 cardiovascular 115, 118, 144 gastrointestinal 152 joint-related 151 mouth 132 periodontal 149 Disorders 4, 27, 29, 37, 48, 60, 74, 78, 79, 89, 90, 94, 101, 102, 114, 115, 118, 144 abdominal 78 auto-immune 29 bleeding 102 cardiovascular 144 gastrointestinal system 115, 118 male sexual 4 metabolic 27, 29, 37, 48 neurological 115, 118 reproductive 48 respiratory 4 rheumatic 79 Downregulate serum alanine transaminase 99 DPPH assay 65 Dyslipidemia 39, 150 Dyspepsia 40 functional 40

### Е

Edema 44 Effective adjunct therapy 39 *Enterococcus faecium* 64 Enzymes 12, 45, 65, 96, 139, 141, 142, 144, 147, 148 gluconeogenic 12 glycolytic 96 pancreatic lipase 142 xenobiotic 65

#### 166 Science of Spices & Culinary Herbs, Vol. 5

Epididymis 65 Eugenol metabolism 15 Eugenol's herbicidal activity 9 European food safety authority (EFSA) 123 Eye diseases 78

### F

Febrile neutropenia (FN) 40 Function, pulmonary 38

### G

Ginger emulsion 103 Glioblastoma 69 Glucan synthesis 98 Glycogen synthesis 119 Glycosyl transferase genes 149 Greenhouse technique 11

### Η

Hashimoto's thyroiditis 40 Healing 48, 132, 139, 149, 150 process 150 wound 48, 139, 149, 150 Health 61 care, primary 61 ecosystem 61 Heart diseases 78 Hematemesis 132 Hepatic 17, 150 enzyme profile 17 steatosis 150 Hepatitis 11, 16, 44 C virus (HCV) 11, 16, 44 virus 44 Hepatoprotective 12, 17, 45, 46, 48, 99, 132, 150 activity 12, 45, 99, 150 agent 45 effect 12, 46, 150 Herbal remedy 142 Herbicidal 1, 9, 16

### Activity 9 Histamine 68, 69 induced paw oedema method 69 release inhibition test 68 Homoeopathy 78 Hypercholesterolemia 100 Hyperglycemia 46, 96, 141 Hyperlipidemia 40, 46, 47, 96, 143, 144

### I

Immune 38, 43, 44, 47 response 44 system 38, 43, 47 Infection pathogenicity 44 Inflammation 95, 99, 119, 120, 121 formalin-induced chronic 99 Inflammatory 38, 119, 131, 151 cytokine 38, 151 diseases 119, 131 Injury 13, 41, 47, 143 acute hepatic 13 oxidative 143 traumatic brain 47 Insecticidal Activity 10 Insulin 12, 41, 96, 119, 120, 150 efficiency 119 resistance 41, 96, 119, 120, 150 sensitivity 12, 96 Islamic traditional medicine (ITM) 29

### J

Jaundice 30, 63, 78, 131

### K

Kidney 42, 67 function test 67 stones 42

#### Atta-ur-Rahman et al.

Subject Index

### L

Lactobacillus casei 64 Leukemia 39, 69 myeloid 39 Liver 41, 99 cancer 99 steatosis 41 Liver disease 27, 48, 150, 63, 99 alcoholic fatty 99 non-alcoholic fatty 27, 48, 150 Low-density lipoprotein (LDL) 15, 39, 40, 41, 119, 120, 144 Lung inflammation 38

### Μ

Mechanisms 8, 15, 16, 27, 38, 45, 46, 96, 120, 121.147 anti-inflammatory 27 genetic 121 inflammatory 120 Medicine 4, 28, 37, 48, 61, 78, 79, 103, 131, 132, 144, 152 herbal 28 plant-based 61 traditional Iranian 131, 144 Metabolites 48, 94, 122, 128, 133, 139 secondary 48, 122, 128, 133, 139 Metal chelating 7 Metalloproteases 14 Metallothionein 99 Methicillin-resistant Staphyloccoccus aureus (MRSA) 146, 147 Microsomal mixed-function oxidase 15 Microsporum gypseum 9, 16 Monocytogenes 122 MTT assay 69 Mucosal damage 66 Multifunctional proinflammatory 120 Myeloperoxidase 94

#### Science of Spices & Culinary Herbs, Vol. 5 167

### Ν

NADH dehydrogenase 98 Natural 4, 148 anthelmintic 4 antioxidants 148 Nausea 4, 63, 79, 101, 123, 131 Nematicidal Activity 11 Nematode population progress 12 Nephroprotective Activity 67 Nephrotoxicity 43, 46 Nervous system 89, 90 Neurodegenerative diseases 47, 118 Neurofibrillary degeneration 119 Neuroleptic Activity 67 Neuromuscular effect 100 Neuroprotective 47, 48 activities 47.48 effects 47 Neurotransmitters 96, 139 NF-ĸB 13, 17, 94, 121 activation 121 pathway 13, 17 signaling pathways 94 Nigella sativa 27, 28, 39, 43, 45, 46, 48 Non-alcoholic fatty liver disease (NAFLD) 27.41.46.48.150 Nutritional flavoring agents 29

### 0

Oil(s) 5, 7, 8, 9, 10, 11, 12, 14, 27, 28, 29, 30, 38, 43, 44, 45, 46, 70, 80, 86, 94, 96, 98, 99, 102, 103, 116, 117, 118, 121, 122, 133, 134, 135, 145, 146 cinnamon bark 116, 117, 118 essential (EO) 5, 7, 8, 9, 11, 86, 98, 99, 102, 116, 122, 134, 135, 145, 146 eugenol 14 ginger 80, 94, 96, 103 java turmeric 12 olive 30 poppy 121 sativa 29, 38, 43, 44, 46 168 Science of Spices & Culinary Herbs, Vol. 5

sinensis 10 zanthorrhiza 11 Osteoarthritis 41, 43, 48, 90, 95, 100, 151 knee 95 Treatment 151 Oxidative 8, 38, 44, 47, 149 processes 47 stress 8, 38, 44, 149

### P

Pancreatic lipase 144 Parenchyma, cortical 83 Parkinson's disease 47, 119 Pathways 37, 66, 119, 121 anti-inflammatory 37 biochemical 119 lipoxygenase 66 Phagocytic activity 44 Platelet 13, 17, 100 activating factor (PAF) 13 aggregation 17, 100 Process 102, 139, 147, 149 anti-inflammatory 147 autoimmune 102 Proinflammatory cytokine production 121 Properties 7, 10, 13, 30, 37, 47, 79, 88, 89, 95, 96, 102, 120, 141 anti-aggregatory 13 anti-diabetes 79 anti-diabetic 47, 95 antigenic 102 anti-inflammatory 13, 120 herbicidal 10 oncostatic 141 scavenging 7 Proteins 14, 45, 83, 84, 123, 138, 147 growth-enhancing 14 nucleocapsid 45 Proteolysis 140 Proteolytic 94, 149 activities 149 enzymes 94 Proteus 64, 65

mirabilis 64 vulgaris 65

### R

Radioprotective effect 66 Radiotherapy 141 Reactive oxygen species (ROS) 97, 147, 148, 151 Renal 14, 42, 46 failure 14 protective activity 46 stones 42 Replicas enzyme system 45 Respiratory diseases 29

### S

Salmonella 64, 145 enteritidis 145 paratyphi 64 SARS-CoV viruses 45 Shigella flexneri 64 Signaling pathways 120, 149 Skin 18, 99, 132 burns 132 cancer 99 carcinogenesis 18 Skin diseases 63, 150 inflammatory 150 Staphyloccocus 64, 65, 145, 149 aureus 145 mutans 64, 149 pyogenes 64, 65 Succinate dehydrogenase 98 Superoxide dismutase 8, 10, 16, 67, 99 Syndrome 27, 40, 42, 48 metabolic 27, 40, 48 premenstrual 42

### Т

Ten-eleven translocation (TET) 38 Therapeutic activities 5

Atta-ur-Rahman et al.

### Subject Index

Throat, sore 4 Tissue 3, 67, 99, 119, 120, 142 adipose 120 cholesterol 99 edematous 119 infected 120 small intestine 142 vegetal 3 Tolerable daily intake (TDI) 123 Tumor 120, 121 necrosis 120 tissues 121

### U

Ubiquitin proteasome system 140 Ulcerative colitis (UC) 42

### V

Vascular endothelium growth factor (VEGF) 38, 139 Virus 11, 16, 44, 45, 151 herpes simplex 11, 16 Vomiting 4, 63, 78, 90, 96, 97, 101

### W

World health organization (WHO) 14, 61, 79 Worldwide cancer-related morbidity 140 Wound healing activity 45

### Х

Xanthine oxidase 144, 147



### ATTA-UR-RAHMAN, FRS

Prof. Atta-ur-Rahman, Ph.D. in Organic Chemistry from Cambridge University (1968) has 1,232 international publications (45 international patents and 341 books). He received the following awards: Fellow Royal Society (FRS) London (2006), UNESCO Science Prize (1999), Honorary Life Fellow Kings College, Cambridge University (2007), Academician (Foreign Member) Chinese Academy of Sciences (2015), Highest Civil Award for Foreigners of China

(Friendship Award, 2014), High Civil Award Austria ("Grosse Goldene Ehrenzeischen am Bande") (2007), Foreign Fellow Chinese Chemical Society (2013), Sc.D. Cambridge University (UK) (1987), TWAS (Italy) Prize (2009). He was the President of Network of Academies of Sciences of Islamic Countries (NASIC), Vice President TWAS (Italy), Foreign Fellow Korean Academy of Science & Technology, President Pakistan Academy of Sciences (2003-2006) and (2011 – 2014). He was the Federal Minister for Science and Technology of Pakistan (2000 – 2002), Federal Minister of Education (2002) and Chairman Higher Education Commission/Federal Minister (2002-2008), Coordinator General of COMSTECH (OIC Ministerial Committee) (1996-2012), and the Editor-in-Chief of Current Medicinal Chemistry.



### M. IQBAL CHOUDHARY

Dr. M. Iqbal Choudhary is a Distinguished National Professor of Organic/Bioorganic Chemistry and Director at the International Center for Chemical and Biological Sciences (H. E. J. Research Institute of Chemistry and Dr. Panjwani Center for Molecular Medicine and Drug Research), and Coordinator General of COMSTECH (OIC Ministerial Committee). He is among the most prominent scientists of Pakistan, recognized for his original contributions in the fields of

natural products and bioorganic chemistry. He has written and edited 27 books, most of which have been published in USA and Europe. He is also the author of over 1000 research papers and chapters in top international science journals of the West as well as 27 US patents (H-index: 73 & Citations: 31,000). He is the Volume Editor of many international book series and journals. He has served as a visiting faculty in many prestigious universities of the world including Cornell University (New York), Purdue University (Indiana), Pennsylvania State University (Pennsylvania), Scripps Institution of Oceanography (San Diego, California), The University of Rhode Island (Rhode Island), and other top Universities.



### SAMMER YOUSUF

Dr. Sammer Yousuf, Professor at the H. E. J. Research Institute of Chemistry, International Center for Chemical and Biological Sciences, University of Karachi, is the author of over 200 research papers in top international journals, and five chapters of books, with total citations exceeding 2300 (H-Index 26). She is the pioneer of crystal engineering in Pakistan, and established the first crystal engineering laboratory at the ICCBS. Based on her contributions in the field of

structural and medicinal chemistry, she received prestigious TWAS Regional Prize for Young Scientist in 2011, elected as the TWAS Young affiliate in 2013 and a member of the prestigious Pakistan Academy of Sciences in 2017.