Advances in Organic Synthesis

Editor: Atta-ur-Rahman, FRS

Bentham Books

Advances in Organic Synthesis

(*Volume 16*)

Edited by

Atta-ur-Rahman, FRS

Kings College, University of Cambridge, Cambridge, UK

Advances in Organic Synthesis

Volume # 16

Editor: Prof. Atta-ur-Rahman, FRS

ISSN (Online): 2212-408X

ISSN (Print): 1574-0870

ISBN (Online): 978-981-5039-26-9

ISBN (Print): 978-981-5039-27-6

ISBN (Paperback): 978-981-5039-28-3

© 2022, Bentham Books imprint.

Published by Bentham Science Publishers Pte. Ltd. Singapore. All Rights Reserved.

BENTHAM SCIENCE PUBLISHERS LTD.

End User License Agreement (for non-institutional, personal use)

This is an agreement between you and Bentham Science Publishers Ltd. Please read this License Agreement carefully before using the ebook/echapter/ejournal (**"Work"**). Your use of the Work constitutes your agreement to the terms and conditions set forth in this License Agreement. If you do not agree to these terms and conditions then you should not use the Work.

Bentham Science Publishers agrees to grant you a non-exclusive, non-transferable limited license to use the Work subject to and in accordance with the following terms and conditions. This License Agreement is for non-library, personal use only. For a library / institutional / multi user license in respect of the Work, please contact: permission@benthamscience.net.

Usage Rules:

- 1. All rights reserved: The Work is the subject of copyright and Bentham Science Publishers either owns the Work (and the copyright in it) or is licensed to distribute the Work. You shall not copy, reproduce, modify, remove, delete, augment, add to, publish, transmit, sell, resell, create derivative works from, or in any way exploit the Work or make the Work available for others to do any of the same, in any form or by any means, in whole or in part, in each case without the prior written permission of Bentham Science Publishers, unless stated otherwise in this License Agreement.
- 2. You may download a copy of the Work on one occasion to one personal computer (including tablet, laptop, desktop, or other such devices). You may make one back-up copy of the Work to avoid losing it.
- 3. The unauthorised use or distribution of copyrighted or other proprietary content is illegal and could subject you to liability for substantial money damages. You will be liable for any damage resulting from your misuse of the Work or any violation of this License Agreement, including any infringement by you of copyrights or proprietary rights.

Disclaimer:

Bentham Science Publishers does not guarantee that the information in the Work is error-free, or warrant that it will meet your requirements or that access to the Work will be uninterrupted or error-free. The Work is provided "as is" without warranty of any kind, either express or implied or statutory, including, without limitation, implied warranties of merchantability and fitness for a particular purpose. The entire risk as to the results and performance of the Work is assumed by you. No responsibility is assumed by Bentham Science Publishers, its staff, editors and/or authors for any injury and/or damage to persons or property as a matter of products liability, negligence or otherwise, or from any use or operation of any methods, products instruction, advertisements or ideas contained in the Work.

Limitation of Liability:

In no event will Bentham Science Publishers, its staff, editors and/or authors, be liable for any damages, including, without limitation, special, incidental and/or consequential damages and/or damages for lost data and/or profits arising out of (whether directly or indirectly) the use or inability to use the Work. The entire liability of Bentham Science Publishers shall be limited to the amount actually paid by you for the Work.

General:

^{1.} Any dispute or claim arising out of or in connection with this License Agreement or the Work (including non-contractual disputes or claims) will be governed by and construed in accordance with the laws of Singapore. Each party agrees that the courts of the state of Singapore shall have exclusive jurisdiction to settle any dispute or claim arising out of or in connection with this License Agreement or the Work (including non-contractual disputes or claims).

^{2.} Your rights under this License Agreement will automatically terminate without notice and without the

need for a court order if at any point you breach any terms of this License Agreement. In no event will any delay or failure by Bentham Science Publishers in enforcing your compliance with this License Agreement constitute a waiver of any of its rights.

3. You acknowledge that you have read this License Agreement, and agree to be bound by its terms and conditions. To the extent that any other terms and conditions presented on any website of Bentham Science Publishers conflict with, or are inconsistent with, the terms and conditions set out in this License Agreement, you acknowledge that the terms and conditions set out in this License Agreement shall prevail.

Bentham Science Publishers Pte. Ltd. 80 Robinson Road #02-00 Singapore 068898 Singapore Email: subscriptions@benthamscience.net



CONTENTS

PREFACE	i
LIST OF CONTRIBUTORS	ii
CHAPTER 1 RECENT ADVANCES IN COPPER-CATALYZED HETEROCYCLIC	
SYNTHESES	1
Jitender Bhalla	
INTRODUCTION	2
CLASSIFICATION	3
Organic Compounds	3
Heterocyclic Compounds	3
GENERAL SYNTHESIS OF HETEROCYCLIC COMPOUNDS	5
CHEMISTRY & APPLICATIONS OF COPPER	6
RECENT TRENDS IN COPPER-CATALYZED HETEROCYCLIC SYNTHESES	7
Four Membered Heterocyclic Syntheses	7
Five-Membered Heterocyclic Syntheses	14
Six Membered and Higher Heterocyclic Synthesis	28
Condensed/Fused Heterocyclic Syntheses	32
CONCLUSION	
CONSENT FOR PUBLICATION	55
CONFLICT OF INTEREST	55
ACKNOWLEDGEMENTS	55
REFERENCES	55
CHAPTER 2 APPLICATION OF MODERN GREEN CHEMISTRY METHODS IN THE	
SYNTHESIS OF QUINOLINES, QUINAZOLINES AND QUINAZOLINONES	63
Mario Komar and Maja Molnar	
INTRODUCTION	63
QUINOLINES	65
Microwave-assisted Synthesis	65
Ultrasound-assisted Synthesis	
Mechanochemical and Solvent-free Synthesis	
Synthesis in Deep Eutectic Solvents (DESs)	
Synthesis in Ionic Liquids (ILs)	81
QUINAZOLINE	84
QUINAZOLINONE	
Microwave-Assisted Synthesis	
Ultrasound-assisted Synthesis	
Mechanochemical and Solvent-free Synthesis	
Synthesis in Ionic Liquids (ILs)	10.
Synthesis in Deep Eutectic Solvents (DESs)	
CONCLUSIONS AND PERSPECTIVES	
CONSENT FOR PUBLICATION	
CONFLICT OF INTEREST	
ACKNOWLEDGEMENTS	
REFERENCES	108
CHAPTER 3 ELECTROLUMINESCENCE POLYMERS-A REVIEW ON SYNTHESIS BY	7
ORGANIC COMPOUNDS	116
Batool Saleh Haddad and Widad Saleh Hanoosh	
INTRODUCTION	110

Devi	ice Structure	121
The	Physics Involving Oleds	125
	Organic Semiconductors	
	SSH Model of an Electronic Structure	
Mec	hanisms Used for Light Emission	
	hods for Synthesising the Polymeric LEDs Using Organic Compounds	
	Thermo Conversion (Wessling–Zimmerman Route)	
Chlo	orine Precursor Route (CPR)	
	Gilch Polycondensation	
	Non-ionic Route	
	Knoevenagel Polycondensation	
	Heck-Coupling Polymerisation	
	Wittig-Horner Condensation	
	Chemical Vapour Deposition (CVD)	
	Ring-Opening Metathesis Polymerisation (ROMP)	
	Miscellaneous	
Coni	jugation Confinement	
conj	Conjugated-Non-Conjugated Block Copolymers (CNCP)s	
	Conjugated Polymers with Isolated Chromophores	
	Main Chain Polymers with a Defined Segmentation	
	Conjugated Main-chain Polymers with a Twisted Conformation	
	Conjugated Main Chain Polymers with the Non-conjugated Interruption	
Solu	ible Conjugated Polymers Formed by Copolymerisation	
5014	Block and Graft Copolymers	
	Hyperbranched Conjugated Polymers	
High	h-Efficiency Polymeric LEDs	
	-Colour and Colour Tuning PLED Displays	
	radation Phenomena in the PLEDs	
	elopment of Polymeric Luminescent Materials	
Dev	Polyfluorene-Based Luminescent Polymers	
	Polyfluorene Homopolymers	
	Polyfluorene Alternating Copolymers	
	Poly (p-phenylene Vinylene) and Derivatives	
	Poly (p-phenylene Vinylene) from Soluble Precursors	
CONSEN'	T FOR PUBLICATION	
	CT OF INTEREST	
	VLEDGEMENTS	
REFEREN		
		155
	MULTICOMPONENT APPROACH FOR THE SYNTHESIS OF XANTHENES	165
Ankita Cha		
INTROD	UCTION	165
-	thesis of 1-Oxo-hexahydroxanthenes by Condensation of Cyclohexane-1,3-diones with cylaldehydes:	171
	thesis of 13-Aryl-5H-dibenzo[b,i]xanthene-5,7,12,14(13H)-tetraones by Condensation	
of 2-	-Hydroxy-1,4-naphthoquinone and Aldehydes	172
Synt	thesis of 14H-Dibenzo[a,j]xanthenes by Condensation of 2-naphthol and Aldehydes	174
	thesis of Spiro[dibenzo[b,i]xanthene-13,3'-indoline]-pentaones and	
spire	p[dibenzo[b,i]xanthene-13,20-indene]-10,5,7,12,14-hexaones by Conden-sation of 2-	
Hyd	roxy-1,4-naphthoquinone and Isatin/Ninhydrin:	178

Synthesis of spiro[indoline-3,9'-xanthene]triones and Spiro[acenaph-thene-1, 9'-xanthene- -1',2,8'(2'H,5'H)-triones by Condensation of 1,3-Cyclo- hexanediones and
Isatin/Acenaphthene:
Synthesis of Tetrahydrobenzo[a]xanthene-11-ones by condensation of 2-Naphthol with Cyclohexane-1,3-dione derivatives and Aldehydes
Synthesis of Benzo[c]xanthenes By Condensation of 1-Naphthol, Aldehydes and Dimedone Synthesis of 14-Aryl-14H-dibenzo[a,i]xanthene-8,13-diones by Conden-sation of 2-
Hydroxy-1,4-naphthoquinone, Aldehydes and Substituted 2-naphthols
Synthesis 12-aryl-benzo[b]xanthene-1,6,11-triones by Condensation of 2-Hydroxy-1- 4-naphthoquinone, Aldehydes and Cyclohexadione-1,3-diones:
Synthesis of [1, 3]Dioxolo[4,5-b]xanthenes by Condensation of Methylene-dioxyphenol and Aldehydes with 2-hydroxy-1,4-naphthoquinone and Dimedone
Synthesis of Spiro[dibenzo[a,i]-xanthene-14,30-indoline]-20,8,13-triones by Condensation
of 2-Naphthol, Isatins and 2-hydroxy-1,4-naphthoquinone
Synthesis of (1H-Indol-3-yl)-Xanthen-4-(9H)-ones & 12-(Indol-3-yl) -12-
-benzo[b]xanthene-6,11-diones by Coupling of 2-hydroxybenzaldehyde and indole with
5,5-dimethylcyclohexane-1,3-dione/2-hydroxy-1,4-naphtho quinone
Synthesis of Hexahydroxanthene-9-N-arylamines by Reaction of Cyclohexanone with
Morpholine and Variously Substituted Salicylaldehyde Imines
Synthesis of Naphthoxanthenes by Condensation of 2-hydroxy-1,4-naphthoquinone and
Salicylaldehyde with Thiophenols
Synthesis of Xanthene Derivatives by Condensation of o-trimethylsilyphenyl Triflate with
Dimethylformamide and Dimedone
CONCLUSION
CONSENT FOR PUBLICATION
CONFLICT OF INTEREST
ACKNOWLEDGEMENTS
REFERENCES
CHAPTER 5 FROM ATOMS TO MACROMOLECULES: 100 YEARS OF POLYMER
RESEARCH
Andrés E. Ciolino, Augusto G.O. de Freitas, Angel J. Satti and Mario D. Ninago
INTRODUCTION
POLYMERS AND MACROMOLECULES: HISTORICAL BACKGROUND
STAUDINGER'S HYPOTESIS
The Best Way to Predict the Future is to Invent it
The Concept of Polymer
Polymers Have to be Macromolecules
CAROTHERS: POLYESTERS AND POLYCONDENSATION
WORLD WAR II: TEFLON, SYNTHETIC RUBBERS, AND THE SEARCHING OF
POLYOLEFINS
ZIEGLER'S CATALYSTS AND NATTA'S TACTICITY OF POLYOLEFINS
SZWARC AND LIVING POLYMERS
PAUL FLORY: PRINCIPLES OF POLYMER SCIENCE
KAMINSKY AND METALLOCENES
THE SEARCHING OF "CONTROLLED" RADICAL POLYMERIZATIONS: NMP,
ATRP, RAFT, AND MADIX
Nitroxide-Mediated Polymerization (NMP)
Atom Transfer Radical Polymerization (ATRP)
The Reversible Addition Fragmentation Transfer (RAFT) Mechanism
The RAFT Agent: Structure and Properties

GRUBB'S ACHIEVEMENTS: ROMP AND METHATHESIS POLYMERIZATION	250
CONDUCTING AND SEMICONDUCTING POLYMERS	
A FEW WORDS ON THE SYNTHESIS OF BIOMACROMOLECULES	
THE NEW ERA OF POLYMER SCIENCE	
WHAT WILL LIFE BE LIKE FOR POLYMER RESEARCH SCIENTISTS AFTER THE	
COVID-19 PANDEMIC?	26
CONCLUDING REMARKS	
CONSENT FOR PUBLICATION	26
CONFLICT OF INTEREST	26
ACKNOWLEDGEMENTS	
REFERENCES	
HAPTER 6 AN OVERVIEW OF OXIDIZING AND REDUCING AGENTS IN TOTAL	
NTHESIS	27
Chebolu Naga Sesha Sai Pavan Kumar, Shaik Sadikha and Anil Kumar Nallajarla	~-
INTRODUCTION	
Oxidation	
Some of the Oxidizing Agents and their Applications	
Tetrapropylammonium Perruthenate (TPAP)	
Reduction	
Some of the Reducing Agents and their Applications	
Heterogeneous Silver (Ag) Nanoparticles as Catalysts	
CONSENT FOR PUBLICATION	
CONFLICT OF INTEREST	
ACKNOWLEDGEMENTS	
REFERENCES	29
HAPTER 7 AMINO ACID-DERIVED IONIC LIQUIDS: NOVEL BIODEGRADABLE	
TALYTIC SYSTEMS FOR GREEN SYNTHESIS OF HETEROCYCLES	300
Kobra Nikoofar and Fatemeh Molaei Yielzoleh	
INTRODUCTION	30
AAILS AS CATALYSTS AND/OR SOLVENTS IN THE SYNTHESIS OF	
HETEROCYCLES	
AAILs as Catalysts and/or Solvents in the Synthesis of Heterocycles in the Absence of othe	
Solvents	
AAILs as Catalysts in the Synthesis of Heterocycles in Aqueous Media	
AAILs as Catalysts in the Synthesis of Heterocycles in Organic Solvents	
BIONANOCOMPOSITES INCLUDED AAILS AS CATALYSTS IN THE SYNTHESIS OF	
HETEROCYCLES	33
CONCLUSION	34
CONSENT FOR PUBLICATION	34
CONFLICT OF INTEREST	34
ACKNOWLEDGEMENTS	34
REFERENCES	34
BJECT INDEX	. 57

PREFACE

The 16th volume of *Advances in Organic Synthesis* presents recent exciting developments in synthetic organic chemistry. The chapters are written by eminent researchers in the field. The topics include advances in copper-catalyzed heterocyclic syntheses, modern green chemistry methods, review on electroluminescence polymers, synthesis of xanthene, evolution of polymer chemistry, and lastly, an overview on oxidizing and reducing agents in total synthesis.

This volume should prove to be a valuable resource for organic chemists, pharmaceutical scientists and postgraduate students seeking updated and critically important information on recent important developments in synthetic organic chemistry. I hope that the readers will find these reviews valuable and thought-provoking, and that they trigger further research in the quest for new developments in the field.

I am thankful to the efficient team of Bentham Science Publishers for the timely efforts, especially the editorial personnel Mr. Mahmood Alam (Editorial Director), Mr. Obaid Sadiq (Incharge eBooks Department), and Ms. Asma Ahmed (Manager Publications).

Prof. Atta-ur-Rahman, FRS Kings College University of Cambridge Cambridge UK

List of Contributors

Andrés E. Ciolino	Departamento de Ingeniería Química (DIQ)–Planta Piloto de Ingeniería Química (PLAPIQUI)., Universidad Nacional del Sur – Consejo Nacional de Investigaciones Científicas y Técnicas de la República Argentina (UNS – CONICET), Bahía Blanca, Argentina
Angel J. Satti	Departamento de Química – Instituto de Química del Sur (INQUISUR), Universidad Nacional del Sur– Consejo Nacional de Investigaciones Científicas y Técnicas de la República Argentina (UNS – CONICET), Bahía Blanca, Argentina
Anil Kumar Nallajarla	Division of Chemistry, Department of Sciences and Humanities, Vignan's Foundation for Science, Technology & Research (VFSTR) University, Vadlamudi, Guntur 522 213, Andhra Pradesh, India
Ankita Chaudhary	Department of Chemistry, Maitreyi College, University of Delhi, Chanakyapuri, New Delhi-110021, India
Augusto G.O. de Freitas	Universidade Federal do Pampa – UNIPAMPA, Itaqui, Brazil
Batool Saleh Haddad	Department of Chemistry, College of Science, University of Basrah, Basrah, Iraq
Chebolu Naga Sesha Sai Pavan Kumar	Division of Chemistry, Department of Sciences and Humanities, Vignan's Foundation for Science, Technology & Research (VFSTR) University, Vadlamudi, Guntur522 213, Andhra Pradesh, India
Fatemeh Molaei Yielzoleh	Department of Chemistry, Faculty of Physics and Chemistry, Alzahra University, P.O box 1993893973, Vanak, Tehran, Iran
Jitender Bhalla	DAV College, Sec. 10, India
Kobra Nikoofar	Department of Chemistry, Faculty of Physics and Chemistry, Alzahra University, P.O box 1993893973, Vanak, Tehran, Iran
Maja Molnar	Josip Juraj Strossmayer University of Osije, Faculty of Food Technology Osijek, Franje Kuhača 18, HR-31000 Osijek, Croatia
Mario D. Ninago	Universidad Nacional de Cuyo (UNCuyo). Facultad de Ciencias Aplicadas a la Industria (FCAI)., Consejo Nacional de Investigaciones Científicas y Técnicas de la República Argentina (CONICET)., San Rafael, Argentina
Mario Komar	Josip Juraj Strossmayer University of Osije, Faculty of Food Technology Osijek, Franje Kuhača 18, HR-31000 Osijek, Croatia
Shaik Sadikha	Division of Chemistry, Department of Sciences and Humanities, Vignan's Foundation for Science, Technology & Research (VFSTR) University, Vadlamudi, Guntur522 213, Andhra Pradesh, India
Widad Saleh Hanoosh	Department of Chemistry, College of Science, University of Basrah, Basrah, Iraq

Recent Advances in Copper-catalyzed Heterocyclic Syntheses

Jitender Bhalla^{1,*}

¹ DAV College, Sec. 10, Chandigarh, India

Abstract: Heterocycles have gained significant attention from the research community due to their prevalence in numerous natural products and their applications as pharmaceuticals, agrochemicals, and new materials. The application of transition metal catalysts in the synthesis of heterocyclic compounds is an indispensable tool in the field of organic synthesis and has acquired notable recognition in scientific society all over the world. The popularity of copper-based catalysts is attributed to their costeffectiveness, easy accessibility, and environmentally benign nature. In addition to this, the ability of copper catalysts to coordinate with heteroatoms and to activate unsaturated systems has resulted in the growing interest of synthetic and medicinal chemists in this field. Copper-based catalysts have shown their application in various cross-coupling reactions, C-H functionalization, radical alkylations, conjugate additions, and trifluoromethylation. Furthermore, they have also exhibited tremendous scope in heterocyclic syntheses, which include many important reactions, such as azide-alkyne click reaction (a type of 1,3-dipolar cycloaddition), nitrone-olefin cycloaddition (Kinugasa reaction), multi-component reactions, and other similar strategies which result in the construction of 4-8 membered heterocyclic adducts of biological and industrial relevance. The copper-catalyzed heterocyclic syntheses have many advantages, such as easily accessible substrates, good atom economy, high functional group tolerance, excellent yields, and remarkable selectivities. In addition to this, the targetted heterocycles exhibited diverse biological activities viz. antibacterial, antifungal, anticancer, antitubercular, anti-HIV, anti-inflammatory, analgesics, and antiviral activities. The main aim of this chapter is to summarize the advances made in copper-catalyzed synthesis of heterocyclic compounds in the last ten years.

Keywords: Asymmetric, Azide-alkyne cycloaddition, Click reaction, Coppercatalyzed, Cyclization, Cycloaddition, Diastereoselective, Enantioselective, Heterocycles, Heterocyclic syntheses, Kinugasa reaction, Multicomponent.

Atta-ur-Rahman, *FRS* (Ed.) All rights reserved-© 2022 Bentham Science Publishers **CHAPTER 1**

^{*} **Corresponding author Jitender Bhalla:** DAV College, Sec. 10, Chandigarh, India; Tel: +919466287329; E-mails: bhalla.jitender1@gmail.com and jitender@davchd.ac.in

INTRODUCTION

Heterocyclic compounds represent an important and broad division of organic chemistry. These compounds are widely distributed in nature. A large number of naturally occurring compounds, such as amino acids, vitamins, nucleic acids, antibiotics, and related compounds, possess heterocyclic core, which can attribute to their unique structural characteristics [1]. Heterocyclic compounds have played an essential role in the metabolic activity of all living cells. Furthermore, heterocycles have also found numerous applications in various industries, *viz.* pharmaceutical, agrochemical, *etc* [2, 3]. The use of heterocycles as modifiers and additives in reprography, cosmetics, plastics, and information storage materials has significantly enhanced the scope of this field. In addition to medicinal applications, heterocyclic molecules have exhibited other useful applications, such as fungicides, herbicides, anticorrosive agents, photostabilizers, dyestuff, copolymers, photographic developers, sensitizers, whiteners, and flavouring agents [4]. The heterocyclic compounds have attracted considerable interest from the scientific community due to their valuable and versatile applications (Fig. 1).

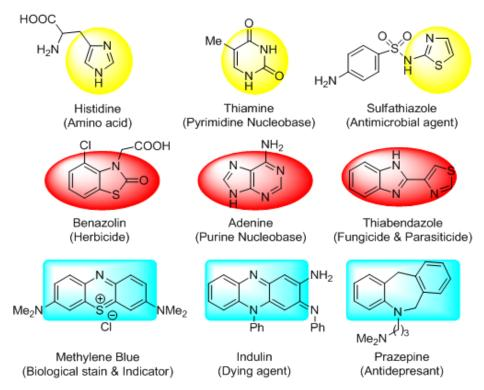


Fig. (1). Biologically important heterocyclic compounds.

Apart from natural resources, synthetic chemistry has also provided access to a wide range of heterocyclic compounds. It has been found that most of the new synthetic drugs contain heterocyclic core in their structure. Synthetic heterocyclic compounds are widely known for their therapeutic activity, such as antibacterial, antifungal, anti-HIV, antitubercular, antimalarial, anticancer, anti-inflammatory antidepressant, and insecticidal [4].

The present chapter is divided into different sections, *viz*. Classification, General synthesis of heterocycles and Chemistry & applications of copper. The last section, *i.e.*, Recent trends in copper-catalyzed heterocyclic syntheses, deals with the literature reports of the past ten years which have been selected for demonstrating the advancement made in this field.

CLASSIFICATION

Organic Compounds

Organic compounds are broadly classified into two categories, namely acyclic compounds and cyclic compounds (Fig. 2). Acyclic compounds refer to those compounds having long chains of the carbon skeleton. These are also known as open-chain compounds. These compounds are further categorized into straight-chain compounds and branched-chain compounds (Fig. 2). On the other hand, cyclic compounds are those compounds that possess ring structures. The cyclic compounds are further classified into homocyclic compounds and heterocyclic compounds (Fig. 2). Homocyclic compounds are those in which cyclic ring is made up of only one type of atom, *i.e.*, Carbon, whereas heterocyclic compounds are those in which one/more heteroatoms are present in the ring system in addition to carbon.

Heterocyclic Compounds

Generally, heterocyclic compounds are categorized as small-sized heterocycles (three and four-membered rings), medium-sized heterocycles (five and sixmembered rings), and large-sized heterocycles (Seven or higher membered rings). Small-sized heterocycles are highly strained molecules, therefore, they are highly reactive in nature. Furthermore, five- and six-membered heterocyclic rings are quite stable, hence, they are present in a majority of biologically and industrially relevant heterocycles. These heterocycles are present either as an isolated ring or fused heterocyclic system. The seven and higher membered heterocycles are not very much investigated since they are less readily formed. However, the application of these compounds in medicinal chemistry and material sciences continues to thrive more interest of the researchers in this field [5, 6].

Application of Modern Green Chemistry Methods in the Synthesis of Quinolines, Quinazolines and Quinazolinones

Mario Komar¹ and Maja Molnar^{1,*}

¹ Josip Juraj Strossmayer University of Osijek, Faculty of Food Technology Osijek, Franje Kuhača 18, HR-31000 Osijek, Croatia

Abstract: In the last few decades, there is a constant demand for novel bioactive compounds in all areas of pharmacy and medicine, thus increasing the demands for their design and synthesis. Quinolines, quinazolines and quinazolinones, highly bioactive heterocyclic compounds with a nitrogen core, have been employed in many important drugs nowadays. Their synthesis often includes an enormous amounts of different hazardous organic solvents, catalysts, as well as energy consumption. In the last two decades, there is a growing interest in the application of different green chemistry methods in different research areas, including synthesis. This chapter describes their application in the synthesis of the above mentioned compounds. Microwave-assisted, ultrasound-assisted, mechanochemical synthesis in the combination with solvent-free synthesis and synthesis in deep eutectic solvents (DESs) and ionic liquids (ILs) of quinolines, quinazolines and quinazolinones is described. All mentioned green chemistry methods are gaining promising environmental and economic benefits and are being a subject of many research these days.

Keywords: Deep eutectic solvents, Mechanochemical synthesis, Microwaveassisted synthesis, Quinazoline, Quinazolinone, Quinoline, Solvent-free synthesis, Ultrasound-assisted synthesis.

INTRODUCTION

Nowadays, the principles of Green Chemistry have been accepted and applied by many scientists, who are becoming aware of the risks and adverse effects caused by the use of common organic solvents, both on their health and the environment.

Atta-ur-Rahman, *FRS* (Ed.) All rights reserved-© 2022 Bentham Science Publishers

^{*} **Corresponding author Maja Molnar:** Josip Juraj Strossmayer University of Osijek, Faculty of Food Technology, Franje Kuhača 18, HR-31000 Osijek, Croatia; Tel: +385 31 224 342; E-mail: mmolnar@ptfos.hr

64 Advances in Organic Synthesis, Vol. 16

In order to reduce the utilization of such harmful chemicals, new green approaches were developed. Such green methods are widely used in many chemical and industrial processes, as well as in the preparation of various heterocycles.

The use of microwave irradiation as a heating source can significantly reduce reaction time from hours to minutes, as well as energy consumption required for chemical transformations. This phenomenon is attained by irradiation of polar molecules due to the absorption of microwaves converted into the heat [1]. Microwave-assisted synthesis has found a place in many chemical transformations such as condensation, rearrangement, redox reaction and protection of different functional groups. All the reactions in polar solvents induced by microwaves lead to better conversion of reactants, pure products and minimizing the use of organic solvents. Another efficient green method, used to accelerate organic reactions, is ultrasound-assisted synthesis. A large number of experiments can be carried out in excellent conversions, milder conditions and shorter reaction times. The ultrasonic waves with small amplitudes cause cavitation of the bubbles, which then enhance the efficiency of the overall process [2]. Mechanochemical synthesis usually involves solid-state reactions with the absorption of mechanical energy. Grinding, milling and shearing are three types of applied mechanochemical processes in many fields. The desired products can be prepared with no or minimal side reactions, leading to better yields and conversions. Mechanochemical synthesis is often combined with solvent-free synthesis. The benefits of solvent-free synthesis are the absence of hazardous solvents, the reduction of byproducts and less consumption of energy and solvents [3, 4]. To enhance the green character of the reactions, many researchers have been replacing conventional organic solvents with less adverse ones. Ionic liquids (ILs) and deep eutectic solvents (DESs) have been usually applied in this manner. ILs are composed of ions, usually an organic cation and polyatomic inorganic anion, and most of them exist as liquids at ambient temperature. Moreover, asymmetrical cation is preferable for their preparation due to unique properties. Negligible vapor pressure, non-volatility, low viscosity, thermal stability and high dissolving capacity are only some of their advantages, compared to the use of conventional organic solvents [5]. They are also referred to as a "designer solvents", since the combination of different ions produces desirable solvent properties. Therefore, there is a huge application of ILs in many research areas. For example, they are used in the synthesis often both as a solvent and catalyst [6, 7], biocatalyst [8], in modification of polymers [9], as electrothermal sensors [10], etc. On the other side, the greenness of ILs is questionable, since some ions used for their preparation are highly hazardous, such as imidazolium, piperidinium, pyridinium cations. Their toxicity was examined in some relevant papers on bacteria [11], human cells [12] and plant growth [13]. It has been observed that the introduction of an ester group into alkyl chains improves the ecotoxicity of ILs. However, due to their reusability,

Modern Green Chemistry

recyclability, non-detectable vapour pressure and improvements in the conversion of reactions over conventional solvents, ILs are very useful in green synthetic chemistry. The second type of solvents, DESs, was reported in 2003. Deep eutectic solvents have numerous advantages over conventional organic ones. They are usually comprised of a hydrogen bond donor (HBD) and hydrogen bond acceptor (HBA), which form a eutectic mixture through the formation of the net of hydrogen bonding. Their impressive physical and chemical properties arise from this network of hydrogen bonds, showing a low vapor pressure, biodegradability, non-toxicity and low cost. These are the reasons they have been increasingly used in organic synthesis, both as solvents and catalysts [14, 15]. This book chapter provides a concise overview on the practical aspects of modern green chemistry methods in the synthesis of quinoline, quinazoline and quinazolinone derivatives.

QUINOLINES

Quinoline, 1-azanaphtalene or benzo[b]pyridine, is a fused heterocyclic compound with weak basic properties (Fig. 1). It was discovered as a colorless liquid in 1834 by Friedlieb Rouge. Quinoline and its derivatives show considerable attention in medicinal and pharmaceutical chemistry as great pharmacophores [16].



Fig. (1). Structure of quinoline [8].

Microwave-assisted Synthesis

In their attempt to synthesize biologically active quinolone/imidazole hybrids, Desai *et al.* compared conventional and microwave-assisted synthesis. A Perkin condensation was performed, starting from 2-chloroquinoline-3-carbaldehyde, hippuric acid, acetic anhydride and anhydrous sodium acetate. This reaction was completed in 3 minutes, when microwaves were used. The obtained 4-((--chloroquinolin-3-yl)methylene)-2-phenyloxazol-5(4H)-one was then reacted with *N*-aminoarylcarboxamides, with 2-3 drops of pyridine in DMF to yield 1 (Scheme 1). The overall reaction time for the synthesis of the final products, when performed conventionally, was 10-13 h. When microwaves were applied, the same reaction was finished within minutes. The excess of pyridine was neutralized with concentrated hydrochloric acid, the crude product was filtered, washed with water and recrystallized from ethanol. Not only the time was the advantage of this method, but the final yield as well. Improvements in yield up to 78% are observed with microwave heating concerning conventional heating [17].

Electroluminescence Polymers-a Review on Synthesis by Organic Compounds

Batool Saleh Haddad^{1,*} and Widad Saleh Hanoosh¹

¹ Department of Chemistry, College of Science, University of Basrah, Basrah, Iraq

Abstract: In the past, no one believed that polymers could prove to be effective Light-Emitting Diodes (LEDs). Very few research groups understood that the polymer light displayed semiconducting and electrical properties. However, it has been observed that the polymer LEDs can be used in many larger display arrays as they show mechanical flexibility and can be processed easily. The different polymers can be synthesised using reactive organic compounds, called monomers, which consist of a minimum of two functional groups. In this review, the researchers described a synthesis route for many organic monomers which can be converted to form LEDs. They have detailed the development of the polymers right from their inception. Furthermore, this review described the major mechanism related to light emission and all relevant problems associated with colour tuning. After investigating the polymer LEDs, the researchers noted that various light colours could be emitted efficiently, with uniformity and brightness. The colour of this emitted light was dependent on the band gap of π - π transition, which seem to be the function of the structure of the polymer. Hence, any modification could affect the band gap and the colour that was emitted. For developing efficient PLEDs, many factors were considered, like stable radiative transitions for the singlet excitons, balance of electrons and holes and light extraction. It was seen that the fabrication of phosphorescence emitters using the triplet-triplet energy transfer approach was an effective strategy for obtaining a high-efficiency luminescence. This review also highlighted the main routes for the fabrication and processing of the devices.

Keywords: Colour tuning, Conjugated polymers, LED device, Organic LED, Polymeric LEDs.

INTRODUCTION

Luminescence is described as the emission of visible, ultraviolet or infrared light photons by an electronically-excited species. The term 'luminescence' is derived from Latin (lumen means light) by Eilhardt Wiedemann in 1888, who was a science historian and physicist.

^{*} **Corresponding author Batool Saleh Haddad:** Department of Chemistry, College of Science, University of Basrah, Basrah, Iraq; Tel: +00964 782 699 0908; E-mail: batoolsalih16@yahoo.com

He defined 'luminescent' as a light phenomenon that is not based on the increase in temperature, unlike incandescence. Rather, luminescence is a cold light phenomenon, while incandescence is a hot light phenomenon. There are different types of luminescent compounds as described below:

1- Organic compounds - Include aromatic hydrocarbons (like anthracene, naphthalene, pyrene, perylene, *etc.*), rhodamines, diphenyl polyenes, fluorescein, oxazines, coumarins, polyenes, amino acids (such as tyrosine, tryptophan and phenylalanine).

2- Inorganic compounds - Include lanthanide ions (*e.g.* Eu^{+3} Tb⁺³), Uranyl ions (UO²⁺), lanthanide ion-doped glass (*e.g.*, with Mn, Cu, Nd, Sn, Ce, Ag), and crystals (ZnS, CdS,).

3- Organometallic compounds – Include ruthenium complexes (*e.g.* Ru (bi Py)₃), complexes containing chelating agents (*e.g.* 8- hydroxyquinoline) and complexes containing lanthanide ions.

The operations of Organic LEDs (OLED) and inorganic LEDs are very easy and simple. The electrons and the holes are injected in the "active" region, where they recombine, thereby causing a photon emission. The electrons are injected into the conduction band of a suitable organic material, while holes are injected in the valence bond. These carriers are diffused and they meet and recombine for forming excitons. Thereafter, these excitons decay to their ground state, which further results in photon emission. A similar process is used in fluorescence, however, in this case, it is induced by electricity and known as electroluminescence.

ElectroLuminescence (EL) is an electricity-driven radiative emission procedure. This phenomenon is noted in many traditional semiconductors. It was first observed by Destriau in 1936 when they used inorganic compounds (ZnS phosphors) [1]. In 1947, it was noted that transparent anodes can be developed after depositing an Indium Tin Oxide (ITO) layer on the glass surface. This discovery could be used for acquiring light emitting planar surfaces [2]. Many of the aromatic organic molecules display photoluminescence, and hence, can be used as electroluminescent material. In 1963, Pope *et al.* [3] first noted EL when they used organic semiconductor material. Many of the earlier researchers stated that the combination of injected electrons from Electrode 1 and holes from Electrode 2 played a vital role during the light emission strategy. In 1983, EL was noted in poly (vinyl carbazole) [4], which encouraged other researchers to search for different electroluminescent materials existing in the other visual spectrum range. However, the researchers were unable to develop organic EL devices since these devices showed a lower efficiency and a poor lifetime.

118 Advances in Organic Synthesis, Vol. 16

In 1987, a group of researchers working in Kodak used 2-layered OLEDs to design a device that showed better EL efficiencies and lower operational voltages, when they investigated small molecular structures and materials [5]. They noted that a single anthracene crystal, which was ten micrometres thick, showed an emission when they used silver paste electrodes. A large voltage value (*i.e.*, 400 V) was needed for generating emission. Similar results were noted by Helfrich and Schneider [6] when they used liquid electrodes. Furthermore, in 1987, another research team at the Eastman Kodak Research Laboratories developed an EL diode that displayed good characteristics [7]. They selected organic semiconductors rather than inorganic semiconductors to develop their novel device, which resembled a traditional p-n diode. Thus, they could generate an intense EL, despite using a low voltage.

In 1982, Vincett *et al.* [8] observed a blue EL when they sublimed anthracene on oxidised aluminium and used it as an electrode, while the second electrode was formed after thermally evaporating the semi-transparent gold. They could decrease the voltage value significantly to 12 V. The OLEDs are not necessarily manufactured in the semiconductor factories, unlike LEDs. Also, they are not restricted to smaller sizes. The organic LEDs are developed using a cost-effective printing line, like that needed for semi-transparently printing a newspaper, which helps in achieving a higher resolution of the display, which consumes little power. OLEDs show a better performance, like a high contrast ratio, higher luminance efficiency, wide viewing angle, and rapid response time. Additionally, the Active-Matrix OLED (AMOLED) displays were seen to be self-illuminating and do not need a back-light source, which results in thin display devices. These displays are used in many mobile applications like tablets, laptops and cell phones.

One important and unique property displayed by OLEDs was their flexibility. Thus, these devices can endure some mechanical deformation like rolling, bending or folding, without any effect on their performance. The OLED devices are categorised into 2 types based on the organic layer which is used in the devices:

- 1- Small molecular devices (SMOLED)
- 2- Organic polymer devices (PLED or LEP)

The SMOLED devices can be fabricated using different vacuum evaporation methods, while the polymeric structures are either adhered to using ink-jet printing or spin casting techniques. The small-molecule technology was first developed and commercialised at the Eastman Kodak Co. (Rochester, NY). The PLEDs were developed in 1990 by the research team at Cambridge University and have undergone many recent advancements. A general SMOLED device

Multicomponent Approach for the Synthesis of Xanthenes

Ankita Chaudhary^{1,*}

¹ Department of Chemistry, Maitreyi College, University of Delhi, Chanakyapuri, New Delhi-110021, India

Abstract: Xanthenes are known to exhibit a diverse range of biological properties, such as antimicrobial, antitumor, antioxidant, antimalarial anti-inflammatory, *etc.* Owing to their significant applications in medicinal as well as industrial fields, the xanthene framework has appeared as a remarkable synthetic target. This chapter offers an overview of the plethora of multicomponent reactions employed for the synthesis of xanthene and its derivatives. Multicomponent reactions that comply with the "Green Chemistry" principles have emerged as a powerful strategy that combines structural diversity with eco-compatibility.

Keywords: Catalysis, Green Chemistry, Heterocycles, Heterogeneous Catalysts, Ionic Liquids, One-pot Synthesis, Multicomponent Reactions, Xanthene.

INTRODUCTION

Xanthenes (dibenzo[b,e]pyrans) (Fig. 1) are vital biologically dynamic molecules with diverse imperative pharmacological properties such as antiviral [1], antiinflammatory [2], antimycobacterial [3], antioxidant [4], antiproliferative [5], antileukemic [6], antifungal [7] and antiplasmodial [8], *etc.* Owing to their interesting spectroscopic properties, these heterocyclic moieties have also been utilized as dyes [9], sensitizers in photodynamic therapy [10] and laser technology [11], as well as pH-sensitive fluorescent materials [12].

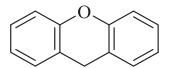


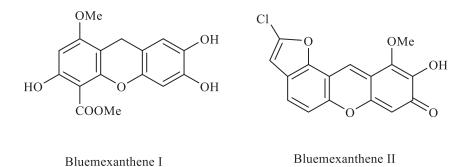
Fig. (1). Structure of 9H-Xanthene/ dibenzo[b,e]pyran

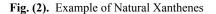
Atta-ur-Rahman, *FRS* (Ed.) All rights reserved-© 2022 Bentham Science Publishers

^{*} Corresponding author Ankita Chaudhary: Department of Chemistry, Maitreyi College, University of Delhi, Chanakyapuri, New Delhi-110021, India; E-mail: achaudhary@maitreyi.du.ac.in

166 Advances in Organic Synthesis, Vol. 16

Xanthene and its derivatives are generally synthesized or obtained as a microbial metabolite. They are seldom isolated from natural plants; for instance, Blumeaxanthene (I and II) [13, 14] is extracted from the stem of Blumea riparia (Bl.) DC. (Fig. **2**).





The unique properties of xanthene make its synthesis a perpetual field of research [15 - 18]. In recent years, there have been prodigious advancements in "Green Chemistry," which accentuates the design and development of environmentally benevolent protocols to access biologically elaborated molecular scaffolds. The use of multicomponent approach for the synthesis of heterocyclic compounds is a step forward towards sustainability. Multicomponent reactions have well-known advantages like simplicity, efficiency, selectivity, low-energy consumption, high atom economy, low-waste production [19 - 23]. To further influence and improve the environmental performance of organic synthesis, the combination of multicomponent reactions with other Green chemistry tools, like nonconventional solvents/energy media, application of heterogeneous catalysts, catalyst-free, and solvent-free approaches, are also extensively explored by the chemical community. In this perspective, the utility of multicomponent reactions for the green synthesis of xanthene has been highlighted in this chapter.

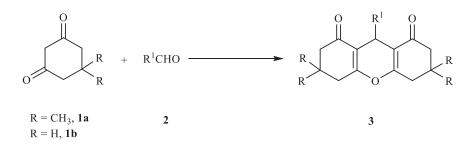
Synthesis of 1,8-Dioxo-octahydroxanthenes by Condensation of Cyclohexane-1,3-diones with Aldehydes

Various reaction conditions have been explored for the synthesis of 1,8-diox-octahydroxanthenes **3** *via* condensation of aldehydes **2** and 5,5-dimethyl cyclohexane-1,3-dione (dimedone) **1a**/cyclohexane-1,3-dione **1b** (Scheme **1**).

Ionic liquids with Brønsted acidic property, like 1,3-bis(4-sulfobenzyl)-1Himidazol-3-ium hydrogen sulphate [24], ethylammonium *N*-sulfonic acid chloride ([CH₃CH₂NH₂SO₃H]Cl) [25], 1,10-butylenebis(3-sulfo-3H-imidazol-1-ium)

Synthesis of Xanthenes

chloride (BBSIC) [26], triethyl ammonium dihydrogen phosphate ($[Et_3NH]H_3PO_4$) [27], 1,1'-disulfo-[2,2'-bipyridine]-1,1'-diium chloride ($[BiPy](SO_2H)_2Cl_2$) [28], *N*.*N*-diethyl-*N*-sulfoethanammonium chloride [29], 1.3-disulfonic acid imidazolium chloride ([Dsim]Cl)/3-methyl-1-sulfonic acid imidazolium hexafluorophosphate(V) ([Msim]PF₆)/ 3-methyl-1-sulfonic acid imidazolium tetrafluoroborate ([Msim]BF₄) [30], triethylammonium hydrogen sulfate ([Et₃NH]HSO₄) [31], 1-methylimidazolium triflouroacetate ([Hmim]TFA) [32], 1carboxymethyl-3-methylimidazolium tetrafluoroborate ([Cmmim]BF₄) [33], sulfonic poly(4-vinylpyridinium butane acid) hydrogen sulfate $(P(4VPBSA)HSO_4)$ 1,4-diazabicyclo[2.2.2]octane *N*-sulfonated [34], ([DABCO](SO₃H)₂(Cl)₂) [35], 1,3-disulfonic acid imidazolium hydrogen sulfate (DSIMHS) [36], 1,1,3,3-tetramethylguanidine (TMGT) [37], bis-2,3,4,6,7,8,9,1--octahydropyrimido[1,2-*a*]azepinium-ethyl disulfate ([DBU],EDS) [38]. [Bmim]BF₄/ 3-carboxymethyl-1-methylimidazolium bisulfate ([Cmim]HSO₄)/ 1methyl-2-pyrolidonium hydrogen sulfate ([NMP]HSO₄)/ [Bmim]HSO₄/ 1-(--sulfonic acid)butyl-3-methylimidazolium hydrogen sulfate ([(CH₂)₄SO₂Hmim]HSO₄)/1-butyl-3-methylimidazolium dihydrogenphosphate ($[Bmim]H_2PO_4$) [39], and 3-(*N*,*N*-dimethyldodecylammonium)propane sulfonic acid hydrogen sulfate ([DDPA]HSO₄) [40], [Hbim]BF₄ [41], were employed for the synthesis of 1.8-dioxo-octahydroxanthenes through one-pot condensation of various aldehydes with dimedone or cyclohexane-1,3-dione (Scheme 1, Table 1).



Scheme. (1). Synthesis of 1,8-dioxo-octahydroxanthenes by condensation of cyclohexane-1,3-diones with aldehydes.

Table 1. Synthesis of 1,8-dioxo-octahydroxanthenes by condensation of cyclohexane-1,3-diones with
aldehydes catalyzed by ionic liquids.

Reaction Conditions	Examples	% Yield	Time (min.)	Reference
BAILS, 95-100°C	13	85-95	30-45	[24]
[CH ₃ CH ₂ NH ₂ SO ₃ H]Cl,120°C	15	58-90	15-55	[25]
BBSIC,100°C	10	67-92	10	[26]
[Et ₃ NH]H ₂ PO ₄ , 100°C	10	84-95	5-30	[27]

From Atoms to Macromolecules: 100 Years of Polymer Research

Andrés E. Ciolino^{1,*}, Augusto G.O. de Freitas², Angel J. Satti³ and Mario D. Ninago⁴

¹ Departamento de Ingeniería Química (DIQ)–Planta Piloto de Ingeniería Química (PLAPIQUI). Universidad Nacional del Sur – Consejo Nacional de Investigaciones Científicas y Técnicas de la República Argentina (UNS – CONICET) Bahía Blanca, Argentina

² Universidade Federal do Pampa – UNIPAMPA, Itaqui, Brazil

³ Departamento de Química – Instituto de Química del Sur (INQUISUR). Universidad Nacional del Sur– Consejo Nacional de Investigaciones Científicas y Técnicas de la República Argentina (UNS – CONICET), Bahía Blanca, Argentina

⁴ Universidad Nacional de Cuyo (UNCuyo). Facultad de Ciencias Aplicadas a la Industria (FCAI). Consejo Nacional de Investigaciones Científicas y Técnicas de la República Argentina (CONICET). San Rafael, Argentina

Abstract: In March 1920, Professor Hermann Staudinger coined the term "macromolecules" to explain the physicochemical behavior of different synthetic and natural polymers. Far from the skepticism of the scientific community, other researchers, such as Wallace Carothers, were able to explain not only the synthesis but also the chemical nature of synthetic polymers by considering Staudinger's ideas. The Nobel Prize awarded to Staudinger in 1953 is one of the milestones of a new era in which polymers and polymer science would certainly change the world. In this review, the historical evolution of polymer chemistry and that of different synthetic methods to produce polymers with well-defined molecular architectures are discussed. Different synthetic methods are reviewed, from classical (ionic, condensation, and coordination) to recent ones (reversible activation/deactivation using nitroxides, transfer agents or metal complexes, conducting polymers, and meta thesis polymerization). This review is expected to be of interest not only to those involved in polymer science but also to others interested in the development of synthetic chemistry.

Keywords: Free radicals, Historical background, Initiators, Ionic, Macromolecules, Metallocenes, Metathesis, Polycondensations, Polymers, Polyolefins, Reversible deactivation/activation polymerizations.

* **Corresponding author Andrés E. Ciolino:** Departamento de Ingeniería Química (DIQ)–Planta Piloto de Ingeniería Química (PLAPIQUI). Universidad Nacional del Sur – Consejo Nacional de Investigaciones Científicas y Técnicas de la República Argentina (UNS – CONICET) Bahía Blanca, Argentina; E-mail: aciolino@plapiqui.edu.ar

Atta-ur-Rahman, *FRS* (Ed.) All rights reserved-© 2022 Bentham Science Publishers

INTRODUCTION

Although polymers and macromolecules are an essential part of our nature and have been commonly used since humans appeared in the world until 1930, understanding of their physicochemical nature and behavior has not yet been well established. At the beginning of the 20th century, chemists supported a common idea regarding the strange behavior and nature of polymeric substances: they must be colloidal aggregates formed by the interaction of intermolecular forces of mysterious origin. As soon as these forces strengthened, viscosity, long-range elasticity, and high strength properties appeared. This idea was so widespread among the chemical community that when Hermann Staudinger proposed the existence of giant molecules instead of colloidal aggregates, one of his colleagues, Prof. Heinrich Wieland, tried to convince him to drop his idea since "organic molecules with a molecular weight greater than 5000 do not exist...." Fortunately, Staudinger did not abandon his revolutionary hypothesis: not only did he succeed Wieland as Head of the Chemisches Laboratorium at the University of Freiburg, but he also was awarded the Nobel Prize in Chemistry 1953 for his seminal contribution to the nature of macromolecules.

Staudinger's hypothesis and his outstanding contribution were soon recognized by the scientific community in the following decades. Like Staudinger, Giulio Natta and Karl Ziegler (1963), Paul Flory (1974), Pierre-Gilles De Gennes (1991), Alan G. Mac Diarmid, Alan J. Heeger and Hideki Sirakawa (2000), John Bennett Fenn, Koichi Tanaka, and Kurt Wüthrich (2002), and Robert Grubbs, Richard Schrock and Yves Chauvin (2005) also won the Nobel Prize in Chemistry for their research and developments leading to an understanding of the behavior of macromolecules. And we can expect more Nobel laureates in the coming years since polymer science seems to be an endless source of new ideas and theories.

Throughout this chapter, readers will be able to dive into the history of polymer science, its achievements, and its heroes. The text will focus on some of the main advances developed during this first century, following their historical sequence and considering their milestones. Besides the facts inherent to chemistry, which will be considered but are not the focus of this review, the main purpose of the text is to provide information on the history of polymer science. The focus will be on the milestones reached during this first century, acknowledging the research and development of polymer chemists worldwide. In addition, we will be delighted to invite readers to picture a more prolific, brilliant, and fascinating era in this amazing field of science.

POLYMERS AND MACROMOLECULES: HISTORICAL BACKGROUND

In 1832, the Swedish chemist Jöns Jakob Berzelius introduced the term *isomer* (from the Greek *isos* meaning "equal" and *meros* meaning "part") to describe substances having identical composition but differing properties [1]. Later, in 1833, Berzelius presented the term *polymer* (from the Greek *polys* meaning "many" and *meros* meaning "part") as a special type of isomerism [1, 2]. He recognized that two compounds may have the same composition yet differ in molecular weight. In other words, the term *polymerism* was attributable to two substances having identical relative compositional formulas but different absolute compositional formulas; for example, a difference in the total number of atoms present in ethylene *versus* butane [2, 3]. It was a broader definition than the one that is used currently, although it was enough to meet the demands of that time. On the other hand, Berzelius used the term *metamerism* to define two substances having identical absolute compositional formulas but different chemical properties [2 - 4].

Berzelius did not consider high molecular weight substances in his definitions, but the terms were not a challenge until the mid-19th century. Therefore, Augustus Kekulé presented a solid foundation for polymerism. In 1878, Kekulé described the tetravalency of carbon and defined the bond aspects as "*carbon atoms bound by equal parts of the affinity of the other*"; he even proposed the existence of polyvalent atoms capable of producing "*sponge or net-like*" molecular mass. Kekulé also predicted which natural organic substances may consist of elongated chains, such as proteins, starch, and cellulose, and the respective properties that should be related to the molecular structure [3].

Over the next thirty years, several researchers produced important works, which also contributed to the field of polymer science at that time. However, since 1910, History has reserved a distinct space for a brilliant researcher who made one of the most notable contributions to polymer science. We refer to Hermann Staudinger, who started studying the polymerization of isoprene [5]. The most outstanding fact, which became one of the major milestones of polymer science, was presented by Staudinger in 1920 in his famous article "Über Polymerisation," which in English means "On Polymerization" [6, 7].

Staudinger began his research career at the International Technical School (ETH) in Zurich, Switzerland, and later at the Albert Ludwig University in Freiburg, Germany, where the theoretical and conceptual basis of contemporary polymer science was born. Near the end of World War II, more precisely on November 27, 1944, the institute was subjected to the stupid effects inherent to wars.

An Overview of Oxidizing and Reducing Agents in Total Synthesis

Chebolu Naga Sesha Sai Pavan Kumar^{1,*}, Shaik Sadikha¹ and Anil Kumar Nallajarla¹

¹ Division of Chemistry, Department of Sciences and Humanities, Vignan's Foundation for Science, Technology & Research (VFSTR) University, Vadlamudi, Guntur522 213, Andhra Pradesh, India

Abstract: Synthetic organic chemists have a wide range of reagents for the alteration of functional groups in organic compounds and the choice of usage is a continuous challenge especially in the total synthesis of complex molecules. Oxidizing and reducing agents play a vital role in the total synthesis of natural and synthetic molecules having biological importance. In this chapter, we emphasize the recent development of oxidizing and reducing agents in organic chemistry and their importance in the field of synthesis. Heterogeneous nanocatalysts also emerged as powerful catalysts employed in oxidation and reduction and are studied. Definitely, oxidation-reduction in organic synthesis is an odyssey and it has ample association with stereoselectivity, synthetic methods, catalysis, and green chemistry.

Keywords: Chemical transformations, Nanocatalysts, Natural products, Oxidation, Oxidizing agents, Recent advances, Reduction, Reducing agents, Synthetic organic chemistry, Total synthesis.

INTRODUCTION

Natural products have been incessantly contributing to various drugs used for the treatment of several human diseases [1, 2]. Nevertheless, incising for the optimal drugs has been always formidable and intriguing because of the complexity of structural modifications. In this aspect, effectual and flexible chemical synthesis approaches to the pertinent molecules can provide diverse opportunities. Total synthesis may be defined as the synthesis of target molecules from available starting materials which can be generally applied to natural products [3, 4]. Total synthesis is always challenging due to its complexity. In synthetic organic chemi-

Atta-ur-Rahman, *FRS* (Ed.) All rights reserved-© 2022 Bentham Science Publishers

^{*} Corresponding author Chebolu Naga Sesha Sai Pavan Kumar: Division of Chemistry, Department of Sciences and Humanities, Vignan's Foundation for Science, Technology & Research (VFSTR) University, Vadlamudi, Guntur 522 213, Andhra Pradesh, India; Tel: +91 8500004626; E-mail: pavaniict@gmail.com

272 Advances in Organic Synthesis, Vol. 16

stry, oxidation and reduction are the two important pathways for chemical transformations [5, 6].

These reactions are extremely useful in synthetic organic chemistry, pertaining total synthesis of natural products, materials, pharmaceutical molecules, *etc.* We can say sturdily that without oxidation or reduction reaction, there is no practical total synthesis.

Oxidation

Oxidation of alcohols affords ketones or aldehydes, and oxidation of aldehydes generally gives carboxylic acids, as shown in Fig. (1), where [O] indicates that the reaction is oxidation.

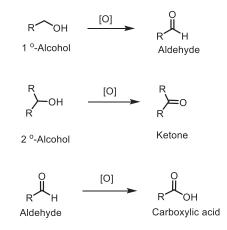


Fig. (1). General oxidation transformations.

In the first two reactions, there is a "loss of H" whereas, in the third reaction, there is a replacement of an H on C by O with a "gain in O".

The oxidation of primary alcohol to an aldehyde is a fundamentally important reaction arrayed in academic and industrial settings to access versatile chemical building blocks, synthetic intermediates, and final targets. Amongst the horde of reagents and conditions available to perform this functional group transformation, selectivity (*i.e.*, avoiding over-oxidation) and versatility (*i.e.*, tolerance of other functional groups) are the two important measurements.

One of the most common transformations in organic synthesis is the oxidation of the hydroxy group, and although certain procedures remain prevalent, there is a constant need to develop new systems. Historically, one-step alcohol oxidations to aldehydes have relied heavily on chromium reagents (*e.g.* pyridinium chlorochro-

Oxidizing and Reducing Agents

mate (PCC)), activated sulfur etiquettes (*e.g.* Swern and Corey–Kim), and manganese compounds (*e.g.* MnO₂) [7 - 10]. More recently developed methods include hypervalent iodine compounds (*e.g.* Dess–Martin periodinane (DMP) followed by 2-iodoxybenzoic acid (IBX) and nitrosyl radicals (*e.g.* (2,2,6,6-tetramethyl-piperidin-1-yl)oxyl (TEMPO). Additionally, molecular oxygen-based methods using transition metals [11] have also been developed. On balance, however, the mainstay protocols that lead to the one-step alcohol oxidation scenery are Swern [12], IBX/DMP [13, 14], TEMPO [15, 16], and Ley–Griffith oxidations [17, 18]. Recently, Sharpless epoxidation and dihydroxylation are found ubiquitous in many total syntheses [19, 20]. More recently, the supported gold/silver nanoparticles as catalysts have become significant in chemical transformations for both oxidation and reduction [21, 22].

Swern oxidation is mild and efficient but there are problems with loathsome side products and difficulties with the large-scale operation. Similarly, chromium oxidants can cause problems during the work-up of the products and disposal of the toxic residues. Therefore, alternatives to these well-tried methods are warranted but they must demonstrate clear advantages over these systems, be consistent and easy to use, and especially applicable in the organic synthesis.

Some of the Oxidizing Agents and their Applications

Tetrapropylammonium Perruthenate (TPAP)

TPAP is an easily soluble, air-stable, nonvolatile oxidant used for the oxidation of alcohols. The oxidant also known as Ley–Griffith reagent utilizes the catalyst n-Pr₄N[RuO₄] in combination with an excess (1.5 equiv.) of the co-oxidant *N*-methylmorpholine *N*-oxide (NMO), both available commercially. Like many named reactions, alterations to the Ley–Griffith reaction have been reported (*e.g.*, Tetraphenylborate salt of *N*-methyl morpholine-*N*-oxide [NMO·TPB] and tetraphenylborate salt of diazabicyclo[2.2.2]octane *N*-oxide [DABCOO·TPB]), and have numerous applications using TPAP as a catalyst.

TPAP has advantages, like good functional group tolerance and no epimerization of α -chiral centers or double bond isomerization. However, the main drawback of TPAP is that it can cleave 1,2-diols like other metal oxidants.

Thapsigargins are complex guaianolides with strong Ca^{2+} -modulating properties. In 2004, Steven Ley *et al.* reported [23]the elegant synthesis of thapsigargins. In their synthetic approach, they successfully transformed tetraol1 to the desired lactone 2 by TPAP oxidation in a single-step sequence (Scheme 1).

CHAPTER 7

Amino Acid-derived Ionic Liquids: Novel Biodegradable Catalytic Systems for Green Synthesis of Heterocycles

Kobra Nikoofar^{1,*} and Fatemeh Molaei Yielzoleh¹

¹ Department of Chemistry, Faculty of Physics and Chemistry, Alzahra University; P.O box 1993893973, Vanak, Tehran, Iran

Abstract: The Amino Acid-derived Ionic Liquids (AAILs), as green biodegradable catalysts, gained special attention in recent years due to their alignment with green chemistry's important rules. They could be prepared *via* easy techniques. Ohno and coworkers synthesized amino acid-derived ILs for the first time. AAILs could play multiple roles as solvents and/or excellent promoters with high catalytic activity and also as chiral additives. The special advantages of AAILs usage are *i*) elevation of the product yields, *ii*) excellent chemo and/or stereo-selectivity, *iii*) short reaction times, *iv*) simple work-up procedures, *v*) diminishing or prevention of by-products formation, *vi*) mild reaction conditions, and *vii*) recoverability and reusability within several cycles without noticeable activity loss. The synthesis of pharmaceutically-active heterocycles is interesting in organic chemistry and medicinal fields. The multi-activity characteristics of AAILs make them interesting candidates for promoting different classes of MCRs to prepare heterocyclic compounds.

In the book chapter, the applications of various AAILs (alone or as a part of core-shell structures) will be discussed for the synthesis of heterocycles with a glance at nano and green chemistry. The content of the chapter has been divided into two main parts, which are a) the applications of AAILs as catalysts and/or solvents in the synthesis of heterocycles, and b) employing the bionanocomposites that included AAILs as catalysts in the synthesis of heterocycles. According to the reports, they played a key role in obtaining different libraries of heterocycles, which could potentially be active drugs.

Keywords: Amino Acids (AAs), Amino Acid-Derived Ionic Liquids (AAILs), Catalyst, Chiral Ionic Liquids (CILs), Ionic Liquids (ILs).

Atta-ur-Rahman, *FRS* (Ed.) All rights reserved-© 2022 Bentham Science Publishers

^{*} Corresponding author K. Nikoofar: Department of Chemistry, Faculty of Physics and Chemistry, Alzahra University; P.O box 1993893973, Vanak, Tehran, Iran; E-mail: k.nikoofar@alzahra.ac.ir; kobranikoofar@yahoo.com

INTRODUCTION

Ionic liquids (ILs) are organic/inorganic salts in a liquid state with a melting point below 100 °C (212 °F). Moreover, ILs or molten salts are defined as liquid compounds that show ionic-covalent crystalline structures. They illustrate many special properties, for example, environmental benignity, good thermal and chemical stabilities, low vapor pressure, low toxicity, high ion density and ionic conductivity, non-flammability, variable viscosity, high solubility, wide liquid range, combustibility, reusability, etc [1, 2]. ILs have wide applications, including in industries, modern biology, chemistry, organic synthesis, green solvents, solid catalysts, lubricants, biomass conversion, electrolytes in batteries, fuel cells, separation science, and many other specialized areas [3 - 7]. Nowadays, they have also been utilized as chemicals, which possess antifungal, antibacterial, antimicrobial, and herbicidal activities and probably cytotoxic effects on invertebrate and vertebrate animals and other organisms [8 - 11]. It is suggested that the toxicity of ILs relies on different structural parameters, including cation and anion type, the cation alkyl side chain length, functionalized cation side moieties, the nature of cation and anion moiety, etc. Thus, the biological properties of synthesized ILs can be adjusted by selecting convenient anion and cation structures [12, 13]. More often, various ILs have been prepared that contain cationic parts, such as imidazolium [14], phosphonium [15], and cyclic or noncyclic quaternary ammonium, because of their simplicity and suitability for chemical substitution [16]. ILs have an essential role as dual green solvents and/or catalysts, which are applicable immensely in synthetic organic chemistry [17, 18]. The low vapor pressure of ILs makes them an appropriate choice in green chemistry.

Amino acids (AAs) are the building blocks of proteins. They involve dual carboxylic acid and amino functional groups on the carbon adjacent to the C=O (α carbon) that help them possess both weakly acidic and basic properties. They indeed exist as a salt of ammonium cation and carboxylate anion, with different side chains. In 1806, asparagine (Asn) was the first discovered amino acid [19]. Because of bearing numerous functional groups (carboxylic acid residues, amino acid groups, and diverse side groups), they play critical roles in different domains of science and technology, such as surfactants, corrosion inhibition of metals, gas storage, metabolite and physiological applications, structuring nanoparticles, and efficient ligands in organometallic chemistry [20 - 25].

AAs are also directly applied to prepare some species, called chiral ionic liquids (CILs), which exhibit diverse properties, such as toxicity toward NIH/3T3 cells

[26], asymmetric transfer hydrogenation (ATH) of acetophenone [27], enhanced protease enantioselectivity [28], chiral molecular recognition [29], and electrophoresis [30].

Task-specific ionic liquids (TSILs) are some classes of ILs that can be designed and developed based on the user's need for the desired physical, chemical, and biological properties. A vast range of TSILs has been interpreted in different fields of science, technology, and pharmacy [31]. They also possess a highlighted role as catalysts and/or solvents in organic synthesis [32].

In fact, the accessibility of AAs as both cations and anions causes the natural AAs to act as a platform as favorable candidates for "task-specific" functional ILs [33]. Ohno and co-workers, in 2005, synthesized some TSILs from the direct combination of 20 natural amino acids and imidazolium cations [34]. It is noteworthy that different kinds of CILs have previously been obtained from amino acid-based precursors [35], but it is the first report on the synthesis of amino acid-based ILs (AAILs) consisting of an organic counter ion. The obtained AAILs by Ohno generally demonstrated thermal stability up to 200 °C and low to moderate ionic conductivity related to the utilized amino acid. The conductivity is in a linear correlation with glass transition temperature (Tg) measurements. The Kou group has also prepared some classes of AAILs consisting of the amino acids or amino acids esters, as the acidic cationic part ([AA]X and [AAE]X). These chiral, non-toxic, and even natural materials are called "fully green" ILs [36].

Besides all the expectant properties of ILs, AAILs possess special properties, such as low cost, high hydrogen-bonding ability, good thermal stability, reduced toxicity, multi-functionality, chirality, biodegradability, and high biocompatibility [37]. Actually, AAILs are a class of CILs derived from various chiral amino acids, which are renewable raw materials. AAILs demonstrated a vast range of applications in various fields, such as surfactants [38], chiral organocatalysts [39], environmental applications for heavy metal removal [40], anticorrosive and lubricating additives [41], pharmacology and drugs [42], chiral extractions and chromatographical separations [43], and CO₂ absorptions [44].

The biodegradability of the various classes of ILs has gained special attention in more green synthetic chemistry [45, 46]. Many reports also introduce AAILs as biodegradable materials [47]. Although the biodegradation analysis data of ILs and AAILs are rare [48], and the toxicity of these compounds from some special environmental aspects is also a subject of discussion [49], they are generally known as bridgeable catalysts in comparison to many other catalytic species in the field of chemistry.

SUBJECT INDEX

A

Acid(s) 2, 17, 24, 39, 65, 67, 79, 80, 84, 85, 88, 99, 100, 102, 104, 105, 107, 134, 148, 150, 167, 168, 169, 170, 171, 172, 173, 176, 177, 178, 182, 183, 184, 185, 186, 187, 188, 189, 191, 223, 227, 248, 272, 277, 280, 284, 287, 290, 307, 309, 311, 315, 317, 324, 335 acetic 39, 84, 85, 169, 188, 284 Anthranilic 102, 104 ascorbic 248 aspartic 317, 335 base catalysis 134 benzoic 67, 100 boric 176 boron sulphonic 184 Bronsted 169, 170, 173, 176, 184, 185, 186 carboxylic 227, 272, 277, 287, 307, 309 cellulose sulfuric (CSA) 171, 172, 173, 176, 177, 178 cholic 280 cinnamic 24 citric 80, 183 fluoroboric 176 gluconic 171 glucose sulfonic 183 glutamic 315, 317 hippuric 65 hydrochloric 100, 223 iminodiacetic 317 isopropanole-acetic 84 lactic 88 levulinic 324 Lewis 79, 99, 170, 177, 185, 187 lignosulfonic 183 malonic 80 mediated protonolysis 24 mercaptosulfonic 168 methanesulfonic 184 nitrous 17 nucleic 2 pdodecylbenzenesulfonic 169

phenylboronic 150 phosphomolybdic 182 phosphoric 169 phosphosulphonic 176 perchloric 176, 311 polyamic 168 polytungstozincate 169, 173 ptoluenesulfonic 290 silica gel/sulfonic 169 silicotungstic 176, 191 styrene sulfonic 148 sulfonic 167 sulfuric 169, 171, 173, 175, 176, 178, 182 sulphamic 176 sulphuric 173, 188, 189 tartaric 105, 107 Active-matrix OLED (AMOLED) 118 Activity 2, 3, 17, 80, 88, 263, 298, 307, 309, 329, 337, 346 anti-proliferative 17 herbicidal 307 metabolic 2 therapeutic 3 Agrochemicals 1 Alkyne substrates 9, 12 Aluminium, oxidised 118 Amines 26, 67, 85, 86, 93, 94, 95, 96, 97, 226, 227, 334, 336, 338, 345 cyclic aliphatic 338 cyclic divalent propargyl 26 Amino acid 306, 324, 345 derived ionic liquids (AAILs) 306, 345 protic ionic liquids (AAPILs) 324 Anion exchange reaction 325 Anionic co-polymerisation of cyclohexadiene 134 Antimicrobial toxicity 327 Aromatic 117, 133, 150, 313 carbonyl compounds 313 dihalides 133 hydrocarbons 117, 150 Asymmetric 124, 338

Atta-ur-Rahman, *FRS* (Ed.) All rights reserved-© 2022 Bentham Science Publishers

aldol reaction 338 FIPEL device 124 ATH reaction 312 Atom transfer radical addition (ATRA) 246 Atom transfer radical polymerization (ATRP) 241, 246, 247, 249, 250 Azide-alkyne cycloaddition 1, 16, 20, 22, 25, 27

B

Ball-milling process 23 Block and graft copolymers 139 Blood clotting 6 Blue-emitting 137, 141, 151 devices 141 polymers 137, 141, 151 Brevisamide synthesis 279

С

Cascade process 14 Catalysis 165, 227, 271, 329, 346 heterocyclic reactions 346 synergistic dual activation 329 Catalyst(s) 83, 99, 184, 239, 322 biodegradable 322 free reactions 83.99 metallocene 239 polymeric 184 Catalytic 5, 81, 82, 94, 96, 104, 284, 285, 331, 332, 338, 344 activity 81, 82, 94, 96, 104, 284, 285, 331, 332, 338, 344 processes 5 Catalyzed 7, 16, 26, 68, 93, 100, 101, 103, 170, 171, 173, 185, 192 reactions 16, 101, 192 synthesis 7, 26, 68, 93, 100, 103, 170, 171, 173.185 Catalyzing biological reactions 6 Cell growth 6 Charge injection properties 136 Chemical 64, 134, 271, 273, 296

Atta-ur-Rahman, FRS

transformations 64, 271, 273, 296 vapour deposition (CVD) 134 Chemical reactions 6, 133, 139, 150, 154, 216, 217, 231 transition-metal-catalysed 150 Chiral 306, 307, 308, 309, 311, 312, 327, 336, 337 ionic liquids (CILs) 306, 307, 308, 309. 311, 312, 327, 336, 337 organocatalysts 308 Chromophore crystallisation 136 Cisisomers 139 Click reaction(s) 1, 6, 18, 20, 24, 26, 27, 28, 41.54.328 conditions 24 heat-assisted 328 Closed bottle biodegradation test 327 Colour tuning 116, 121, 142, 143, 146 Column chromatography 67, 73, 77, 89, 105, 106 Commercial PLED devices 121 Condensation reaction 170, 178, 183, 188 Conjugated 135, 137, 138 main-chain polymers 138 non-conjugated block copolymers 135, 137 Conjugated polymer 127, 130, 135, 136, 137, 138, 139, 140, 141, 142, 143, 145, 146, 147, 149 Copolymerisation reaction 139 Copolymerization of ethylene 240 Copolymers 132, 133, 134, 135, 138, 139, 141, 150, 151, 217, 219, 234, 236, 240, 241 Copper 1, 6, 321 based catalysts 1 catalysts 1.6 free Sonogashira coupling reaction 321 Copper-catalyzed 6, 7, 13, 15, 19, 24, 28, 32 asymmetric synthesis 13 **Biginelli reaction 32** reactions 6, 7, 15, 19, 24, 28 three-component synthesis 19 Corrosion inhibition 307 Coulomb interaction 127 Coupled HPLC 9

Subject Index

Coupling reactions 40, 50 CPR-like technique 133 Cu/Pd transmetallation relay catalytic reaction 18 CVD 134 process 134 technique 134 Cyclization reactions 5, 54

D

Deep eutectic solvents (DESs) 63, 64, 65, 78, 90, 104, 108, 273 Dendritic macromolecules 139 Deprotection/cyclisation reactions 294 Dess-Martin reagent 283 Diastereoselective 8, 53, 102, 289 reactions 289 synthesis 8, 53, 102 Diffuse reflectance spectroscopy 341

E

E1 polymers 136 EL devices 117, 122 Electroluminescence 116 Electroluminescent device 119 Electron 25, 142, 143, 144, 146 conductivity 142 density 144 donating ability 25 mobility 142, 143, 146 Electron transporter 119, 142 mobility 142 Electro-optical active polymers 120 Electrophoresis 308 Electrothermal sensors 64 Elimination reactions 154 Emissive layer (EML) 124 Enantioselective 1, 10, 11, 12, 280, 281, 288, 290, 325, 327 Energy 11, 64, 116, 128, 135, 137, 140, 141, 233 bond dissociation 233

Advances in Organic Synthesis, Vol. 16 359

mechanical 64 transfer 116, 135, 137, 140 *Escherichia coli* 331 Essayed enantioselective Michael addition 325 Ethylene tetrafluoride gas 229 Exothermic reaction 233

F

Fabricating flexible devices 121 Facile synthesis 39, 43, 46, 50, 341 Field-induced polymer electroluminescence (FIPEL) 122 Films 122 light-emitting polymer 122 transparent charge-conducting 122 FIPEL devices 124 Flavouring agents 2 Flory-Huggins interaction 237 Fluorene-based polymer 149, 150, 151 Fluorescent polymers 129 Free radicals 212, 251 Friedländer condensation 75, 81 Friedländer 66, 76, 78, 82 reaction 66, 78, 82 synthesis 76, 78 Functionalized tetrahydro-pyridazine derivatives 30

G

Gaseous diffusion process 229 Gelseminesynthesis 289 Gilch 132, 133 polycondensation 132 polymerisation process 133 polymerisation technique 133 Graphene quantum dots (GQDs) 175, 176 Green 28, 108, 116, 117, 119, 137, 166, 306 biodegradable catalysts 306 light-emitter 119 PMMA-based light-emitting material 137 synthesis 28, 108, 166 360 Advances in Organic Synthesis, Vol. 16

Griffith 273 oxidations 273 reaction 273 reagent 273 Gymnasterone B 280

Η

Hantzch reaction 80 Heck 133 coupling polymerisation 133 type synthesis 133 Heterocycles 1, 2, 3, 4, 6, 7, 31, 32, 53, 54, 306, 310, 321 Heterocyclic 1, 2, 3, 4, 5, 6, 7, 28, 49, 54, 63, 166, 306 compounds 1, 2, 3, 4, 5, 7, 49, 54, 63, 166, 306 molecules 2 rings 3, 4 synthesis 5, 6, 28 Heterogeneous Catalysts 165, 166, 194 High-efficiency luminescence 116, 140 Higher heterocyclic synthesis 28 Highest occupied molecular orbital (HOMO) 126 High-speed ball-milling technique 72 Homopolymers 133, 149, 150, 219, 240 Hormone production 6 HPLC analysis 325, 337 Hydride 287, 289 reagent 289 transfer reactions 287 Hydrogenation 215, 224, 293, 308, 312, 327, 330 asymmetric transfer 308, 312 Hydrogen bond 65, 80 acceptor (HBA) 65 donor (HBDs) 65, 80 Hydrogen-transfer reactions 293 Hydrolysis 322, 323, 324 efficient catalytic 322

Atta-ur-Rahman, FRS

I

Indium tin oxide (ITO) 117, 120, 121 anode 121 Ink-jet printing 118, 142 Inorganic LEDs 117 Insulator 125, 148 Intrinsically-emitting polymers 120 Ionic polymerizations 241 Iron transport 6 Isomerism 214 ITO electrodes 131

K

Kinugasa reaction 1, 7, 8, 9, 10, 11, 12, 13, 38, 53 copper-catalyzed 11 intermolecular 11 Knoevenagel-type synthesis 133

L

LED 49, 116, 120, 121, 122, 123, 132, 142, 143, 144, 151, 154 device 116, 122, 123, 132, 142, 143, 144, 151, 154 display devices 154 polymeric material 149 polymers 120, 121 Lentiginosine synthesis 281 Light 120, 122, 140, 142 emission polymer 140 emitting element 120 emitting polymer 122, 142 Linear low-density polyethylenes (LLDPE) 240 Luminance 118, 120, 140, 141, 147 efficiency 118, 120, 140, 141 voltage relations 147 Luminescent polymeric molecules 128

Subject Index

Μ

Macromolecular 215, 225, 226 chemistry 215, 225, 226 theory 225 MBH reaction 314 Mechanism 185, 217, 235, 312 for Bronsted acid 185 free radical chain 235 of ATH reaction 312 polymerization reaction 217 Mechanochemical 23, 63, 64, 71, 72, 97, 99 and solvent-free synthesis 71, 97 CuAAc reaction pathways 23 synthesis 63, 64, 72, 99 Medicinal applications 2 Membered heterocyclic syntheses 7 Metabolite, active secondary 282 Metallocenes 212, 238, 239 Metastyrene 222 Metathesis 134, 137, 212, 256, 257, 263, 313, 319, 337 polymerization 256 Methyl butyl carbonate (MBC) 329 Michael 79, 174 addition 79 type addition 174 Microwave-assisted 25, 63, 64, 65, 66, 67, 84, 92 selective synthesis 66 synthesis 63, 64, 65, 84, 92 synthesis of isoxazole 25 synthesis of quinolines 67 Mobile applications 118 Molybdenum 134, 137 carbene catalyst 134 initiator 137 Monomers 248, 261 methacrylate 248 petroleum-based 261 renewable source 261 Monophosphate dehydrogenase 283 Morphological stability 120

Advances in Organic Synthesis, Vol. 16 361

Multicomponent 6, 29, 32, 37, 51, 54, 68, 79, 88, 95, 122, 165, 166, 186, 194 chromophores 122 condensation reaction 186 one-pot reaction 95 reactions 6, 32, 54, 68, 79, 88, 165, 166, 194 strategy 29, 37, 51, 194 Multicomponent reactions 29, 43, 80 catalyzed 80 copper-catalyzed 29, 43 Multicomponent synthesis 32, 33, 37, 41, 43, 44.93 copper-catalyzed 44 investigated copper-catalyzed 43 of pyrimidine derivatives 32 Mycobacterium tuberculosis 22 Mycophenolic epoxyketones synthesis 283

Ν

Nanocatalysts 168, 169, 175, 176, 182, 183, 188, 261, 271, 297, 298 Nanosilver catalysis 296 Natural products 1, 271, 272, 283, 296 Nature 2, 3, 4, 6, 19, 29, 30, 136, 148, 213, 238, 239, 295 acidic 148 non-nucleophilic 295 non-toxic 6 Nitrone-olefin cycloaddition 1 Nitroxide-mediated polymerization (NMP) 167, 168, 182, 186, 187, 188, 189, 241, 243, 244, 245, 249, 250 NMR spectroscopy 9, 85 Non-emitting random coil polymer 136

0

OLED device 118, 121 Oligo (phenylene) blocks 134 Oligomers 240 One-pot 11, 16, 18, 30, 31, 41, 44, 45, 79, 85, 86, 102, 165, 167, 309

Biginelli reaction 102 condensation 167 heterocyclization 86 Kinugasa reaction 11 reaction 31, 41, 45, 85 synthesis 16, 18, 30, 31, 44, 79, 165, 309 One-pot multicomponent 16, 28, 35, 40, 47, 97.105 reaction 47, 105 synthesis 16, 28, 35, 40, 97 One-step alcohol oxidations 272 Organic 3, 4, 63, 64, 116, 117, 118, 120, 125, 126, 129, 130, 131, 132, 140, 150, 151, 194, 224, 239, 246, 259, 271, 310, 315, 325, 346 compounds 3, 4, 116, 117, 129, 239, 271 LED 116, 117, 118, 120, 129 polymer devices 118 qualitative analysis 224 reactions 64, 194, 246, 346 semiconductors 118, 125, 126, 259 solvents 63, 64, 130, 131, 132, 140, 150, 151, 310, 315, 325 Organoantimony 18 Oxidation 6, 134, 247, 271, 272, 273, 275, 276, 277, 282, 283, 284, 285, 286, 287, 330 process 134 reactions 275, 276, 282, 284, 287 Oxidative 6, 35, 149, 271, 273, 282 polymerisation reaction 149 processes 6, 35 Oxidizing agents 271, 273, 282

Р

Pd-catalysed polymerisation chemical process 151 Phenylacetylene 13, 26, 134 Phosphorescent 129 LEDs 129 materials 129 Photoconductor 151 Photodynamic therapy 165 Photoelectron spectroscopy 148 Photographic developers 2 Photoluminescence 117, 140, 151 **Pigmentation 6** Plastic LED 121 PLED 120, 121, 122, 134, 140, 149, 154 applications 149, 154 device 120, 121, 122, 140, 154 devices 120, 121, 122, 154 performance 134 Plumbing materials 6 Poly (Phenylene Vinylene) (PPV) 120 Polyacetylene (PA) 125 Polycondensations 212, 227, 228 Polydispersity 134, 141, 150, 235, 240, 241 Polyfluorene compounds 150 Polymer 125, 212, 213, 214, 229, 234, 236, 238, 256, 257, 261, 262, 263, 264 displays 125 science 212, 213, 214, 229, 234, 236, 238, 256, 257, 261, 262, 263, 264 thermodynamics 234 Polymeric 116, 118, 121, 125, 129, 140, 217, 222.233 chains 125, 217, 233 LEDs 116, 129, 140 process 222 structures 118, 121 Polymerization 215, 217, 233, 236, 243, 244, 249 assays 233 distinct reactions 215 nitroxide-mediated 243, 244 radical addition fragmentation transfer 249 reaction 215, 217, 236 Polyolefins 212, 229, 231, 232, 239, 241, 257 Polystyrene compounds 139 PPV 130, 131, 132, 133, 134, 140, 143, 149 compound 130, 131, 133, 140 derivatives 132, 133, 134, 143, 149 emitted light rays 130 precursors 131, 134 Procedure74, 117,329 aerobic 329 catalyst-free 74

Subject Index

radiative emission 117 Propagating radicals 251, 252, 253, 254, 255, 256 active 252 reactive 254 Propargyl alcohol 7, 9, 14, 28 Properties125, 138, 148, 151, 236, 282, 284, 321 cytotoxic 282 distinctive 151 elastic 236 electronic 125, 138, 148 exceptional oxidizing 284 phobic 321 semiconducting 125

Q

Quinazoline 36, 37, 63, 84, 85, 86, 87, 88, 89, 90, 91, 96, 97, 102, 103

R

Radical polymerization 238, 241, 242, 243, 246, 247, 249, 250, 251, 252, 253 RAFT 249, 253, 253 mechanism 249, 252 polymerization 252, 253 processes 249, 253 Redox reaction 64, 120 Reversible 212, 241, 243, 249, 250 addition fragmentation transfer (RAFT) 241, 249, 250 deactivation/activation polymerizations 212 deactivation radical polymerizations (RDRP) 243, 249 deactivation systems 250 Rheology control 139 Robust dual-metal-catalyzed synthesis 41 ROMP 133,134 precursors 134 process 134 reaction 134 Ruthenium-based catalysts 133

Advances in Organic Synthesis, Vol. 16 363

S

Saccharomyces cerevisiae 96 SAD reaction 281, 282 Semiconductor 118, 120 factories 118 polymers 120 Sensitizers 2, 165 Shirakawa-type titanium catalyst 139 Silver nanoparticles 183, 273, 284, 286, 296, 297, 298 Small 118 molecular devices (SMOLED) 118 molecule technology 118 SMOLED devices 118 Solvent-free 47, 63, 64, 71, 73, 77, 78, 80, 89, 90, 93, 97, 100, 101 102 multicomponent reaction 77 reaction 78, 80, 90, 100, 101 synthesis 47, 63, 64, 71, 73, 77, 89, 93, 97, 102 Spin casting 122, 124, 125, 129 technique 122, 124, 125, 129 Staudinger's 213, 215 hypothesis 213 theory 215 Stereoisomer 280 Stereoregulating action 232 Su-Schrieffer-Heeger (SSH) model 127 Suzuki 150 coupling reaction 150 polyfluorene chemistry 150 Synthesis 1, 7, 9, 18, 27, 32, 33, 39, 47,101, 194, 276 bourgeanic acid 276 catalyst-free 101, 194 copper-catalyzed 1, 7, 9, 18, 27, 32, 33, 39, 47 Synthesising PPV 132, 133 Synthesis 63, 66, 67, 68, 70, 72, 73, 74, 77, 79.80.171 of imidazopyridine 171 of quinolines 63, 66, 67, 68, 70, 72, 73, 74, 77, 79, 80

364 Advances in Organic Synthesis, Vol. 16

Synthetic 134, 238, 271, 272, 307 chemical pathways 238 organic chemistry 271, 272, 307 technique 134

Т

TADF materials 121 Task-specific ionic liquids (TSILs) 194, 308 Technique, anionic polymerization 234 Thapsigargins synthesis 274 Thermal process 142 Thermo conversion 129, 130 Thermolysis 253 Thin display devices 118 Thiocarbonylthio 252 polymeric 252 Three-component 19, 93, 342 reaction 19, 342 synthesis 93 Total 271, 272, 274, 275, 276, 277, 278, 279, 280, 281, 282, 283, 284, 287, 288, 324 reducing sugar (TRS) 324 synthesis 271, 272, 274, 275, 276, 277, 278, 279, 280, 281, 282, 283, 284, 287, 288 Transistors 119, 259 thin-film 259 Transition 1, 150, 246 distinctive glass 150 metal catalysts 1, 246 Transparent conducting electrode 122 Trifluoro methylated derivatives 134 Trimethyl orthoformate 93 Tungstate sulfuric acid (TSA) 169, 170 Two 321, 329 component reaction 321 step transesterification reaction 329

U

Ullmann 49, 340 cross-coupling reaction 49 type C-N coupling reaction 340 Ultrasound-assisted synthesis 63, 64, 68, 95

V

Vacuum 118, 120 deposition 120 evaporation methods 118 Vancomycin-intermediate *S. aureus* (VISA) 12 Vegetable biomass 26

W


Water 68, 70, 76, 78, 79, 81, 83, 85, 86, 87, 88, 90, 93, 98, 99, 100, 103, 106, 107, 189, 240, 327, 335
addition of 76, 81, 83, 85, 90, 93, 103, 327, 335
cold 76, 103
deionized 335
mediated reaction 327
produced 76
Wessling-based routes 131
Wittig 134, 139, 283
chemical reaction 139
Horner condensation 134
reactions 283

Y

Yellow-green luminescence 140

Z

Ziegler–Natta catalysts 232, 241 ZnO nanodiscs 180



PROF. DR. ATTA-UR-RAHMAN, FRS

Prof. Atta-ur-Rahman, Ph.D. in Organic Chemistry from Cambridge University (1968) has 1,232 international publications (45 international patents and 341 books). He received the following awards: Fellow Royal Society (FRS) London (2006), UNESCO Science Prize (1999), Honorary Life Fellow Kings College, Cambridge University (2007), Academician (Foreign Member) Chinese Academy of Sciences (2015), Highest Civil Award for Foreigners of China (Friendship Award, 2014), High Civil Award Austria ("Grosse Goldene Ehrenzeischen am Bande") (2007), Foreign Fellow Chinese Chemical Society (2013), Sc.D. Cambridge University (UK) (1987), TWAS (Italy) Prize (2009). He was the President of Network of Academies of Sciences of Islamic Countries (NASIC), Vice President TWAS (Italy), Foreign Fellow Korean Academy of Science & Technology, President Pakistan Academy of Sciences (2003-2006) and (2011 – 2014). He was the Federal Minister for Science and Technology of Pakistan (2000 – 2002), Federal Minister of Education (2002) and Chairman Higher Education Commission/Federal Minister (2002-2008), Coordinator General of COMSTECH (OIC Ministerial Committee) (1996-2012), and the Editor-in-Chief of Current Medicinal Chemistry.