ALGAL BIOTECHNOLOGY FOR FUEL APPLICATIONS

Editors: Hüseyin KARACA Cemil KOYUNOĞLU

Bentham Books

Recent Advances in Biotechnology

(Volume 6)

Algal Biotechnology for Fuel Applications

Edited by

Hüseyin Karaca

Chemical Engineering Department, Engineering Faculty, Inonu University, Elazig Road 15th km, 44280-Campus, Malatya, Turkey

&

Cemil Koyunoğlu

Energy Systems Engineering Department, Engineering Faculty, Yalova University, Yalova, Turkey

Tgegpv'Cf xcpegu'lp'Dlqvgej pqrqi {

Volume #6

Algal Biotechnology for Fuel Applications Editors: Hüseyin Karaca & Cemil Koyunoğlu ISSN (Online): 2468-5372 ISSN (Print): 2468-5364 ISBN (Online): 978-981-5051-00-1 ISBN (Print): 978-981-5051-01-8 ISBN (Paperback): 978-981-5051-02-5 ©2022, Bentham Books imprint. Published by Bentham Science Publishers Pte. Ltd. Singapore. All Rights Reserved. First published in"2022.

BENTHAM SCIENCE PUBLISHERS LTD.

End User License Agreement (for non-institutional, personal use)

This is an agreement between you and Bentham Science Publishers Ltd. Please read this License Agreement carefully before using the book/echapter/ejournal (**"Work"**). Your use of the Work constitutes your agreement to the terms and conditions set forth in this License Agreement. If you do not agree to these terms and conditions then you should not use the Work.

Bentham Science Publishers agrees to grant you a non-exclusive, non-transferable limited license to use the Work subject to and in accordance with the following terms and conditions. This License Agreement is for non-library, personal use only. For a library / institutional / multi user license in respect of the Work, please contact: permission@benthamscience.net.

Usage Rules:

- 1. All rights reserved: The Work is the subject of copyright and Bentham Science Publishers either owns the Work (and the copyright in it) or is licensed to distribute the Work. You shall not copy, reproduce, modify, remove, delete, augment, add to, publish, transmit, sell, resell, create derivative works from, or in any way exploit the Work or make the Work available for others to do any of the same, in any form or by any means, in whole or in part, in each case without the prior written permission of Bentham Science Publishers, unless stated otherwise in this License Agreement.
- 2. You may download a copy of the Work on one occasion to one personal computer (including tablet, laptop, desktop, or other such devices). You may make one back-up copy of the Work to avoid losing it.
- 3. The unauthorised use or distribution of copyrighted or other proprietary content is illegal and could subject you to liability for substantial money damages. You will be liable for any damage resulting from your misuse of the Work or any violation of this License Agreement, including any infringement by you of copyrights or proprietary rights.

Disclaimer:

Bentham Science Publishers does not guarantee that the information in the Work is error-free, or warrant that it will meet your requirements or that access to the Work will be uninterrupted or error-free. The Work is provided "as is" without warranty of any kind, either express or implied or statutory, including, without limitation, implied warranties of merchantability and fitness for a particular purpose. The entire risk as to the results and performance of the Work is assumed by you. No responsibility is assumed by Bentham Science Publishers, its staff, editors and/or authors for any injury and/or damage to persons or property as a matter of products liability, negligence or otherwise, or from any use or operation of any methods, products instruction, advertisements or ideas contained in the Work.

Limitation of Liability:

In no event will Bentham Science Publishers, its staff, editors and/or authors, be liable for any damages, including, without limitation, special, incidental and/or consequential damages and/or damages for lost data and/or profits arising out of (whether directly or indirectly) the use or inability to use the Work. The entire liability of Bentham Science Publishers shall be limited to the amount actually paid by you for the Work.

General:

2. Your rights under this License Agreement will automatically terminate without notice and without the

^{1.} Any dispute or claim arising out of or in connection with this License Agreement or the Work (including non-contractual disputes or claims) will be governed by and construed in accordance with the laws of Singapore. Each party agrees that the courts of the state of Singapore shall have exclusive jurisdiction to settle any dispute or claim arising out of or in connection with this License Agreement or the Work (including non-contractual disputes or claims).

need for a court order if at any point you breach any terms of this License Agreement. In no event will any delay or failure by Bentham Science Publishers in enforcing your compliance with this License Agreement constitute a waiver of any of its rights.

3. You acknowledge that you have read this License Agreement, and agree to be bound by its terms and conditions. To the extent that any other terms and conditions presented on any website of Bentham Science Publishers conflict with, or are inconsistent with, the terms and conditions set out in this License Agreement, you acknowledge that the terms and conditions set out in this License Agreement shall prevail.

Bentham Science Publishers Pte. Ltd. 80 Robinson Road #02-00 Singapore 068898 Singapore Email: subscriptions@benthamscience.net



CONTENTS

PREFACE	i
LIST OF CONTRIBUTORS	ii
CHAPTER 1 INTRODUCTION	1
Cemil Koyunoğlu and Hüseyin Karaca	
INTRODUCTION	1
Photobioreactors	
Heterotrophic Bioreactors	10
Outdoor Pools	11
CONCLUSION	12
CONSENT FOR PUBLICATION	12
CONFLICT OF INTEREST	
ACKNOWLEDGEMENT	12
REFERENCES	12
CHAPTER 2 ANAEROBIC ALGAL BIOTECHNOLOGY	15
Ece Polat	
INTRODUCTION	
Step 1: Hydrolysis	
Step 2: Fermentation or Acidogenesis	
Step 3: Acetogenesis	
Step 4: Methanogenesis	
BIOGAS PRODUCTION VIA ANAEROBIC DIGESTION	
Biogas Production Global Overview Costs	
Agricultural Waste Products (Mostly Slurry and Fertilizer): 0 USD / GJ - 6 USD / GJ	
CONCLUSION	
CONSENT FOR PUBLICATION	
CONFLICT OF INTEREST	
ACKNOWLEDGEMENT	
REFERENCES	
CHAPTER 3 THERMAL LIQUEFACTION BASED ALGAL BIOTECHNOLOGY	38
Cemil Koyunoğlu and Hüseyin Karaca	
INTRODUCTION	
THERMAL LIQUEFACTION TECHNOLOGY	43
CONCLUSION	
CONSENT FOR PUBLICATION	
CONFLICT OF INTEREST	
ACKNOWLEDGEMENT	53
REFERENCES	53
CHAPTER 4 BIODIESEL PRODUCTION FROM ALGAE OIL	59
Fevzi Yaşar	
INTRODUCTION	
Algae Oil Characterization And Fatty Acid Distribution	
Biodiesel Production from Algae Oil	
EXPERIMENTAL	
RESULTS AND DISCUSSIONS	
Analysis of Fuel Properties of Algae Oil Biodiesel	
Evaluation of Fuel Properties	68

CONCLUSION	
CONSENT FOR PUBLICATION	
CONFLICT OF INTEREST	
ACKNOWLEDGEMENT	
REFERENCES	
CHAPTER 5 ALGAL BIODIESEL CHEMICAL CHARACTERIZATION	
Cemil Koyunoğlu and Fevzi Yaşar INTRODUCTION	72
ALGAE OIL AND ITS PROPERTIES	
ALGAE OIL AND ITS PROPERTIES ALGAE OIL BIODIESEL	
CONCLUSION CONSENT FOR PUBLICATION	
CONFLICT OF INTEREST	
ACKNOWLEDGEMENT	
REFERENCES	
CHAPTER 6 MICROBIAL FUEL CELLS (MFCS) TECHNOLOGY	
Mesut Yılmazoğlu	0.0
INTRODUCTION	
Microbial Fuel Cells (MFCs)	
ANODE MATERIALS	
CATHODE MATERIALS MEMBRANE MATERIALS	
MEMBRANE MATERIALS MFC TYPES	
TWO-CHAMBER MFC	
SINGLE-CHAMBER MFC	
CONCLUSION	
CONSENT FOR PUBLICATION	
CONFLICT OF INTEREST	
ACKNOWLEDGEMENT	
REFERENCES	109
CHAPTER 7 ALGAE CULTIVATION IN DIFFERENT SYSTEMS	112
Fevzi Yaşar	113
INTRODUCTION	113
OPEN POND SYSTEMS	
CLOSED POND SYSTEMS	
VARIOUS PHOTOBIOREACTORS FOR ALGAL CULTIVATION	
Vertical Column Photobioreactors	
TUBULAR PHOTOBIOREACTOR	118
Helical Tubular Photobioreactors	119
Bubble Column Photobioreactor (BC-PBR)	
Flat Plate Photobioreactor	121
Heterotrophic Cultivation	123
Mixotrophic Cultivation	123
Integrated Systems	
CONCLUSION	
CONSENT FOR PUBLICATION	
CONFLICT OF INTEREST	
ACKNOWLEDGEMENT	
REFERENCES	127

CHAPTER 8 USE OF MICROBIAL FUEL CELLS (MFCS) IN FOOD INDUSTRY	122
WASTEWATER TREATMENT	133
Mesut Yılmazoğlu	100
INTRODUCTION	
COMPONENTS OF MFC	
Anode Cell	
Cathode Cell	
PROTON SELECTIVE MEMBRANE	
ELECTRICTY FORMATION IN MFCS	
FOOD INDUSTRY WASTEWATER CHARACTERIZATION	
Food Industry Wastewater Treatment	
Use of MFCs in Food Industry Wastewater Treatment	
CONSEQUENCE-RESTRICTING FACTORS	141
CONCLUSION	
CONSENT FOR PUBLICATION	143
CONFLICT OF INTEREST	143
ACKNOWLEDGEMENT	143
REFERENCES	143
CHAPTER 9 DEVELOPMENT OF ALGAE OIL PRODUCTION WITH ECOLOGICAL ENGINEERING	
Cemil Koyunoğlu and Hüseyin Karaca	
INTRODUCTION	145
FINDINGS	146
CONCLUSION	147
CONSENT FOR PUBLICATION	148
CONFLICT OF INTEREST	
ACKNOWLEDGEMENT	148
REFERENCES	
CHAPTER 10 MICROALGAE CULTURE	
<i>Oya Işık1</i> and <i>Leyla Uslu</i>	
INTRODUCTION	149
CULTIVATION OF ALGAE IN PONDS	
3. PHOTOBIOREACTORS	152
CONCLUSION	
CONSENT FOR PUBLICATION	
CONFLICT OF INTEREST	
ACKNOWLEDGEMENT	
REFERENCES	
CHAPTER 11 DIFFERENT SPECIES OF ALGAE	162
Cemil Koyunoğlu and Hüseyin Karaca	160
INTRODUCTION	
KEY FEATURES FOR DETERMINING ALG SPECIES	
Temperature	
pH	
Dissolved Oxygen (mg/l)	
Electrical Conductivity (µS/cm)	
Salinity (%)	
ALGAE SPECIES	
Chroococcus turgidus	163

Chroococcus limneticus
Chroococcus minimus
Chroococcus minör
Microcystis aeruginosa
Microcystis flos-aquae
Gomphosphaeria aponina
Merismopedia Tenuissima
Merismopedia minima
Merismopedia punctata
Aphanocapsa incerta
Pseudanabaena limnetica
Oscillatoria limosa Ag
Oscillatoria rubescens
Oscillatoria tenuis
Oscillatoria brevis
Oscillatoria brevis
Oscillatoria amphibia
Oscillatoria prolifica
Oscillatoria princeps
Lyngbya limnetica
Lyngbya contorta
Oscillatoria majör
Lyngbya wollei
Oscillatoria formosa
Phormidium ambiguum
Anabaenopsis elenkinii
Anabaena affinis
Anabaena flos-aquae
Anabaena catenula
Spirulina Laxissima
Arthrospira majör
Spirulina nordstedtii
Plectonema notatum
Cystoseira barbata
Ulva rigida
Gracilaria verrucose
Chroococcus nägeli
Chroococcus dimidiatus
Pleurococcus minor
Gloeocapsa kützing
Gloeocapsa quaternata
Spirulina turpin Ex gomont
Spirulina subsalsa oersted
Spirulina substilissima kützing
Spirulina meneghiniana (zanardini) gomont
Spirulina Major kützing
Leptolyngbya
Leptolyngbya tenuis
Planktolyngbya
Planktolyngbya subtilis
Limnothrix

	Limnothrix amphigranulata	193
	Jaaginema anagnostidis	195
	Jaaginema pseudogeminata	195
	Oscillatoria vaucher	195
	Oscillatoria princeps vaucher ex gomont	196
	Oscillatoria proteus skuja	
	Oscillatoria boryana bory	
	Oscillatoria calcuttensis Biswas	
	Lyngbya C. agardh ex gomont	
	Lyngbya contorta lemmermann	
	Phormidium kützing ex gomont	
	Phormidium chlorinum (kützing)	
	Phormidium willei	
	Phormidium terebriforme	199
	Phormidium amphibium	
	Phormidium formosum	
	Phormidium splendens	
	Calothrix thermalis	
	Calothrix marchica lemmermann	201
	Mastigocladus cf. laminosus	
CONCLU	JSION	202
CONSEN	T FOR PUBLICATION	202
CONFLI	CT OF INTEREST	202
ACKNOV	VLEDGEMENT	203
	NCES	
CHADTED 12	LIPID PRODUCTION IN MICROALGAE	270
	ı and <i>Oya Işık</i> UCTION	
	USION	
	T FOR PUBLICATION	
	CT OF INTEREST	
	VLEDGEMENT	
	NCES	
	THE SCIENCE OF CATALYSTS IN ALGAE OIL PRODUCTION	
•	runoğlu and Hüseyin Karaca	
	EN CATALYSTS	
	TEROGEN CATALYSTS	
	use Catalysts	
	E DETENTION METHODS	
	AGES OF CAPTURING ENZYMES	
ADSORP		298
	NG ENZYMES	
	ULATION	
	ONDING	_> 0
	NT BONDING	
	alent Binding of Lipase to Perlite Support	
	INKING	
CONCLU		
	T FOR PUBLICATION	
CONFLU	CT OF INTEREST	

ACKNOWLEDGEMENT	300
REFERENCES	301
CJ APTER 14 ECONOMICAL FUNDAMENTALS FOR ALGAE TO FUEL TECHNOLOGY Cemil Koyunoğlu	307
LIFETIME COST CALCULATION OF ASSETS	307
PRESENT VALUE FACTOR	308
CAPITAL RECOVERY FACTOR	308
ANNUAL COST	310
EXERGY COST	313
CONCLUSION	317
CONSENT FOR PUBLICATION	317
CONFLICT OF INTEREST	318
ACKNOWLEDGEMENT	318
REFERENCES	318
CHAPTER 15 CLOSING REMARKS	323
Cemil Koyunoğlu and Hüseyin Karaca	
INTRODUCTION	323
Microalgae	324
OIL EXTRACTION FROM SEEDS	328
Mechanical Pressing Process	329
Solvent Extraction	330
Supercritical Fluid Extraction	330
	330
Biofuel from Algae	331
CONCLUSION	332
CONSENT FOR PUBLICATION	332
CONFLICT OF INTEREST	332
ACKNOWLEDGEMENT	332
REFERENCES	332
SUBJECT INDEX	339

PREFACE

Algae are a solution to reduce carbon emissions, especially in today's world where the global climate has become important. The United Nations and the European Union suggested that algae can be used in this regard. With the genetic engineering done in the past, it has been observed that algae can be reproduced with synthetic DNA. It is even said that algae will evolve into a separate life form from other living things. Our book offers a wide range of environment-friendly algae technologies that reduce harmful emissions. In future editions, criticism from valuable readers will allow us to further develop new issues.

Hüseyin Karaca

Chemical Engineering Department, Engineering Faculty, Inonu University, Elazig Road 15th km, 44280-Campus, Malatya, Turkey

Cemil Koyunoğlu

Energy Systems Engineering Department, Engineering Faculty, Yalova University, Yalova, Turkey

List of Contributors

Cemil Koyunoğlu	Energy Systems and Engineering Department, Faculty of Engineering, Yalova University, Yalova, Turkey
Ece Polat	Environmental Engineering Department, Faculty of Engineering and Architecture, Sinop University, Sinop, Turkey
Fevzi Yaşar	Chemistry and Chemical Process Technology Department, Vocational School of Technical Sciences, Batman University, 72100, Batman, Turkey
Hüseyin Karaca	Chemical Engineering Department, Engineering Faculty, Inonu University, Malatya, Turkey
Leyla Uslu	Marine Biology Department, Fisheries Faculty, Cukurova University, 01330, Adana, Turke
Mesut Yılmazoğlu	Chemical Engineering Department, Engineering Faculty, Yalova University, 77100, Turkey
Oya Işık	Marine Biology Department, Fisheries Faculty, Cukurova University, 01330, Adana, Turkey

Introduction

Cemil Koyunoğlu^{1,*} and Hüseyin Karaca²

¹ Energy Systems Engineering Department, Faculty of Engineering, Yalova University, Yalova, Turkey

² Chemical Engineering Department, Engineering Faculty, Inonu University, Malatya, Turkey

Abstract: The purpose of writing this book is to justify the production of biofuels from algae to minimize the emissions of fossil fuel technologies to reduce their environmental effects. Moreover, the use of algae, to reduce the amount of CO_2 emissions from the global CO_2 cycle is an alternative to existing biomass conversion technologies. The book covers the most efficient algae-to-oil conversion technologies, fuel characterization, and their reflection on different technologies. It is our hope that the topics here will not only help the scientific community for a more thorough understanding of alternatives to fossil fuels but also the civil society at large as well as policymakers at national and international level.

Keywords: Algae, Algae to oil, Biofuel production, Energy Consumption, Harvesting, Species.

INTRODUCTION

Many algae conversion technologies can convert raw bio materials to liquid biofuels (Fig. 1). Liquid biofuels are preferred mostly in the transportation industry and many of these technologies produce various intermediates during biomass to liquid fuel conversation (Fig. 2) [1 - 24].

Industry actors, definitions, and the current status of the biomass process are given in Figs. (3 - 5) [1 - 24].

^{*} Correspondence author Cemil Koyunoğlu: Energy Systems Engineering Department, Faculty of Engineering, Yalova University, Yalova, Turkey; Tel: +90 226 8155378; E-mail: cemil.koyunoglu@yalova.edu.tr

2 Recent Advances in Biotechnology, Vol. 6

Koyunoğlu and Karaca

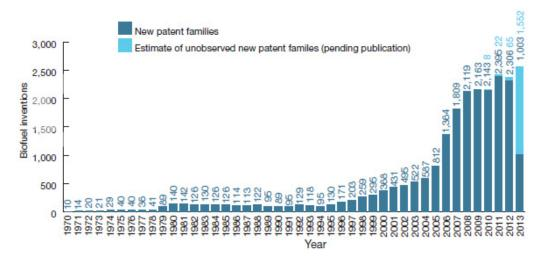


Fig. (1). Patented biofuel technologies [25].

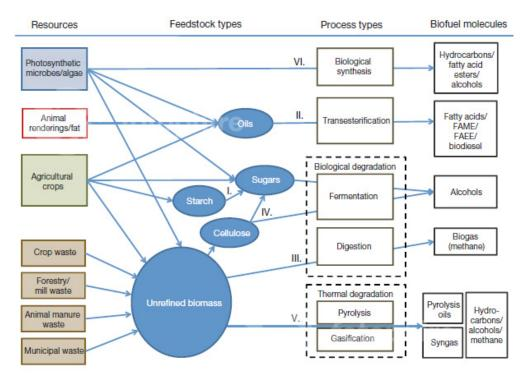


Fig. (2). Biofuel pathways [25].

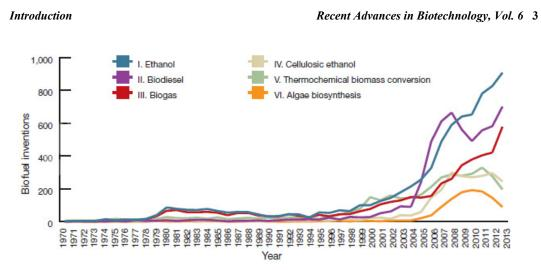


Fig. (3). Biofuel inventions [25].

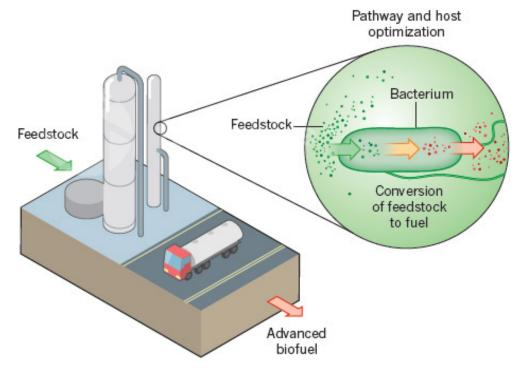


Fig. (4). Advanced biofuel technology basic definition [26].

Anaerobic Algal Biotechnology

Ece Polat^{1,*}

¹ Environmental Engineering Department, Faculty of Engineering and Architecture, Sinop University, Sinop, Turkey

Abstract: Biogas is produced with an anaerobic method, which involves live digestion of biomass in an oxygen-free environment. The second part of our book gives information about algae technology of the anaerobic process, which produces biogas by a biological process using animal fertilizers, food waste, and bioenergy products. In general, biogas can be used to produce heat and electricity, and its addition to the natural gas network is even considered as a vehicle fuel. It consists of 30-40% CO₂ as content, 45-65% CH₄. Conversion of CH₄, which is 20 times more harmful than CO₂ as a greenhouse gas, into energy is essential for the protection of environmental impact. In this sense, the burning of biogas emerges as a greenhouse gas reduction strategy.

Keywords: Algae, Algae to oil, Biofuel production, Energy Consumption, Harvesting, Species.

INTRODUCTION

In anaerobic digestion, which is a complex biochemical reaction that is carried out in several steps by the algae in an oxygen-free environment, the products are carbon dioxide and methane, biogas occurs from their mixture (Table 1) [1 - 29].

In multiple stages, proteins, fats, and carbohydrates turn into water-soluble amino acids, fat subordinates, and sugars (Fig. 1). The general composition of biogas is presented in Table 2. The stages of biogas production from algae are hydrolysis, acidogenesis, acetogenesis, and methanogenesis. It is assumed that these stages combine acidogenesis and acetogenesis. In digesting the algae in an oxygen-free environment, all four steps take place inside the reactor. Biogas production takes place almost at the end of stage 3 [1 - 29].

^{*} Correspondence author Ece Polat: Environmental Engineering Department, Faculty of Engineering and Architecture, Sinop University, Sinop, Turkey; Tel: +90 368 2714395; E-mail: epolat@sinop.edu.tr

16 Recent Advances in Biotechnology, Vol. 6

Table 1. Elementa	biogas	composition	[8].
-------------------	--------	-------------	------

Basic Components	Biogas Composition (%)
Carbon dioxide (CO ₂)	30-40
Methane (CH ₄)	45-65
Ammonia (NH ₃)	0-1
Hydrogen sulfide (H ₂ S)	0.3-3
Nitrogen (N ₂)	0-5
Moisture (H ₂ O)	0-10
Oxygen (O ₂)	0-2

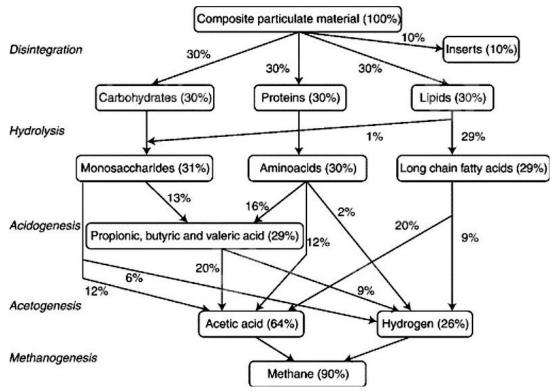


Fig. (1). Primary anaerobic digestion steps [8].

Step 1: Hydrolysis

In hydrolysis, the first step of the anaerobic process, the organic structure with a sizeable polymeric structure breaks down into simpler molecules such as amino acids, carbohydrates, fats, proteins, fatty acids, and simple sugars.

The major hydrolysis products are acetate and hydrogen. In the next process, methanogenic bacteria come into play. Methanogenic bacteria are expected to be large enough to convert the disrupted molecule into methane (Fig. 2 and Table 2) [1 - 29].

Step 2: Fermentation or Acidogenesis

Other types of biomass break down after hydrolysis break down into simpler compounds during the acidogenesis phase. In an acidic environment, CO_2 , H_2 , ammonia, H_2S , alcohols, volatile fatty acids, carbonic acids, and by-products are formed. Biomass, which cannot reach sufficient size for methane production, reacts with the acetogenesis bacteria in the environment for the next stage [1 - 29].

Step 3: Acetogenesis

Acetogenesis bacteria use organic molecules of level 2 as energy and carbon source from acetate. CO_2 , acetic acid, and H_2 are the essential ingredients for methane production in other products [1 - 29].

Step 4: Methanogenesis

In methanogenesis (the last stage of anaerobic digestion), methanogenic bacteria produce by-products from acidogenesis and hydrolysis, such as methane from products of steps 3 [1 - 29].

The two main reactions known at this stage are the use of carbon dioxide and acetic acid as reactants for the production of methane. From products, methane and CO_2 can turn into water. The primary known CH_4 raw material at this stage is acetic acid [1 - 29].

While CO_2 can be converted to methane and water by the reaction, the primary mechanism for forming methane in methanogenesis is acetic acid. This pathway creates two main products of anaerobic digestion, methane, and CO_2 . It is observed that anaerobic digestion technology is applied in three categories [1 - 29].

- Dry continuous system: It is a system based on vertical or horizontal flow reactors working with 15-45% dry matter.
- Wet continuous system: technology in which raw material containing more than 20% dry matter is processed in continuously stirred tanks [1 29].
- Dry intermittent operation: These are systems where dry matter solids with 28-50% are processed at stages such as multi-stage irritants and filtration. The final product is used as a fertilizer [1 - 29].

Thermal Liquefaction Based Algal Biotechnology

Cemil Koyunoğlu^{1,*} and Hüseyin Karaca²

¹ Energy Systems Engineering Department, Engineering Faculty, Yalova University, Yalova, Turkey

² Chemical Engineering Department, Engineering Faculty, Inonu University, Malatya, Turkey

Abstract: Large amounts of residues are obtained after lipid extraction when producing biodiesel from microalgae. From these residues, animal feed or bioethanol production may be obtained. Another alternative biofuel that can be obtained from microalgae biomass residues is bio-oil from pyrolysis or hydrothermal processes. Out of these, microalgae for biofuel production stand out due to the high thermal value of Algal biomass of around 24 MJ / kg. The organic components of the biological mass can be thermally decomposed in the production of fuel by thermochemical applications, such as direct combustion, gasification, pyrolysis, and liquefaction. With the hydrothermal liquefaction process, microalgae are converted into liquid crude oil with or without a catalyst. The reaction takes place at 280-370 °C and 10-25 MPa pressure on wet biomass in water. Biological oil production by hydrothermal liquefaction microalgae has gained considerable attention in recent years. Compared to the biodiesel obtained mainly due to the lipid content, hydrothermal liquefaction converts not only the lipid content but also carbohydrates and proteins.

Keywords: Algae, Algae to oil, Biofuel production, Catalytic process, Liquefaction.

INTRODUCTION

The purpose of converting biomass into liquid fuels is to use biomass that is difficult to use, has low energy contents, and takes up much space. The production of oils allows them to be stored, used directly, and pumped in combustion furnaces or used to obtain certain chemicals and fuels. As the essential product is liquid, the word liquefaction has been accepted to describe this process. A hydrothermal conversion process is a process involving water at high pressures and temperatures. Although high-temperature water (HTW) indicates that the liquid water is below the critical pressure and temperature

^{*} Correspondence author Cemil Koyunoğlu: Energy Systems Engineering Department, Engineering Faculty, Yalova University, Yalova, Turkey; Tel: +90 226 8155378; E-mail: cemil.koyunoglu@yalova.edu.tr

Thermal Liquefaction

(374.1 °C, 221 bar), over this point, it becomes a highly compressible liquid called supercritical water (SCW). An advantage of hydrothermal treatment for biomass is that hot water can act as a catalyst, a solvent, or a catalyst precursor. While many biomass compounds (*e.g.*, cellulose, lignin) are insoluble in ambient conditions, most are readily soluble in supercritical water (SCW) or HTW. The hydrothermal treatment has unique advantages for wet biomass related to both engineering (*e.g.*, higher energy efficiency) and chemistry (*e.g.*, rapid hydrolysis). The most crucial advantage of hydrothermal conversion is that hydrothermal treatment eliminates the need for feed water drying and removal [1 - 50].

Hydrothermal liquefaction is one of the thermochemical processes used to convert biomass into liquid products with high-energy content. It is generally performed under subcritical water conditions, an organic liquid called bio-oil, and high pressures are obtained (Fig. 1). The hydrothermal liquefaction process resembles the way fossil fuels are formed. Nevertheless, fossil fuels are formed by the exposure of biomass underground with high pressures and temperatures for many years, while hydrothermal liquefaction results in liquid fuel in much shorter times in hours, even minutes. The fact that water is environmentally friendly and a unique solvent, the process can be applied to wet biomass, and therefore the biomass is not necessarily dried. It can be performed with high-energy efficiency, making hydrothermal liquefaction attractive and at much lower temperatures than pyrolysis. The goal of hydrothermal liquefaction is to obtain a commercial fossil fuel with high enthalpy density after the conversion of biomass. The essential point of the process is the risk and cost of using high pressure [1 - 50].

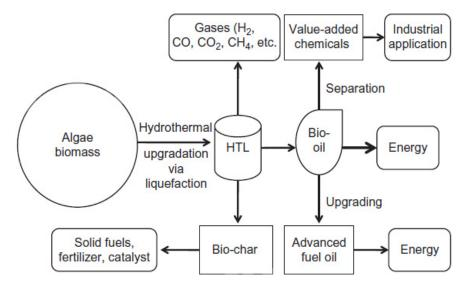


Fig. (1). A typical hydrothermal liquefaction process of algae.

40 Recent Advances in Biotechnology, Vol. 6

There are also different types of production methods of algae to oil in current technology (Figs. 2 and 3).

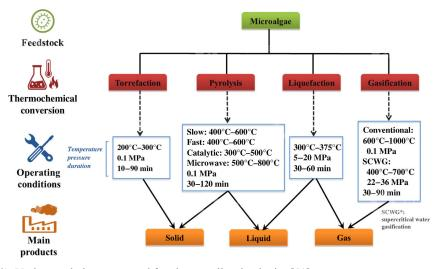


Fig. (2). Various techniques are used for algae to oil technologies [51].

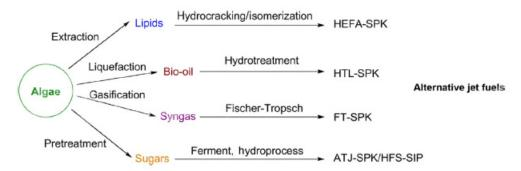


Fig. (3). Algae to Jet fuel pathway (HEFA-SPK: Hydro-processed Esters and Fatty Acids-Synthetic Paraffinic Kerosene, HTL-SPK: Hydrothermal processed-Synthetic Paraffinic Kerosene, FT-SPK: Fischer Tropsch processed-Synthetic Paraffinic Kerosene, ATJ-SPK/HFS-SIP: Alcohol to Jet Synthetic Paraffinic Kerosene/ Hydroprocessed Fermented Sugars to Synthetic Isoparaffins) [52].

The water used in the hydrothermal liquefaction process is an environmentally friendly and unique solvent; this process can be applied to wet biomass; it is performed with high energy efficiency at lower temperatures than pyrolysis. Water, which is the most critical solvent in nature, has very different properties in the above-critical conditions. Water cannot only dissolve organic compounds under normal conditions; it can also dissolve organic compounds under critical conditions. Under normal conditions, while the water has a high dielectric

Biodiesel Production from Algae Oil

Fevzi Yaşar^{1,*}

¹ Chemistry and Chemical Process Technology Department, Vocational School of Technical Sciences, Batman University, 72100 Batman, Turkey

Abstract: In this study, biodiesel production was investigated by the transesterification reaction from algae oil. For biodiesel production, the oil obtained from Chlorella protothecoides type algae grown in freshwater with 5% thermal water was added to fully automated closed-loop system high-tech pyramid photobioreactors and adapted for oil production, which had a low acid value (0.23 mg KOH/g). Because of this, base catalyst transesterification was applied. For the transesterification reaction, 99.7% purity of methyl alcohol as alcohol and 99.9% purity of potassium hydroxide (KOH) was used as a catalyst. In order to determine the most suitable conditions for the production of biodiesel from algae oil, a series of laboratory-scale preliminary experiments have been carried out. As a result of the optimization studies, the 6:1 methyl alcohol/oil molar ratio, the use of KOH up to 0.75% of the oil by mass, the reaction temperature of 60 °C, and the reaction time of 60 minutes were determined as the most suitable conditions for biodiesel production. Under these conditions, 96.4% methyl ester yield was obtained, and kinematic viscosity and density values of the final biodiesel product were measured as 4.493 mm²/s and 882 kg/m³. As a result of the physical and chemical analysis of the produced biodiesel, it has been determined that it has an ester content of over 96% and that the free and total glycerol content with methanol, mono-, di- and tri-glyceride is well below the maximum values specified in the EN 14214 and ASTM 6751 biodiesel standards. However, properties such as viscosity, density, flash point, cetane number, acid value, sulfur and water content were found to be compatible with the specified standards. In addition, besides having the standard fuel properties of the produced biodiesel, its high cetane number (57) and good cold filter clogging point (-11 °C), makes it an important alternative diesel engine fuel.

Keywords: Algae oil, Biodiesel fuel properties, Transesterification.

^{*} **Correspondence author Fevzi Yaşar:** Chemistry and Chemical Process Technology Department, Vocational School of Technical Sciences, Batman University, 72100, Batman, Turkey; Tel: +904882173639; E-mail: fevzi.yasar@batman.edu.tr

INTRODUCTION

Algae Oil Characterization And Fatty Acid Distribution

Algae have oil contents with different compositions depending on the species types. Some species were identified to have suitable fatty acid values. In the same

way, some algae have more components of fatty acids due to their dry masses. Microalgae can grow in different conditions, even in the availability of fewer nutrients. They are best to be chosen for cultivation. The collection of samples needs care so that the entire biofuel contents could be obtained through careful handling of the instruments. The growth is also affected by different environmental factors that are not explicitly known for every region, so the process needs increasing attention accordingly [1].

The algae oil used for biodiesel production in the study was obtained from a commercial company (Soley Biotechnology, Istanbul, Turkey). The seaweed oil used was obtained from Chlorella protothecoides algae, grown in fresh water with 5% thermal water, and in fully automated closed-loop system high-tech pyramid photobioreactors adapted to produce heterotrophs and oils (Fig. 1 and Table 1).




Fig. (1). Algae oil is produced from biodiesel.

Biodiesel Production

Properties	Unit	Algae Oil	Pretreated Algae Oil
Density (15 °C)	kg/m ³	917	914
Cinematic Viscosity (40 °C)	mm²/s	36,8	33,6
Acidity Value	mgKOH/g	0,29	0,23
Moisture Content	ppm	742,6	228
Calorific Value	kJ/kg	39,287	39,370

Table 1. Some properties of algae oil.

Some properties were analyzed before algae oil was converted to biodiesel. In the analyses made, it has been determined that seaweed oil has high water content, viscosity, and density values. To reduce the water content of algae oil, the sample oil was taken into a beaker after being filtered and preheated by mixing it with a magnetic stirrer for 2 hours at a temperature (above 1100 °C) above the boiling point of water. In the preheating process, after the oil was rested in a suitable environment, the same parameters were analyzed again. In Table 1, some properties of the moss oil used in biodiesel production before and after pretreatment are given. When Table 1 is examined, it is seen that there is a significant decrease in the water content, especially after the seaweed oil has been subjected to a preheating and filtering process. The viscosity of algae oil appears to be too high to use as a fuel in diesel engines. In order for vegetable and animal oils to be used as an alternative fuel in diesel engines, it is necessary to reduce the viscosities that are too high compared to oil-based diesel fuel (diesel oil). For this purpose, dilution, microemulsion forming, pyrolysis, and transesterification methods are used. In the dilution method, the oil is diluted by mixing with a certain amount of diesel fuel. The mixture improves the viscosity, evaporation, and spraying properties of the fuel, depending on the diesel fuel ratio. In microemulsion generation, the oil is intended to form microemulsions with shortchain alcohols such as methanol, ethanol, or 1-butanol. The microemulsion is the equilibrium distribution of optically isotropic liquid microstructures with sizes between 1-150 nm, which is formed by the combination of two ordinarily nonmixing liquids and one or more active substances. In the pyrolysis method, fat molecules are broken down into smaller molecules in an oxygen-free environment at high temperatures. Pyrolysis process: It is divided into three parts; such as hydrocracking, catalytic cracking, and thermal cracking. The amount of product produced depends on the method used and the reaction parameters. With this method, although the fuel properties of the oils are similar to the diesel fuel properties, the high energy consumption is the most crucial disadvantage. Transesterification is the re-esterification reaction of fatty acids (vegetable oils, domestic waste oils, animal fats) with alcohol (methanol, ethanol, etc.)

Algal Biodiesel Chemical Characterization

Cemil Koyunoğlu^{1,*} and Fevzi Yaşar²

¹ Energy Systems Engineering Department, Engineering Faculty, Yalova University, Yalova, Turkey

² Department of Chemistry and Chemical Process Technology, Vocational School of Technical Sciences, Batman University, 72100 Batman, Turkey

Abstract: Algae have been produced or evaluated as a nutritional supplement in animal husbandry, rather than as an alternative energy source for many years. As a result of biomass energy research, which has accelerated in recent years with the impact of rising oil prices, algae have started to be seen as a promising energy source. Despite being successful in laboratory research, pilot, and small-scale experiments, also called third-generation biofuel technologies and aiming to use many algae species in nature as an energy source, the desired yield cannot be obtained if ideal processes cannot be created in large-scale local productions. In general, algae may contain about 15-77% fat although the volume varies by species. Compared to other oil plants, their high oil content and growth efficiency make algae attractive for biodiesel and biogas production. The production of these fuels from algae has the potential to respond to the increasing global energy need and, in part, to contribute to the prevention of global warming by converting more than enough carbon dioxide in the atmosphere into efficient products through photosynthesis.

Keywords: Algal biodiesel, Chemical Characterization, Environmental issues, Oil quality.

INTRODUCTION

One of the advantages of using algae as raw materials for biofuels is that different types of fuels can be produced through it. In addition to biodiesel and biogas, algae have properties that can meet our needs for ethanol, bio-jet fuel, bio-gasoline, or other fuel. Biodiesel is a diesel fuel derived from plant or animal lipids (oils or fats). Studies show that some algae species contain more than 80% of their total dry weight fat. Algae cells have large-scale biomass production capacities, as they are grown in an aqueous suspension medium in pools and photobioreactors with water, CO_2 and dissolved nutrients. Fats produced from

^{*} Correspondence author Cemil Koyunoğlu: Energy Systems Engineering Department, Engineering Faculty, Yalova University, Yalova, Turkey; Tel: +902268155378; E-mail: cemil.koyunoglu@yalova.edu.tr

74 Recent Advances in Biotechnology, Vol. 6

algae can be converted into biodiesel for later use in automobiles. In Fig. (1), biodiesel and various biofuels are obtained as a result of the extraction of oil from algae that was established next to the power plant and grown by using wastewater such as agricultural or sewage.

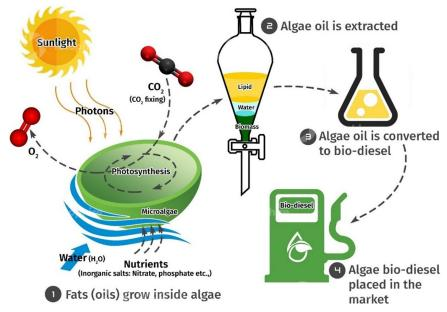


Fig. (1). Flowchart for biotechnology [1].

ALGAE OIL AND ITS PROPERTIES

Due to the quality and quantity of oil produced from algae; the nutrients in the environment vary depending on CO_2 , water, light intensity, pH, and temperature. Minerals and vitamins, which are very useful for health, are high in algae oil. Algae oil, which is mostly preferred in the cosmetics industry, is also useful for general health. Algae oil is very effective in the study of thyroids, regeneration of tissues, and acceleration of metabolism. The usage area of moss oil is extensive. However, it is generally preferred for body's beauty. The reason is that the minerals and vitamins contained in algae oil meet the body's needs. Also, as a result of the rapid consumption of fossil fuels in recent years, the pollution of the atmosphere at the same speed and the increase of the effects of greenhouse gases have increased the demand for alternative energy sources. As a result of the studies, the idea that algae oil will be an alternative source of fossil fuels has been strengthened. In addition, fuels such as biodiesel, bio-jet fuel, bio-gasoline, biobutanol, bioethanol, and methane were obtained from algae oils, and it was determined that their fuel properties are suitable (Table 1) [2].

Algal Biodiesel

Biodiesel and Ethanol	Policies	Country
Obligation by 2030 (% energy), 30% biofuel supply	-	Finland
5% ethanol	5% ethanol To produce ethanol approved feedstocks, biofuels' policy expands	
25% biodiesel (%vol.) by 2036 and 32% ethanol	-	Thailand
10% biodiesel, 12% ethanol (%vol.)	-	Argentina
10% renewable energy by 2020 (T) in transport with 7% for conventional biofuels (% energy)		
Low carbon Fuel Standard in Oregon and California	by 2022 136 billion L.	USA
10% biodiesel (%vol.) and 27% ethanol	27% ethanol RenovaBio signed into law, by 2028 10% GHG reduction	
10% ethanol (%vol.)	To extend nationwide distribution in 2020, 10% ethanol was mandated	China

Some properties are analyzed before algae oil is converted to biodiesel. In the analyses made, it has been determined that algae oil has high acid value, viscosity, and density values and partially contains water. To reduce the water content of algae oil, the sample oil is first passed through a filter. Then, it is taken to a beaker and subjected to preheating by mixing it with a magnetic stirrer for 2 hours at a temperature over 100 °C (at 110 °C), which is the boiling point of the water. After the preheating process, the oil is rested in a suitable environment and then the acid value, viscosity, density, and water content parameters are analyzed again. In Table **2**, some properties of the moss oil used in biodiesel production before and after pretreatment are given [2].

Properties	Unit	Algae Oil	Pretreated Algae Oil
Density (at 15 °C)	kg/m ³	915	913
Kinematic viscosity (40 °C)	mm²/s	35,6	32,4
Acidity value	mg KOH/g	0,28	0,22
Water content	ppm	734,7	220

When Table 2 is examined, it is seen that there is a significant decrease in the water content, especially after the seaweed oil has been subjected to a preheating and filtering process. The viscosity of algae oil appears to be too high to be used

CHAPTER 6

Microbial Fuel Cells (MFCs) Technology

Mesut Yılmazoğlu^{1,*}

¹ Chemical Engineering Department, Engineering Faculty, Yalova University, 77100 Yalova, Turkey

Abstract: The purpose of this book chapter is to provide general information regarding microbial fuel cell (MFC) systems, an important type of fuel cell of environmentally friendly energy conversion systems as an alternative to fossil fuel technologies. Besides, it is one of the main motivations of this study to include the academic literature on microbial fuel cells, which is a very popular field of study in recent years. In this context, the history, principles, and different approaches of MFCs are discussed. After that, the materials (anode, cathode, membrane, *etc.*) that make up the system are examined. Finally, different types of microbial fuel cells that can be varied by material design are discussed and presented.

Keywords: Energy, MFC materials, Microbial fuel cell, Single-chamber MFC, Two-chamber MFC.

INTRODUCTION

The fuel cell is a clean, high-efficiency energy technology that does not remove waste materials that cause environmental pollution. Fuel cells are devices that continuously convert the chemical energy of a fuel (hydrogen-rich gas mixture from hydrogen) and an oxidizer (oxygen of air) into electricity and heat form. In other words, it is an electrochemical structure (galvanic cell) that converts the free energy of a chemical reaction into electrical energy. The fuel cell has a high fuel conversion efficiency ranging from 40% to 70%, depending on the thermal value of the fuel [1].

Fuel cells are similar to accumulators or batteries. Both convert chemical energy directly into electricity. It is stored in the accumulator before the use of chemical energy, while the fuel cell can generate electricity as long as energy is supplied from external sources. The principle of operation of fuel cells is the chemical reaction, which is the opposite of water electrolysis. In a fuel cell, gaseous fuels

^{*} Correspondence author Mesut Yılmazoğlu: Chemical Engineering Department, Engineering Faculty, Yalova University, 77100 Yalova, Turkey; Tel: +902268155399; E-mail: mesut.yilmazoglu@yalova.edu.tr

Microbial Fuel Cells Technology

(hydrogen) are sent by the anode and oxidizing gases (oxygen) by the cathode. Oxidation reactions at the anode occur at the cathode and reduction reactions occur at the cathode. As a result of the total reaction, water and heat are produced as a product [2]. In the electrolysis reaction, when a direct current is applied to the water, it decomposes in proportional volumes to oxygen and hydrogen. Since electric energy is decomposed into water components when applied, it is taken logically if the process is arranged in the opposite direction, that is when water and heat are obtained as a result of the reaction of oxygen and hydrogen [1 - 3].

Instead of pure hydrogen, hydrocarbons can be used in the fuel cell. However, it is not preferred because it reduces efficiency. The general display of a typical fuel cell is shown in Fig. (1).

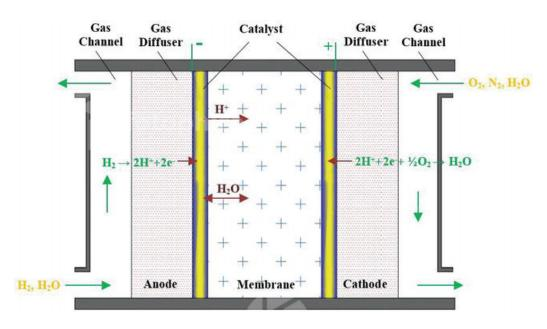


Fig. (1). A typical PEM (Polymer electrolyte membrane) fuel cell [4, 5].

Considering that fossil fuels are consumed day by day, it is necessary to find and use alternative energy sources. Therefore, electrical energy production from renewable energy sources is the most preferred method. Recently, the most emphasized alternative energy source is Microbial Fuel Cells (MFCs). The principle of the MFC, in its purest form, is to convert chemical energy contained in organic waste into electrical energy with the help of microorganisms.

Microbial Fuel Cells (MFCs)

Electric energy production from microorganisms was not a new idea but was first introduced by Botanical professor MC Potter at Durham University in 1911. In this study, he stated that electricity production is the result of the activities of microorganisms, and the electrical effect is affected by temperature, food source, and the number of active microorganisms available. In the study, it was reported between the maximum of 0.3-0.5 V electricity generation. Assuming that people will meet their energy needs from such systems in the future, he established a single microbial fuel cell but did not have a broad knowledge of bacterial metabolism [6].

No significant work has been carried out until the early 1980s. During this time, with the realization that electricity is a significant power source, Young *et al.* (1966), using intensive studies on MFC, used microorganisms for the production and removal of electrochemical products. As a result, they made three types of biochemical fuel cells [7]. In the late 1980s, Benotto proposed the reduction and oxidation process that takes place in microorganisms, which is still valid today with many studies [8].

In 2004, the relationship between electricity generation and wastewater treatment was demonstrated using MFCs, and it was shown that domestic wastewater could be treated at the application scale when generating electrical energy. A first lab-scale MFC prototype was developed by Bruce Logan and showed that when bacteria are fed with microbial nutrients, such as glucose acetate, or organic compounds in wastewater, energy is produced [9].

MFC technology is a promising sustainable energy source that can use organic materials, and generate electrical energy, recently through microorganisms [10, 11]. One of the reasons why MFC systems are regarded as renewable energy sources is that they are carbon-neutral, that is, they release only stable carbon into the atmosphere as a result of oxidation of organic materials [12]. MFC can also be considered an electrochemical hybrid system because they are a system that combines microbial and electrochemical processes [10]. In short, MFCs are bioelectrochemical reactors that convert chemical energy in organic compounds into electrical energy through catabolic reactions of microorganisms under anaerobic conditions. In MFC, dissolved organic materials are converted into electrical energy by bioelectrochemical means, that is, by the catalytic reaction of microorganisms [13].

In a study, Varol and Uğurlu (2016) investigated the use of *Spirulina platensis*, a blue-green alga, as a renewable energy source in discrete and semi-discrete systems. In intermittent studies, by reducing 89-93% of volatile solids, a solids

Algae Cultivation in Different Systems

Fevzi Yaşar^{1,*}

¹ Chemistry and Chemical Process Technology Department, Vocational School of Technical Sciences, Batman University, 72100 Batman, Turkey

Abstract: Since algae are simple organisms that contain chlorophyll, they can be found anywhere on earth where they can use light for photosynthesis. Although pool-type open systems are generally used, closed photobioreactors are also used in the cultivation of algae. The low investment and operating costs of the outdoor pools made the system preferable in the industry. However, the difficulty of controlling the production conditions and the risk of contamination appears as the disadvantages of the system. It is necessary to compare fundamental aspects such as effective use of light in large-scale culture systems, temperature, hydrodynamic balance in algae culture, and maintaining the continuity of the culture. The ideal growth of each algae species takes place in culture media with its specific conditions. For example, Spirulina grows best at high pH and bicarbonate concentration, Chlorella in nutrient-rich media, and Dunaliella salina at very high salinity.

Keywords: Fuel from Algae oil, Photobioreactor, Open-closed pond systems.

INTRODUCTION

Microalgae absorb solar energy under phototrophic growth conditions. Microalgae absorb carbon dioxide from nutrients in aquatic life and the air. The most important factor affecting microalgae's production efficiency is reactor selection. Outdoor pools are systems that require large areas and are used in industrial activities due to the low capital and investment cost. Temperature control in these systems is difficult due to seasonal and daily fluctuations. Fluctuations in temperature, poor light intensity, dissolved oxygen concentration, and the effect of pH can limit the growth parameters of microalgae. With low biomass productivity (0.1-1.5 g/L), the formation of unwanted species and operational weakness make system control difficult.

^{*} Correspondence author Fevzi Yaşar: Chemistry and Chemical Process Technology Department, Vocational School of Technical Sciences, Batman University, 72100 Batman, Turkey; E-mail: fevzi.yasar@batman.edu.tr

114 Recent Advances in Biotechnology, Vol. 6

Open systems consist of different structures such as large and shallow circular pools, algae pools. Circular and agitated ponds revolving around the central shaft are the earliest known algae growing tanks. These systems are designed to be 10.000 m² due to the difficulty of constructing the larger mixer.

The most common system used for microalgae production is algae ponds. These systems are designed in the form of oval-shaped and closed-loop circulation channels, in the range of 0.2-0.5 meters, to be mixed with an impeller to ensure homogeneity. Algae ponds can be made of fiberglass, concrete, or membranes.

Chlorella and spirulina are the most commonly grown microalgae species in open systems. When considering microalgae cultivation in open systems, many parameters such as land cost, the biology of microalgae, nutrients and water in the system, final product to be formed and local climatic conditions should be considered [1, 2].

OPEN POND SYSTEMS

Production in the open system is completely open to nature, depending on the climatic conditions of the region where the product is made. Open systems are shallow open-channel raceway pool systems where the water depth is not less than 15cm and not more than 25cm; circulation is provided by paddle mixers [1, 2]. In the production of the open-air system, factors such as temperature, lighting, evaporation, and water loss cannot be intervened. Nutrients such as nitrogen, phosphorus, and carbon can be partially controlled. The amount of carbon can be determined by measuring the acidity of water. Due to disadvantages such as being impure (mixed with other species), being directly affected by external factors, and being unhygienic, the waste of Spirulina, which is produced in the open system, increases, and the productivity decreases. These negativities directly affect the production costs [1, 3]. In addition, labor costs in the production in open systems are quite high. The main reason for the use of open systems is that the initial establishment costs are quite low, the seasonal cycle can be caught, the production can be started quickly, and the product can be purchased early. In addition, such production systems are preferred and made in hot regions where seasonal values do not change much, water is abundant, production will not be affected much [4, 5]. The quality standard of the product obtained as a result of the products made in open systems varies according to the seasonal conditions and differences of the day [1, 6, 7]. This brings together more than one quality classification. As a result of this classification, the usage area of the product changes. Therefore, the value decreases depending on the quality class of the product [8]. The yield of the products made in the open system is not certain and varies in a wide range [9]. This creates uncertainty in the production. In order to eliminate these negativities

Algae Cultivation

Recent Advances in Biotechnology, Vol. 6 115

and reduce risks, the number of production pools and systems in open systems is increased (Fig. 1). Parallel to this increase, personnel, energy, land, and consumption expenses also increase [10, 11]. Another important factor in Spirulina production in open systems is that the ponds are open to poultry, reptiles, amphibians, rodents, and other regional wildlife species and visitors. The biggest problem that cannot be dealt with in open-type production systems is flies and aquatic insects, and their destruction and removal are carried out with pesticides. The use of pesticides also creates a toxic effect. It is not as easy as it seems to eliminate this toxicity. The use of such chemicals and drugs causes significant losses in products to be used as human food but also poses some risks. At this point, the point to be considered is that the product to be offered for human consumption should first of all be purified from bacteria that cause disease and transmitted to animals and possibly toxic substances that have been used. This purification process brings additional workmanship and chemical applications to the product. In these applications, it causes various concerns in terms of consumability, as well as spoiling the quality, organic structure, and naturalness of the product [7, 12 - 15].



Fig. (1). Algae production in pools and ponds.

Use of Microbial Fuel Cells (MFCs) in Food Industry Wastewater Treatment

Mesut Yılmazoğlu^{1,*}

¹ Chemical Engineering Department, Engineering Faculty, Yalova University, 77100 Yalova, Turkey

Abstract: Since MFC degrades simple carbohydrates *i.e.* glucose, acetate, and butyrate, and countless organic substances such as pig wastewater, domestic wastewater, and manure sludge waste, the biochemical energy generated by the catalytic reactions of microorganisms and converts the waste produced into energy. It promises a sustainable wastewater treatment to balance the operating cost. This chapter is a review of the advantages of microbial fuel cell treatment of food industry wastewater, which creates high organic pollution in the industrial field.

Keywords: Food industry wastewater, Industrial wastewater treatment, Microbial fuel cell.

INTRODUCTION

Rivers, groundwater strata, and groundwater are particularly contaminated by humanitarian actions such as energy and food production. This pollution occurs when large amounts of foreign and harmful substances or substances that cannot be removed by natural cleaning are mixed into water, and this mixing makes the water unusable. More than 10 million children die before their 5th birthday each year. Four million of these children die before turning a month old and 2 million from diarrhea. This current situation necessitates the purification of water from pathogens for its sustainable use. Today, 300-500 million tons of heavy metals, solvents, toxic waste, and other waste materials accumulate every year due to industrial activities. Others break down to form non-toxic compounds. Industries based on organic raw materials such as the food production industry are the sectors that contribute the most to the organic pollution problem. The food industry in developing countries produces more than 50% of organic water pollutants. The water supply, sewerage, and wastewater systems require energy

* Correspondence author Mesut Yılmazoğlu: Chemical Engineering Department, Engineering Faculty, Yalova University, 77100 Yalova, Turkey; Tel: +902268155399; E-mail: mesut.yilmazoglu@yalova.edu.tr

for the extraction, distribution, collection, treatment, and disposal of water. Traditionally, water supply systems rely on surface water resources, large distribution systems, and the mixing of treated wastewater. Today, additional energy input is needed to meet the increasing water demand and to protect human and environmental health [1].

It is known from the literature and managerial experiences that 25-40% of the operating costs in a conventional wastewater treatment plant result from energy consumption. This value varies between approximately 0.2-2.1 kW-hour per m³ of treated wastewater. Typically, in a conventional wastewater treatment plant, the main contributors to energy consumption are mixed fluid aeration (55-70%), primary and secondary settling by sludge pumping (15.6%), and sludge dewatering (7%) [2].

Today, by using microbial fuel cells for the treatment of wastewater with limited use for biogas production with high concentrations of nitrogen and sulfur, the wastewater treatment will be carried out under anaerobic conditions, while electrical energy will be obtained directly. The system, which can be operated with high loading rates under anaerobic conditions, will be treated without ventilation, which corresponds to almost half of the energy needed for the treatment, as mentioned above, and electrical energy will be obtained directly from the chemical energy stored in organic matter. As there is only CO_2 output as a result of wastewater treatment, there is no need for an additional gas treatment unit [3].

COMPONENTS OF MFC

Many different types of MFC reactors have been used in studies carried out so far.; These are generally two-compartment, H-type MFC reactors, U-tube MFC reactors, tubeless MFC reactors, sediment-type MFC reactors, and single-compartment MFC. The H-type MFC reactor consists of two flasks, usually in the form of an H, combined with a tube containing a membrane that separates the anode and cathode from each other. Separators are usually in the form of a cation exchange membrane or salt bridge such as Nafion or Ultrex. The point that should be taken into consideration in designs is that the membrane allows protons to pass while not allowing the passage of food or the electron acceptor in the cathode compartment. Accordingly, MFC; consists of anode, cathode, and selectively permeable proton exchange membrane [4].

Anode Cell

An anode material should be: biocompatible, suitable mechanical strength, low internal resistance, high conductivity, high surface area, porosity, non-corrosive,

non-clogging by bacteria, cheap, easily manufactured, chemically inert, and scalable in larger sizes. The most important of these features is that it must have electrical conductivity, unlike other biofilm reactors. Also, the bacteria must be able to attach to the material and provide a good electrical connection. There are many anode materials used in MFCs. Materials such as plain graphite, graphite plate, carbon paper felt or foam, mesh vitreous carbon (RVC), graphite granules, graphite rods, graphite fibers, graphite fiber brushes, and anode due to their stability, high conductivity, and high specific surface area in a microbial graft mixture are being used [5, 6].

The use of carbon-based electrodes has long been proven and enabled the production of carbon in a large number of analytical and industrial applications due to its high efficiency in heterogeneous electron transfer kinetics [5, 6].

Cathode Cell

The cathode material is another factor that limits power generation in MFCs and significantly affects performance. Different cathode materials were used in the studies according to the reactor and wastewater type. In addition to the use of graphite-based materials, it can also be used as an anode electrode [9]. In the cathode section; A three-phase reaction occurs: solid (cathode electrode), gas (electrons, protons, and all of the oxygen), and liquid (catholyte). Ferricyanide $[Fe(CN)_6]$ has a very popular use as an experimental electron acceptor in MFC systems due to its good performance. Oxygen is the most suitable electron acceptor for MFC due to its high oxidation potential, low cost, sustainability, and no chemical waste generation [3, 7 - 9].

PROTON SELECTIVE MEMBRANE

MFCs are divided into two according to the presence of membrane in MFCs. The presence of the membrane is not mandatory [3].

Proton conductive membranes are MFC components that physically separate the anode and cathode compartments and allow the passage of protons to the cathode to generate electrical current, and ensure that the mixtures in the cathode and anode compartments do not mix. These membranes must be permeable to allow proton passage from the anode to cathode. The most widely used membrane type in proton selective systems is the Nafion membrane [3].

ELECTRICTY FORMATION IN MFCS

Obtaining electrical energy from an MFC is possible only if the reaction taking place is thermodynamically suitable. The total cell electromotive force of the

CHAPTER 9

Development of Algae Oil Production With Ecological Engineering

Cemil Koyunoğlu^{1,2,*} and Hüseyin Karaca³

¹ Energy Systems Engineering Department, Faculty of Engineering, Yalova University, Yalova, Turkey

² Fuel Oil Analysis Laboratory, Yalova University Central Research Laboratory, Yalova University, Yalova, Turkey

³ Chemical Engineering Department, Faculty of Engineering, Inonu University, Malatya, Turkey

Abstract: It is well known that the use of algae-based fuels is not widespread as they do not meet the necessary fuel standards. The amount of oil products obtained from traditional biomass sources exceeds that obtained from algae. However, ecology can provide more assistance in increasing the current efficiency of oil production from algae. Depending on the species, effective results can be obtained through the production of fatty acids and biofuels. The amount of fuel produced by a single species should be weighted against the amount of oil produced by a combination of species. The presence of genetic diversity, particularly in two types of algae mixtures, is unavoidable in order to improve the quality of fuel produced. The lipid obtained under genetically diverse population is highlighted in this study.

Keywords: Biodiesel quality, Ecological science, Fatty acid, Genetic diversity, Mixed algae.

INTRODUCTION

Humans, like all living things, require energy. As a result, humans have changed their lifestyles for years in search of energy resources, waged wars, and even changed their industries based on energy production. The most significant advantage of algae over traditional biomass sources is that they can be grown ubiquitously and it is relatively easy to separate the fatty acids produced from the biomass. The fatty acid methyl ester is a well-known product during the esterification process of fatty acids extracted from algae biomass. The different

* Correspondence author Cemil Koyunoğlu: Energy Systems Engineering Department, Faculty of Engineering, Yalova University, Yalova, Turkey; Tel: +90 226 8155378; E-mail: cemil.koyunoglu@yalova.edu.tr

types of acid compositions and fatty acids determine the quality of algae biomass. Innovative technologies, such as the hydrothermal liquefaction method, can be used to determine the conversion efficiency of wet algae biomass to crude oil [1].

The fact that the biomass with a fat-to-acid ratio is generally low in the whole mass is a significant bottleneck. The primary reason for this is that living organisms consume energy and store some products while producing fatty acids.

Using genetic engineering technologies, more than one algal strain can improve both the quality and quantity of biofuel produced. Such genetic manipulations can also reduce the increasing cost and constraints in fatty acid production.

FINDINGS

A scenario for oil production by mixed algae is depicted in Fig. (1) [2], showing the life cycle greenhouse gas emissions for biofuels produced from algae cultures grown with treated wastewater. Carbon emissions are due to the use of electricity when the water is pumped out of the system after the algae have grown. The high concentration of algae biomass is an important outcome of this life cycle study. In other words, mixed algae harvest more efficiently. It has been determined that an environment with minimal chemical inputs during algae cultivation without the use of electricity can only be produced under conditions such as precipitation and clumping. However, the cultivation of algae in a large precipitation tank will cost additional infrastructure. However, the carbon emission effect of this setup on the cost was not considered such as the cost of dewatering (*i.e.*, $50.2 \text{ g CO}_2 \text{ eq/MJ}$). Drying was thought to be accomplished through centrifugation and heating. The steam of coal plants can be used for heating. The sunlight can also be used to dry the algae. However, considering the intensity of the sunlight during the time of processing, such drying should be weighed against time and space. Improving the tools such as pumps, and centrifuges has a significant impact on system cost [2]. When three different algae species were combined and supplemented with 5% $MgCl_2$, $ZnCl_2$ and NaH_2PO_3 for fuel production the oil production increased by 6.3%, 16.2%, and 0.71%, respectively [3].

The importance of algae mixtures for the production of high oil content was also emphasized in other studies. Bio-oil produced by mixing 15 different algae species can be converted into biodiesel at 60% efficiency and while 96% of nutrient removal was also achieved [4]. In addition, another study showed the increased yield of methane by mixed algae in household waste using biogas technology [5]. A study using CO₂ conversion of *Chlorella vulgaris* and *Scenedesmus obliquus* species to be 14.9% and 13.85% when CO₂ feeding rates were 140.91 and 129.82 mg/L per day, respectively. The same study found that

Ecological Engineering

the mixture of *Scenedesmus obliquus* and *Chlorella pyrenoidosa* has the greatest potential (biomass production up to 20%, CO₂ conversion at 10%) for biomass production and CO₂ conversion compared to other species. In conclusion, it is predicted that liquefaction is an ideal technology for the production of fuel from algae [6]. The rate of lipid removal was shown to increase ten-fold at a temperature range of 80–140 °C for 12 minutes using the hydrothermal wave process and mixed algae cultures combined with an alternative electroflotation method produced the best algae-growing environment [7].

Effluent cultivated algae / whole cell pyrolysis

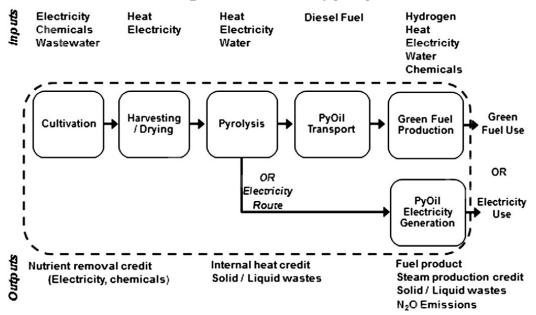


Fig. (1). The stages envisioned during an algae fuel production [2].

CONCLUSION

The evaluation of algae-based biofuel in terms of environmental engineering is summarized below.

- 1. C16-C18 methyl esters of algal lipid are easily and quickly decomposed and dissolved.
- 2. The biofuel is biodegradable and non-toxic as 99.6% of the biodiesel derived from canola was decomposed in about 21 days.
- 3. The biofuel is environmentally friendly and is a renewable energy source, and it can be produced using local resources.
- 4. Unlike diesel, biofuel does not contribute to the accumulation of CO_2 in the

Microalgae Culture

Oya Işık^{1,*} and Leyla Uslu¹

¹ Marine Biology Department, Fisheries Faculty, Cukurova University, 01330 Adana, Turkey

Abstract: Energy is becoming one of the most expensive production inputs nowadays. Energy reserves are starting to run out and their polluting effects have been seen around the world. Therefore, there is an urgent need for renewable energy sources instead of fossil fuels. One of these energy sources is algae biomass, which is seen as promising for biofuel production.

Keywords: Algae Biomass, Biodiesel, Lipid Production, Microalgal Biotechnology.

INTRODUCTION

Algae are aquatic, using solar energy, oxygen-producing photosynthetic autotrophs that are unicellular, colonial, or are constructed of filaments or composed of simple tissues [1]. Microalgae contain valuable metabolites which can be utilized in biofuels, health supplements, pharmaceuticals, and cosmetics [2]. They also have applications in wastewater treatment and atmospheric CO_2 mitigation. Microalgae produce a wide range of bioproducts, including polysaccharides, lipids, pigments, proteins, vitamins, and bioactive compounds [3]. The interest in microalgae as a renewable and sustainable feedstock for biofuel production has inspired a new focus in biorefinery. Growth enhancement techniques and genetic engineering may be used to improve their potential as a future source of renewable bioproducts. First, the cultivation of microalgae does not need much land as compared to that of *terraneous* plants [4] and biodiesel produced from microalgae will not compromise the production of food and other products derived from crops. Second, microalgae grow extremely rapidly and many algal species are rich in oils [5]. Today, studies conducted in many countries to increase the production of microalgal oil are aimed at obtaining high amounts of oil with biomass efficiency, and success is being achieved in cost

^{*} Correspondence author Oya Işık: Marine Biology Department, Fisheries Faculty, Cukurova University, 01330 Adana, Turkey; Tel: +90 5322617942; Fax: +90 3223386439; E-mail: oyaisik@cu.edu.tr

Işık and Uslu

analysis studies. In recent years, the use of microalgal biomass to obtain biofuel has become increasingly important [6]. The properties of biodiesel obtained from microalgae seem to be similar to those obtained from oilseed crops and fossil fuels. However, biodiesel from microalgae is considered to be an environmentally friendly and sustainable fuel for the future [7]. Unfortunately, the cost associated with producing biodiesel from microalgae is relatively high; therefore, the question rises as to why are microalgae a source of biomass? Microalgae are considered to be the most efficient biological system using solar energy and inorganic compounds for the production of organic compounds via photosynthesis. Algae are plants that have a simple reproductive system, do not have vascular bundles, and the entire biomass can be harvested and utilized. a. Algae are considered to be a very efficient biological system for harvesting solar energy for the production of organic compounds *via* the photosynthetic process. **b.** Algae are non-vascular plants, lacking (usually) complex reproductive organs, making the entire biomass available for harvest and use. c. Many species of algae can be cultivated to produce commercially-valuable compounds, such as proteins, carbohydrates, lipids, and pigments [8]. d. Algae are microorganisms having a simple cell division cycle, enabling them to complete their cell cycle within a few hours and can be made a genetic selection and strain screening relatively quick and easy. They also undergo much rapid growth and production processes than other crops. e. Infertile soils where land cultivation cannot be done can be utilized for microalgae production using seawater or brackish water. f. With microalgae production in shallow ponds, protein, and other metabolites can be obtained without concreting the soil, and algae production can be carried out in different models, from simple systems to fully automatic systems, depending on the degree of use of technology [9]. Pawar [10] reports that autotrophic cultivation of microalgae can offer a reliable solution for future energy security in addition to sequestration of carbon dioxide (CO_2). However, the economics of the biodiesel production process mainly depends on the capital as well as operating costs of the photobioreactors (PBRs) and dewatering units which are the major hurdle in the successful implementation of the algal biofuel mission. The laboratory studies have revealed important aspects of microalgae growth kinetics under various conditions and the data can be used as a basis to design an optimal largescale process. The growth of microalgae in the PBR depends on various factors, and the complete process is complex and needs complete monitoring of pH, gas sparging time, dissolved oxygen (O_2) level, biomass concentration, the temperature of the culture media, and so on. The role of nutrient media (composition and micronutrients) also plays a crucial role in determining maximum growth. Microalgae production in ponds, and open system, has both advantages and disadvantages compared to production in closed systems, tubular or panel photobioreactors (PBR).

CULTIVATION OF ALGAE IN PONDS

Constructing ponds for microalgae production can be considered cheaper than building closed systems; production costs may vary according to countries and raw material. It is important that the inner surface of the pond is smooth and easy to clean, and that there are no areas where there is no aeration in the pools. Another important issue is that there is no toxic substance released from the inner surface of the pond to the water.

The biggest advantage of these open ponds (Fig. 1) is their simplicity, resulting in low production costs and low operating costs [11]. With paddlewheels providing the flow, algae are kept suspended in the water and are circulated back to the surface on a regular frequency. The ponds are usually kept shallow because the algae need to be exposed to sunlight, and sunlight can only penetrate the pond water to a limited depth [12].



Fig. (1). Algae ponds in Cukurova University.

CHAPTER 11

Different Species of Algae

Cemil Koyunoğlu^{1,*} and Hüseyin Karaca²

¹ Energy Systems Engineering Department, Engineering Faculty, Yalova University, Yalova, Turkey

² Chemical Engineering Department, Engineering Faculty, Inonu University, Malatya, Turkey

Abstract: The oil yield of many microalgae species varies. Therefore, the selection of algae species is important. Features that are effective in selecting the appropriate species for algae production are growth and productivity, minimum contamination, and easy harvesting. However, the percentages of carbohydrate, fat, and protein in the structure of algae provide preliminary information about the oil yield to be obtained from that algae species.

Keywords: Algae types, Biofuel production, Macro-algae.

INTRODUCTION

In 1969, Whittaker classified blue-green algae into 5 different kingdoms, which is applicable till date. Algae are from the monera kingdom. Cyanophyta species belong to the Eubacteria kingdom in the Procaryota group in the triple classification system. Cyanophyceae species are morphologically divided into four orders. These are:

- 1: Chroococcales
- 2: Oscillatoriales
- 3: Nostocales
- 4: Stigonematales.

In the following sections, information about the parameters to be considered in determining algae species and the general classification of algae species are given.

^{*} Correspondence author Cemil Koyunoğlu: Energy Systems Engineering Department, Engineering Faculty, Yalova University, Yalova, Turkey; Tel: +902268155378; E-mail: cemil.koyunoglu@yalova.edu.tr

KEY FEATURES FOR DETERMINING ALG SPECIES

Generally, when determining algae species, physical determinations are made of the places where they are collected. These are the sea, ocean, river, *etc.*, along with the properties of water. Major parameters include pH, temperature, electrical conductivity, light transmittance, dissolved oxygen, and salinity.

Temperature

Different species live at different temperature values. Temperature, seasons, geographic location, water area, depth of water affect the absorbed solar energy and the amount of molten material.

pН

It is vital in terms of the pH value in aquatic environments, which is between 6-10. The variety and density of blue-green algae increase at high pH (low alkaline environment). However, exceptionally, some species live in 4-4.5 pH. So, this value can be taken as a lower limit for blue-green algae. Living in low pH values, blue-green algae can be used as a competitive agent where nitrogen fixation is possible.

Dissolved Oxygen (mg/l)

The dissolved oxygen value in the water, which is directly related to the living creatures in the water, determines the quality of the water and the value of the amount of oxygen used by living things. The amount of oxygen dissolved in water is determined by salinity, water temperature, and biological factors occurring in water.

Electrical Conductivity (µS/cm)

1 cm³ of the solution at 25 °C is the opposite of its resistance in ohms and its value is determined by solids dissolved in water.

Salinity (%)

Salinity is the amount of salt content dissolved in water. The total density of water content can also be expressed as salinity. pH and density change the salinity.

ALGAE SPECIES

Chroococcus turgidus

Cells can be easily distinguished by the large dark granules they contain (Fig. 1).

Koyunoğlu and Karaca

They are found as single cells, or often in groups of 2 to 4 cells, rarely 8 cells. Cells are round or ellipsoid-shaped. The unsheathed length is $8-32 \mu m$, and the sheathed is 13-25 μm . They live planktonically. They float freely in the body of water. Their gelatinous or mucous matrix sheath is colorless. Their colors are blue-green, yellowish, or olive green [1 - 87].

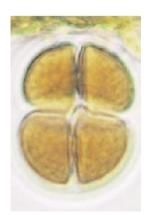


Fig. (1). Chroococcus turgidus (scaled with 10 µm) [88].

There are fuel recovery studies on this species [88, 89].

Chroococcus limneticus

It is generally in the form of a plate. Cells are free-floating and can be found in groups of 4-32. Cells are blue-green, olive green, or yellowish. It is 6-12 μ m without sheath, 8-14 μ m in size if it is sheathed, and is colorless (Fig. 2) [9, 20, 21, 30, 77, 82, 90 - 131]. There are fuel recovery studies on this species [93].



Fig. (2). Chroococcus limneticus (scaled with 10 µm) [132].

Lipid Production in Microalgae

Leyla Uslu^{1,*} and Oya Işık¹

¹ Marine Biology Department, Fisheries Faculty, Cukurova University, 01330 Adana, Turkey

Abstract: Microalgae, which are considered to be the living group that uses water and solar energy most effectively, have attracted the attention of researchers. Researches on efficient production of microalgae from starter cultures in the laboratory environment to outdoor ponds and photobioreactors continue in many countries. In addition to the known microalgae species, studies to search for new microalgae species that are rich in nutrient content and ease of production are ongoing. Of course, the researches also include more economical algae production studies. Algae and algae produced as larval food in aquaculture can be used as food support, as well as in the production of nutraceuticals and pharmaceuticals, like food coloring, soil fertilizer, and plant diseases. Algal oils and algal biomass have been gaining interest in renewable energy sources, especially in recent years, and studies in this area continue. The implementation of all these issues is based on well-known algal physiology and the realization of successful algae cultures.

Keywords: Algae Biomass, Biodiesel, Lipid Production, Microalgal Biotechnology.

INTRODUCTION

Energy is becoming one of the most expensive production inputs nowadays. Energy reserves are starting to run out and their polluting effects have been seen around the world. Therefore, there is an urgent need for renewable energies instead of fossil fuels. One of these energy sources is algae biomass, which is seen as promising for biofuel production.

Studies in microalgal biotechnology continue with modern biotechnology studies as well as traditional biotechnology studies. While genetic engineering researches are being carried out in microalgal lipid production, studies on the physiology of algae are also continuing. It is aimed to increase lipid production by creating

^{*} Correspondence author Leyla Uslu: Marine Biology Department, Fisheries Faculty, Cukurova University, 01330, Adana, Turkey; Tel: +905064567826; Fax: +90 3223386439; E-mail: oyaisik@cu.edu.tr

stress in algae cells with different stress sources. Generally, with nitrogen deficiency in the environment, lipid enhancement studies are carried out in algal biomass.

Biodiesel can be produced from oils or lipids obtained from a variety of sources. Triglycerides, the major form of dietary lipid in fats and oils, are considered to be the main component essential for the production of biodiesel. The commonly used sources of fats for the production of biodiesel include pure vegetable oil, animal fats, and waste cooking oils. However, recently microalgae have been considered to be a potential source for biodiesel production because they can be harvested daily. Microalgae can multiply rapidly by dividing and can often grow over a wide temperature range and the oil content they produce can be very high (up to 80% of the dry weight) when compared to other traditional feedstocks.

Algae can be cultured in non-agricultural land, with high photosynthetic activity, harvested throughout the year with high biomass production. High lipid from algae is possible by reducing some elements of growth conditions from the nutrient medium. It is known that different nutrient sources and concentrations affect the growth and physiology of microalgae cells [1]. When nitrogen in the environment is reduced, lipid content increases while the amount of biomass decreases [2]. Production of protein is favored during periods of nitrogen sufficiency with limited carbohydrate synthesis; carbohydrates accumulate and protein production decreases whereas lipids usually increase [3, 4].

Our aim in our studies on microalgal lipids for more than ten years has been to carry out research to provide biomass with high lipid content for biodiesel that countries will need in the near or distant future.

We first carried out our studies to increase the microalgal lipid content in the laboratory conditions, then we tried the best results we achieved in outdoor photobioreactors and ponds.

The effect of nitrogen deficiency on the growth and lipid content of microalga *Isochrysis affinis galbana* in two photobioreactors was studied at the algal biotechnology outdoor unit. In this study, *Isochrysis affinis galbana* were cultured in two reactors: flat panel photobioreactors with different light paths (1, 3, 5, 7, and 10 cm) and tubular photobioreactors, with 50% nitrogen reduction and 20% inoculation densities. Biomass, lipid, and protein ratios were determined. The highest lipid content of 33.13% was obtained from *I. aff. galbana* with 12.11% protein in flat panel photobioreactors with 50% nitrogen reduction and 10 cm light path, and a 0.991 gL⁻¹ biomass rate was obtained (Figs. **1** and **2**). The highest optical density was found in the 10 cm light path flat panel photobioreactor with a 50% nitrogen reduction [5].

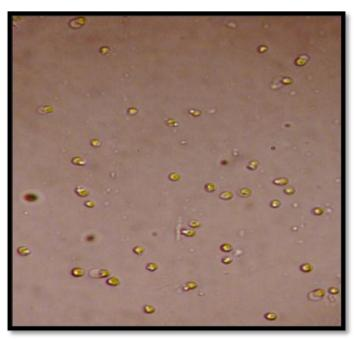


Fig. (1). Microalga Isochrysis affinis galbana (x40).



Fig. (2). Isochrysis aff. galbana cultures in tubular and flat-panel photobioreactors.

In the other study, we carried out, the effect of nitrogen limitation on the cell density, biomass, chlorophyll *a*, total carotene, protein, and lipid content of microalga *Phaeodactylum tricornutum* (Bohlin), Bacillariophyceae, cultured in photobioreactors outdoor was investigated. *Phaeodactylum tricornutum* (Fig. **3**) was cultivated in an appropriate medium as the control group, at the same time, it was cultured in a medium in which nitrogen was reduced to 50%. At the end of the study, it was determined that 35.04% lipid with 0.980 ± 0.02 gL⁻¹ biomass and

CHAPTER 13

The Science of Catalysts in Algae Oil Production

Cemil Koyunoğlu^{1,2,*} and Hüseyin Karaca³

¹ Energy Systems Engineering Department, Engineering Faculty, Yalova University, Yalova, Turkey

² Central Research Laboratory, Fuel-oil analysis laboratory, Yalova University, Yalova, Turkey

³ Chemical Engineering Department, Engineering Faculty, Inonu University, Malatya, Turkey

Abstract: CO_2 , which is a gas produced as a result of combustion, has an important share in greenhouse gases such as SO_x , CO, and NO_x and causes global warming. As biodiesel produced from algae converts CO_2 within the biological carbon cycle, it accelerates the carbon cycle, as a result of which the greenhouse gas effect decreases. C16-C18 methyl esters in biodiesel whose degradability feature resembles dextrose (sugar) do not show any negative microbiological affect up to 10000 mg/L, they decompose rapidly in nature. 40% of diesel in water and 95% of biodiesel in 28 days can be degraded. In the production of biodiesel, catalysts that break the triglyceride bonds allow the esters to become free.

Keywords: Biocarbon cycle, Biodiesel production, Catalyst types, Greenhouse gases.

HOMOGEN CATALYSTS

Catalyst and reactant are present in the same phase in homogeneous reactions. They are in the form of base, acid, or liquid enzyme solutions. Generally, HCl and sulfuric acid (H_2SO_4) are used as homogeneous catalysts in the acidic transesterification reaction. Potassium hydroxide (KOH) and sodium hydroxide (NaOH) are used in the alkali transesterification reaction. Lipase enzyme in liquid form used in the transesterification reaction is a homogeneous enzyme catalyst. The temperature is high in the presence of acidic catalysts. The water in the environment negatively affects the reaction. The catalyst in the same homogeneous environment with glycerin is separated together, it cannot be recovered, and the water in the environment affects the reaction negatively. The temperature is high in the presence of acidic catalysts. The environment is strongly acidic because the equipment and materials used are resistant to pressure

^{*} Correspondence author Cemil Koyunoğlu: Energy Systems Engineering Department, Faculty of Engineering, Yalova University, Yalova, Turkey; Tel: +902268155378; E-mail: cemil.koyunoglu@yalova.edu.tr

Catalysts in Algae Oil Production

Recent Advances in Biotechnology, Vol. 6 289

and corrosion and must be made of expensive materials. Cost increases and creates danger for the user. A base catalyst is 4000 times faster than an acidic catalyst. Alkaline catalysts are less corrosive than acids. Free fatty acid and moisture content are the main criteria affecting basic transesterification. With the hydrolysis of oils, fatty acids become free in the presence of water. However, under these conditions, when esterification is not performed, free fatty acids cause the formation of soap by depleting the basic catalyst by the reaction. Free fatty acid content should be less than 4% in a basic catalyzed reaction. Homogeneous enzyme catalysts in liquid lipase form are used in transesterification reactions. Aqueous enzyme solutions with stabilizers such as benzoate prevent microbial growth such as sorbitol and glycerol. Homogeneous catalysts take place in more suitable reaction environments. Their selectivity is high. Some of the disadvantages of homogeneous catalysts can be overcome by using a heterogeneous catalyst. There are many studies on the algae to oil process using various homogenous catalysts [1 - 10]. Various basic homogeneous catalyst reactions are summarized in Figs. (1 - 7).

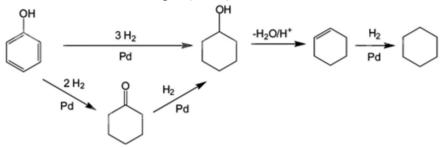


Fig. (1). Phenol hydrodeoxygenation over Pd/C catalyst [8].

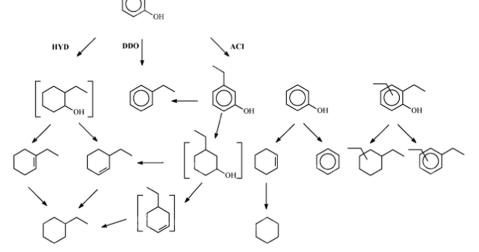


Fig. (2). 2-ethylphenol transformation over sulfided Mo-based catalysts [8].

Koyunoğlu and Karaca

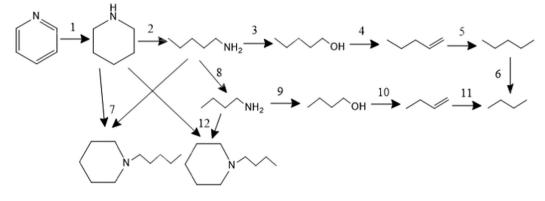


Fig. (3). Pyridine hydrodenitrogenation mechanism [8].

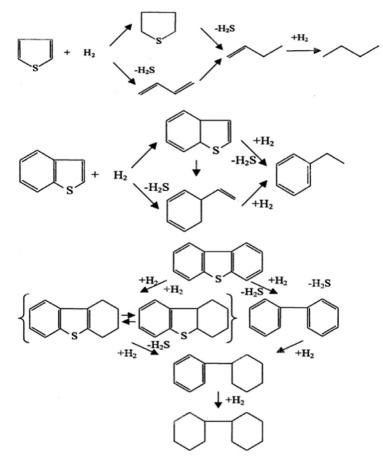


Fig. (4). Benzothiophene, thiophene, and dibenzothiophene desulfurization [8].

Economical Fundamentals for Algae to Fuel Technology

Cemil Koyunoğlu^{1,2,*}

¹ Energy Systems Engineering Department, Engineering Faculty, Cinarcik Road 5th km, 77200, Yalova University, Yalova, Turkey

² Fuel Oil Analysis Laboratory, Central Laboratory, Cinarcik Road 5th km, 77200, Yalova University, Yalova, Turkey

Abstract: This chapter provides basic economic information that readers will need during the operation phase before establishing any algae business. The subject has been reinforced with simple examples.

Keywords: Capital recovery factor, Engineering economy basics, Present value factor.

LIFETIME COST CALCULATION OF ASSETS

The lifetime cost of an asset is the analysis of the initial purchase, scrap, operating, labor, material, interest, insurance, depreciation, and tax costs of an investment (equipment, plant, and/or service) throughout its life. The reliability of the lifetime cost calculation of the asset also depends on the good evaluation of economic data and making healthy predictions for the future.

In order to calculate the cost of the product, economic factors such as what will be inflation in the future, how much interest and fuel costs will increase must be estimated close to the truth. The future cost depends on the estimated life of the investment as well as economic pressures and political decisions. As a result, the lifetime cost calculation is quantitative and just an estimate. The parameters required for its calculation usually depend on the structural theories and the skill and experience of decision-making mechanisms. For the lifetime cost calculation to be reliable, expert experience or literature should be consulted on this subject. Lifetime cost calculation is usually made on a uil basis. Definition of Present

^{*} Correspondence author Cemil Koyunoğlu: Energy Systems Engineering Department, Faculty of Engineering, Yalova University, Yalova, Turkey; Tel: +902268155378; E-mail: cemil.koyunoglu@yalova.edu.tr

Cemil Koyunoğlu

Value Factor and Capital Recovery Factor concepts is needed in calculating lifetime cost every year [1 - 17].

PRESENT VALUE FACTOR

Let's assume that you borrow 100 \$ with 25% interest per year. At the end of a year, the interest rate of 100 \$ becomes 25 \$. The sum of the debt and interest received is as follows:

 $100 \ge (1 + 0.25) = 125$

At the end of the second year, total debt will be

 $100 \ge (1 + 0.25) \ge (1 + 0.25) = 100 \ge (1 + 0.25)^2 = 156.25$

Total debt amount after n years (the value of 100 \$ after n years) would be

 $100 \ge (1 + 0.25)^n$

It can be calculated from the formula. Each year the total value of money increases by a factor of (1 + 0.25). If the annual interest rate is i, the total value TV (value of money over time) of money in n years with the present value of money PV would be,

$$TV = PV \times (1+i)^n$$
(1)

If n years after Equation 1, the present value of the money whose total value will be TV is PV then,

$$PV = TV / (1 + i)^n$$
 (2)

In other words, the value of the money whose present value will be ND decreases by (1 + i) -n factor for each past year. This factor is also called the Present Value Factor [1 - 17].

$$PVF = (1 + i)^{-n}$$
 (3)

CAPITAL RECOVERY FACTOR

Let's calculate how much money we can borrow with 25% interest, provided that we pay 100 \$ at the end of each year and pay the whole in 3 years. The present value of 100 \$ we will pay at the end of the first year would be,

100 / (1 + 0.25) = 80 \$

Fuel Technology

The present value of 100 \$ we will pay at the end of the second and third year, respectively would be,

 $100 / (1 + 0.25)^2 = 64$ \$

 $100 / (1 + 0.25)^3 = 51.2$ \$

In that case, the total money we can receive in 3 years, provided that we pay 100 \$ at the end of each year, is 80 + 64 + 51.2 = 195.2 \$.

The present value of the money we can receive with a maturity of n years provided that we pay the Annual interest rate (AIR) amount at the end of each year at the annual interest rate,

$$PV = AIR \sum_{m=1}^{n} \frac{1}{(1+i)^m}$$
(4)

This is the present value of the money received in n years, provided that they pay an equal AIR amount at the end of each year.

When

PV = AIR $\sum_{m=1}^{n} \frac{1}{(1+i)^m} = \frac{1-(1+i)^{-n}}{i}$ in this expression, its current value is PV the amount that is paid in n equal intervals

$$PV = AIR\left[\frac{i}{1 - (1+i)^{-n}}\right]$$
(5)

will be, the $\left[\frac{i}{1-(1+i)^{-n}}\right]$

The capital Recovery Factor in this expression is called the CRF.

$$GKF = i/1 - (1 + i)^{-n}$$
(6)

For the detailed explanation example -1 is given [18 - 36].

Example-1:

If we borrowed 100 \$ at equal intervals over 10 years with an annual interest of

Closing Remarks

Cemil Koyunoğlu^{1,2,*} and Hüseyin Karaca³

¹ Energy Systems Engineering Department, Engineering Faculty, Cinarcik Road 5th km, 77200, Yalova University, Yalova, Turkey

² Fuel Oil Analysis Laboratory, Central Laboratory, Cinarcik Road 5th km, 77200, Yalova University, Yalova, Turkey

³ Chemical Engineering Department, Engineering Faculty, Inonu University, Malatya, Turkey

Abstract: In order to better evaluate the water potential of our world, we will now take a look at the various aquatic products that have had a significant impact on the biotech industry, from research materials to nutritional additives.

Keywords: Biofuel from marine creatures, Biofuel production, Mechanical pressing process, Microalgae, Oil extraction, Solvent extraction.

INTRODUCTION

The process of combining water and sunlight by the plant and turning it into matter and oxygen is called photosynthesis. Photosynthesis, also known as carbon dioxide digestion, usually occurs in the green leaves of plants in lamellar structures called chloroplasts. With the help of sunlight, about 3 liters of oxygen per hour is produced per kilogram of a healthy green leaf. This phenomenon, which provides an energy flow of about 16 W, is obtained from a 1 m² leaf area. One of the most fundamental phenomena that occurs in nature and that plants interact with light in photosynthesis. In terms of the formation of nutrients, fuel, and the production of atmospheric oxygen, all living things are closely dependent on this event. A leaf area of 15-30 m² is required to produce the oxygen that a person needs for 24 hours. Calculations show that in an average climate zone, a large tree can only provide the oxygen consumed by an adult in a year [1 - 7].

It is known that the energy given by the sun to the world is approximately 1.5×10^{18} kWh/year and this issue is 10000 times greater than the total energy con-

^{*} Correspondence author Cemil Koyunoğlu: Energy Systems Engineering Department, Engineering Faculty, Cinarcik Road 5th km, 77200, Yalova University, Yalova, Turkey; Tel: +902268155378; E-mail: cemil.koyunoglu@yalova.edu.tr

sumed in the world. Approximately 0.1% of this energy coming to the surface of the earth is converted into biomass by photosynthesis and stored. This is approximately 10 times more than the total energy used in the world. The average photosynthesis efficiency given above increases 0.5-1.3% in temperate regions and 0.5-2.5% in semi-tropical regions. In order to give an idea about the energy of biomass formed as a result of photosynthesis, it would be sufficient to say that this is equal to the power ($9x10^7$ MW) of a 100000 times larger nuclear power station [6, 8, 11].

For example, the total energy amount per one hectare area parallel to 400 is 1.47×10^{13} calories. If all of this energy was to be converted into carbohydrates, a yield of 2000 tons per hectare could be achieved. However, 43% of the total sunlight falling on the earth's surface is effective rays with photosynthesis. For willow and hybrid poplar, which can yield 10 tons of dry matter per hectare, 159 W of sunlight falls per m² and the plant can absorb 0.30-0.41% of it. In Thailand, where 186 W of sunlight falls per m², the amount of solar energy absorbed by green algae increases to 4.90%, and accordingly, the dry matter yield reaches 164 tons/ha per year. While the gas production range for algae species is 380-550 kg volatile matter per liter, the average gas production is 460 1/ kg-UM [6, 8 -11].

Solid fermented fertilizers are used in algae production. The use of fermented fertilizer is the method of placing dry or green leaves in a pit with a filter-bed, reusing the bottom-filtered water in the reactor feed material, and storing the above dry matter for use. This fermented fertilizer contains bacteria heavily and is suitable for composting plant materials. During anaerobic fermentation, the nutritional value is not lost, and especially vitamin B12 is synthesized during this period. It is rich in protein. This material is dried under the sun or in a dryer. In this type of use, drying the fermented manure by using the produced biogas increases the total system efficiency. However, high temperatures should be avoided in order not to spoil the vitamin structure. This dried material is laid and can be used as an additive in animal feed or as fish feed after the venom is removed. The demilitarized fermented fertilizer is rich in nutrients and trace elements and can be used in algae production [12 - 16].

Microalgae

Microalgae, which is one of the sources of biomass energy, is also an important ecological cycle element. Blue, red, green, *etc.* microalgae production in colors is the most effective and economical way to convert solar energy into biomass [17 - 21].

Closing Remarks

Microalgae are used in the feed, food, cosmetic and pharmaceutical industries as well as in biotechnological production. Recently, it has been used in biofuel production [17 - 21].

Algae can be grown abundantly in much smaller plots. In addition, algae do not require special conditions such as fresh water and fertile soil and can be harvested many times a year. Algae can grow practically, wherever there is sufficient light. Some of them are also grown in saltwater [17 - 21].

Algae can grow indoors or outdoors under suitable conditions. Open systems include pools, channels, waterfalls, natural water environments, *etc.* systems. Closed systems consist of photobioreactors. The basic principle in this type of reactor design is to reduce the light path and thus increase the amount of light reaching each cell. In addition, there must be functions that increase gas exchange, provide the optimum amount of light to the cells, and create a good mixture. The necessary conditions for the production of microalgae are given in Table 1 [17 - 21].

Microalgae are much more advantageous than soy and corn plants for biodiesel production. Table 2 shows the comparison of microalgae and some other biodiesel sources [17 - 21].

Parameters	Boundary Values	Optimum Conditions
Temperature (°C)	16-27	18-24
Saltiness (g/I)	12-40	20-24
Light density (Ix)	1000-10000	2500-5000
Lightness time (Morning: m night h)	-	16:8 minimum 24:0 maximum
pH	7-9	8.2-8.7

Table 1. Production conditions for microalgae.

Table 2. Comparison of some biodiesel sources.

Plant	Oil Yield (I/ha)	Needed Area (Mha)*	Percentage of the Harvested Area*
Corn	172	1540	864
Soybean	446	594	326
Rape	1190	223	122
Jatropha	1892	140	77
Coconut	2689	99	54
Palm	5950	45	24

SUBJECT INDEX

A

Acetate 17, 19, 100, 108, 133 glucose 100 Acetogenesis 15, 17, 34 bacteria 17 methanogenesis 19 Acid(s) 17, 63, 78, 81, 137, 285, 288, 289, 291, 327, 331 acetic 17 alginic 331 carbonic 17 capric 78 docosahexaenoic 81, 327 eicosapentaenoic 81, 327 glutamic 291 heptadecanoic 78 lactic 137 linoeladic 78 linoleic 63, 285, 327 myristic 78 oleic 63 sulfuric 288 tedecanoic 78 undecanoic 78 Activated sludge method 139, 142 Activity 100, 104, 108, 113, 133, 137, 138, 142, 295, 297, 299, 300 bioelectrocatalytic 104 catalytic 295, 297 decomposition 138 electrochemical 142 industrial 113, 133 metabolic 108 Acidogenesis 15, 17, 19 Adsorption 18, 21, 298 pressure swing 21 Advanced biofuel technology 3 Algae 1, 5, 10, 11, 15, 50, 51, 52, 126, 145, 146, 147, 149, 158, 279, 295, 300, 317, 324, 331 biomass 126, 145, 146, 149, 279

conversion technologies 1 digestion 10 feeding stock 10 flavor 158 fuel production 147 green 324 growth 11 liquefaction 50, 51, 52 microscopic 331 oil biodiesel 68, 69, 70, 91 photobioreactor 10 planktonic 196 production 126, 150, 162, 324 red 184, 331 slurry preparation 295 technology 5, 15, 300, 317 Algal 116, 122, 150, 279, 327 biofuel mission 150 cell clustering 122 cultivation 116 oils 279, 327 polymers 331 Alkali catalysts 53, 62 Amino acids 15, 16, 19 water-soluble 15 Amphiprora hyalina 29 Anaerobic 4, 15, 104, 137, 139 environments 104, 137, 139 method 4, 15 Anagnostidis 198 Analysis of fuel properties 91 Animal fertilizers 15 Anode microorganisms 104 Applications 38, 81, 103, 115, 135, 149, 158, 330 chemical 115 commercial 81 industrial 135 thermochemical 38 Aspergillus niger 296

Cemil Koyunoğlu

B

Bacteria 17, 100, 102, 115, 135, 138, 139, 140, 324, 330, 331 anaerobic 139 denitrification 102 marine 330 methanogenic 17 Balance 133, 313 hydrodynamic 113, 127 Biochemical methane potential (BMP) 20, 138 Bio-crude oils 47, 48, 52 Biodiesel 59, 62, 67, 69, 70, 73, 74, 75, 76, 78, 80, 91, 93, 95, 148, 149, 280, 286, 288, 295, 296, 326, 327, 328, 332 fuel properties of 59, 62, 80, 286 production, enzymatic 295, 296 Bioenergy 5, 123 sustainable 123 Biofuel(s) 1, 2, 4, 5, 8, 10, 11, 15, 38, 53, 73, 74, 75, 78, 81, 126, 145, 146, 147, 149, 150, 162, 323, 325, 330, 331, 332 algae-derived 81 pathways 2, 8 production 1, 15, 38, 53, 78, 126, 149, 162, 323, 325, 332 Biogas 23, 146 technology 146 transform 23 Biogas production 24, 32 fertilizer 32 technologies 24 Biological 38, 137 oil production 38 oxygen demand (BOD) 137 Biomass 5, 19, 39, 41, 42, 43, 80, 123, 126, 145, 146, 150, 158, 280, 285, 286, 324, 326, 332 biodegradable 19 microalgal 80, 150, 158, 286 Biomass production 147, 159 microalgal 159 Biomethane 21, 23, 28, 32, 33, 123 production 123

Bio-oil production 47, 53 Biotechnological production 325 Blue-green algae 45, 163 *Botryococcus braunii* 79 Bubble column 117, 120, 121 photobioreactors 120, 121 reactor 117

С

Calothrix thermalis 201 Canary grass 4 Candida 296 antarctica 296 cylindracea 296 rugosa 296 Carbon 146, 327 dioxide production 327 emissions 146 Carrageenan polysaccharides 331 Catabolic reactions 100 Catalyst(s) 43, 53, 288, 289, 291, 293, 295, 296, 297, 299, 300, acid 53 acidic 288, 289 alkaline 289 hydrothermal liquefaction 43 in algae oil production 291, 293, 295, 297, 299 lipase 296, 300 sulfided Mo-based 289 Cathode 98, 99, 101, 103, 104, 105, 106, 107, 108, 134, 135, 136, 139, 141, 142 porous air 107 single-chamber air 105 Cathode electrode 102, 103, 107, 135 graphite 102 Cellulosic 42, 43 biomass fractions 43 Chaetoceros muelleri 29, 79 Chemical 20, 136, 137, 298, 332 bonding methods 298 modification 332 oxygen demand (COD) 20, 136, 137

Subject Index

Recent Advances in Biotechnology, Vol. 6 341

Chlamydomonas reindhardtii 10 Chlorealla 9, 10, 29, 76, 79, 147, 282, 285, 295 pyrenoidosa 79 emersonii 79 minutissima 29 pyrenoidosa 10, 29, 147 sorokiniana 79 vulgaris 9, 29, 76, 79, 282, 285 vulgaris liquefaction 295 Chlorella protothecoides algae 60, 63, 78 oil 63 Chromotoplasm 184 Chroococcus limneticus 164 Chrotella protothecoides algae 63 Collagenase 331 Combustion 38, 46, 95, 148, 288 furnaces 38 Commercial 11, 330 fuel production 11 production 330 Conditions 45, 46, 51, 52, 53, 59, 60, 64, 65, 100, 106, 108, 113, 116, 120, 134, 138, 139, 141, 150, 157, 183, 325 anaerobic 100, 106, 108, 134, 139 biocultural 120 greenhouse 157 stressful 183 Conductive polymeric membrane 105 Consumption, global biogas 27 Contamination 113, 116, 127, 139, 142 organic 139, 142 Conversion technologies 12 Covalent binding method 300 Crake angle encoder (CAE) 92 Crank angle sensor 91 Crops, oilseed 150 Cryogenic separation technologies 22 Crypthecodinium cohnii 79 Cyclotella cryptica 29

Damage 80, 103, 298, 328 oxidative 80 Dams, mesotrophic 190 Density 43, 45, 46, 59, 61, 65, 68, 69, 75, 76, 77, 92, 93, 127, 280, 282, 329, 331 bicarbonate 127 inoculation 280, 282 Depolymerization 43, 44 Diesel 11, 41, 45, 70, 83, 147, 288, 326, 327 engines 61, 76, 91, 95, 329 fuel (DF) 46, 47, 61, 69, 70, 73, 91, 92, 93, 95, 326 petroleum 70 petroleum-derived 95 Diesel engine fuel 70, 76 essential alternative 70 Digestion 15, 17, 19, 22, 28, 32, 34 anaerobic 15, 17, 19, 22, 28, 34 Dissolved oxygen concentration 113 DNA electrophoresis 331 Dry 17, 155 heat sterilizer 155 intermittent operation 17

Е

Economical 159, 285 microalgae production 159 production 285 Effects 12, 53, 95, 100, 103, 115, 148, 288 electrical 100 greenhouse 12, 95 greenhouse gas 148, 288 moderate catalytic 53 toxic 103, 115 Efficiency 9, 39, 40, 113 breeding 9 high energy 40 higher energy 39 microalgae's production 113 Electrical 21, 98, 99, 100, 101, 108, 134, 135, 163 conductivity 135, 163

energy 21, 98, 99, 100, 101, 108, 134, 135 Electric 31, 100 control system 31 energy production 100 Electricity 6, 100, 101, 108, 136, 139, 140, 332 generation 6, 100, 101, 108, 136, 139, 140, 332 production 100, 101 Electrolysis reaction 99 Emissions 1, 146 life cycle greenhouse gas 146 Energy 4, 5, 8, 10, 12, 15, 21, 22, 27, 32, 47, 98, 99, 100, 108, 109, 133, 134, 145, 149, 279 biochemical 133 chemical 98, 99, 100, 134 consumption 1, 10, 15, 134 conversion 5 crops 5, 32 density 47 electric 99 generation 109 organic 8 plants 4, 22, 27 production 5, 12, 108, 145 reserves 149, 279 thermal 21 Energy sources 12, 73, 99, 100, 141, 147, 149, 279 renewable 12, 99, 100, 141, 147, 149, 279 sustainable 100 Environment 41, 74, 75, 101, 104, 116, 120, 123, 126, 280, 288, 300, 313, 327 geothermal 327 Environmental 12, 134 health 134 problems 12 Enzyme(s) 297, 300, 330 detention methods 297 heat-resistant 330 microorganism 297 restriction 330 retention methods 300 Escherichia coli 138

Esterification 289, 296 *Euglena gracilis* 9, 79 Extraction 19, 330 chemical 330 gas phase 19

F

Fast pyrolysis 45 Fatty acid(s) 16, 17, 44, 45, 46, 53, 61, 62, 63, 64, 65, 70, 76, 80, 81, 82, 93, 123, 145, 146, 285, 289, 296, 327, 328 composition 63, 82, 93, 285 down long-chain 296 free 53, 289 long-chain 80 microalgal-derived 81 monounsaturated 63 oil-free 64 polyunsaturated 327 producing 146 profile 82, 83 properties of biodiesel 76 re-esterification reaction of 61, 70 short-chain 123, 296 unsaturated 63, 80, 81 Fermentation 17, 34, 101, 123, 140, 324 anaerobic 123, 324 process 123 systems 124 Fermented fertilizer 324 Ferricyanide 135 Flat-plate reactors 121, 122 illuminated 121 Flow, downstream gas 21 Food(s) 4, 5, 81, 279, 331 additives 158 commodities 81 consumption 4 larval 279 preserved 331 safety 5 Freshwater 123, 139 habitats 123

Cemil Koyunoğlu

Subject Index

```
sediment 139
Fructose 42
Fuel 11, 81, 95, 98, 307, 326
biodegradable 95
costs 307
gaseous 98
transportation 11, 81, 326
Fuel cells 101
photosynthetic microbial 101
sediment-type microbial 101
```

G

Gas 19, 33, 325 chromatography 19 exchange 325 network 33 Gases 20, 32, 33, 41, 44, 47, 51, 95, 103, 118, 135, 159, 285, 288 compressed biomethane 32 industrial flue 159, 285 reducing 41 Gasification 38, 42, 43, 47 hvdrothermal 47 Gasoline 11, 41, 45 renewable 11 Genetic regulation 296 Geobacter anoededucens 142 Geotrichum candidum 296 Global biogas 22 Glucose monomers 42 Glycerolipids 80 Glycolipids 80 Granule-containing cells 179 Greenhouse 155, 158 Growth 10, 60, 113, 118, 122, 139, 149, 150, 156, 157, 158, 162, 280, 289 algal 122 conditions, phototrophic 113 enhancement techniques 149 microbial 289 vegetative 156, 157

Recent Advances in Biotechnology, Vol. 6 343

Harvesting 1, 5, 11, 15, 48, 126, 150, 162 microalgae 11 solar energy 150 Heat liquefaction process 44 Helical tubular photobioreactors 119 Hemicellulose 43 Hemicellulosic biomass fractions 42 Heterogen catalysts 291 Heterogeneous electron transfer kinetics 135 Heterotrophic 10, 123, 286, 327 bioreactors 10 feeding 286 fermentation 123 production 327 High-temperature water (HTW) 38, 39, 41 Homogen catalysts 288 Hybrid cultivation 124 systems 124 Hybrid systems 100, 123, 124, 125, 126 electrochemical 100 Hydrogen fuel cell 141 Hydrolysis 15, 16, 17, 19, 41, 42, 44, 289, 296 reactions 296 Hydrothermal 40, 43, 47 carbonization 47 environment 43 Hydrothermal liquefaction 9, 38, 39, 41, 47, 146 methods 9, 38, 146

I

Industrial 32, 133, 296, 331 scale cultivation methods 331 use of lipases in biodiesel production 296 waste products 32 wastewater treatment 133 Industries 1, 6, 7, 25, 26, 53, 74, 113, 127, 133, 136, 142, 145, 156 commercial forest 7 cosmetic 6, 74, 156 food production 133 livestock 26

Η

transportation 1, 25 Isochrysis 9, 78, 79, 84, 117 *galbama* 117 *galbana* 9, 79, 84 Isomerization 42

J

Jaaginema 195 anagnostidis 195 pseudogeminata 195

L

Leptolyngbya 189, 190 boryanum 189 tenuis 189, 190 Light microscopy 184, 186 Limnothrix amphigranulata 193 Lipase enzymes 288, 296 natural 296 Lipases 296, 299 covalent binding of 299 hydrolyze 296 microbial 296 Lipid 81, 279, 280, 285, 286 analysis in microalgae 285 concentrations 286 extraction, complicating 81 microalgal 280 microalgal production 279, 286 Lipid content 28, 29, 38, 63, 78, 79, 80, 82, 280, 281, 282, 283, 285 microalgal 280 Liquefaction 44, 45, 51, 52, 332 biofuel 45 chlorella 52 efficiency 51 of biomass 332 reaction 44 Liquefaction process 38, 39, 40, 42, 43, 44, 47.50 hydrothermal 38, 39, 40, 42, 43

Cemil Koyunoğlu

Liquid 1, 21, 34, 38, 39, 41, 44, 47, 103, 135, 155, 330 biofuels 1 energy-intensive 44 organic 39, 41 nutrients 155 Liquid fuel 1, 47 conversation 1 production 47 *Listeria monocytogenes* 138 Low ohmic resistances 141

Μ

Macroalgae 4, 45 Membrane 11, 21, 22, 141 and cryogenic separation technologies 22 filtration 11 technology 21, 141 Methanation reactions 47 Methane production 17, 32, 123 industrial waste 32 Methanogenesis 15, 17 Methods 11, 27, 31, 61, 70, 139, 142 biofuel 31 growing 11 microbiological 139, 142 oxygen-free 27 pyrolysis 61, 70 Methyl esters, fatty acid 145 Michiganensis 157 Microalgae 11, 38, 42, 43, 44, 45, 51, 81, 113, 114, 149, 150, 151, 279, 280, 281, 283, 285, 317, 324, 325, 326, 327, 328 greenhouses 327 growth kinetics 150 liquefaction pathways 42 marine 81 oil 326 photosynthetic 327 production 114, 150, 151, 317, 324, 325 transform 51 Isochrysis 281 Microalgal 133, 149, 154, 279, 317

Subject Index

oils 149, 326, 327, 328 biotechnology 149, 279, 317 oils 149, 326, 327, 328 production 154 fuel cell treatment 133 Microcrystalline 30 Microcystis aeruginosa 165, 166 Microemulsion 61, 70 formation 70 generation 61 Micronutrients 150 Microorganism(s) 99, 100, 102, 103, 104, 108, 121, 133, 137, 138, 139, 142, 295, 296, 327 anaerobic 104, 139 catalytic reactions of 100, 133 electrogenic 101 growth 139, 142 heterotrophic 327 pathogenic 138 photoautotrophic 121 Mucilage 165, 166, 168, 179, 185, 186 sheath 169, 179, 186 Mucor miehei 296

Ν

Nannochloris 78 Nannochloropsis 45, 46 Nano filter (NF) 138 *Neochloris oleoabundans* 29, 79 Neuroprotective 156 Nitrite addition 285 Nitrogen 81, 139, 163, 283 fixation 163 gas 139 starvation 81, 283 Non-conductive debris 142 Non-porous polymeric matrices 295 Nostocales 162 Recent Advances in Biotechnology, Vol. 6 345

0

Oil 9, 31, 38, 44, 45, 47, 61, 65, 70, 81, 137, 146, 280, 329, 330, 331, 332 and grease 137 crude 38, 146, 329, 330, 331 diesel 61 domestic waste 61 edible 81 extraction methods 9 frying 331 heated 65 household waste 70 microbial fuel 332 organic 44 petroleum 45 produced 31 producing biocarbon 47 waste cooking 280 Oil production 9, 10, 11, 31, 38, 59, 145, 146, 159.328 crude 328 making 31 Open 101, 113, 114, 123, 124 circuit voltage 101 closed pond systems 113 pond systems 114 raceway pond (ORP) 123, 124 Operating expenses (OE) 310, 311, 316 Operational flexibility 122 Oscillatoriales 162 Oscillatoria 171, 173 limnetica 173 limosa 171 Outdoor cultivation 121 Oxidation 99, 80 reactions 99 stability 80 Oxidative stability 62, 328 Oxygen 16, 18, 95, 98, 99, 103, 104, 106, 108, 135, 139, 141, 149, 323 atmospheric 323 producing photosynthetic autotrophs 149 Oxygenated hydrocarbons 41

Р

Palladium metal oxide semiconductors 19 Pavlova 29.80 lutheri 29, 80 salina 80 Petro-chemistry technology laboratory 93 Petroleum gas, liquefied 33 Phaeodactylum tricornutum 80, 85, 117, 281, 282.283 Phormidium 177, 178, 198, 199, 200 ambiguum 177, 178 amphibium 200 chlorinum 199 formosum 200 kützing 198 terebriforme 199 willei 199 Photosynthesis 73, 95, 113, 122, 127, 150, 323, 324, 327 Physical-chemical properties of algae oil 69 Plant(s) 4, 11, 21, 25, 73, 81, 95, 146, 148, 150, 154, 157, 158, 173, 195, 198, 199, 279, 296, 323, 324, 327 agricultural 95 aquatic 195, 198, 199 blue-green 173 coal 146 diseases 279 geothermal power 327 heat-generating 25 terrestrial 81 wood 4 Plectonema 182, 189 boryanum 189 notatum 182 Polymer electrolyte membrane 99, 105 Power generation 108 Pressure 21, 307 economic 307 generation 21 Process 15, 16, 17, 18, 20, 21, 38, 39, 40, 43, 44, 47, 48, 61, 70, 99, 100, 101, 102, 115, 125, 150, 329, 330

aerobic biological 125 anaerobic 15, 16, 20 anaerobic digestion 18 biological 15 catalytic 38 electrochemical 100 hydrothermal conversion 38 hydrothermal wave 147 oxidation 100 photosynthetic 150 purification 115 pyrolysis 61, 70 thermochemical 39 Production systems 114, 152, 317 light-receiving 152 Productivity 5, 113, 114, 125, 126, 162 low biomass 113 Products 11, 15, 17, 41, 42, 43, 44, 45, 47, 52, 100, 114, 115, 116, 123, 126, 145, 298, 315, 323, 329, 331 agricultural 126 aquatic 323 bioenergy 15 carbon-related 52 electrochemical 100 gas 47 hydrolysis 17 nutritional 123 Properties 19, 20, 47, 61, 62, 68, 70, 73, 74, 75, 76, 77, 81, 82, 93, 94, 141, 291 catalyzing 291 chemical 76 chlorella-based biodiesel 76 electrochemical 141 spraying 61, 70 Proteases 331 detergent-resistant 331 Pseudokirchneriella subcapitata 88 Pseudomonas 296 aeruginosa 296 glumae 296 Pumps 32, 117, 118, 139, 146, 155, 311, 314, 315, 316 peristaltic 155

Cemil Koyunoğlu

Subject Index

Pyridine hydrodenitrogenation mechanism 290 Pyrolysis 38, 39, 40, 43, 44, 61, 70

R

Reaction, dehydration 41 Reactor 100, 108 anaerobic 108 bioelectrochemical 100 Resources 123, 327 potential alternative biomass 123 renewable organic carbon 327 *Rhizopus 87,296 arrhizus 296 delemar 296 Rhodomonas baltica 87*

S

Saccharomycopsis lipolytica 296 Saponification 53 Scenedesmus 9, 10, 29, 80, 147 abundans 10 dimorphus 9 obliquus 9, 29, 80, 147 quadricauda 80 SCFAs 123, 138 accumulation 123 production 123 Sea atmosphere 138 Separation 9, 21, 22, 104, 202, 328, 329 cryogenic 22 electromagnetic field 9 process 21, 104 systems 329 Separators 104, 134, 139 pneumatic 329 Short-chain fatty acids (SCFAs) 123, 296 Silica gel drying agent 18 Sludge 32, 101, 102, 134 pumping 134 sewage 32

Recent Advances in Biotechnology, Vol. 6 347

Soil 5, 31, 139, 140, 150, 157, 158, 189, 196, 199, 199, 200 fertile 325 fertility 31 humid 196, 199 treated 157 Solar energy 8, 113, 149, 150, 163, 279, 324 absorbed 163 Solazyme 11, 30, 331 company 30, 331 Soley biotechnology 60 Solid 5, 329 biogenic wastes 5 liquid phase separation method 329 Spectrometry 20 Speed sensor (SS) 92, 137 Spirulina 115, 181, 187, 188 meneghiniana 187, 188 nordstedtii 181 production in open systems 115 Staphylococcus aureus 296 Stigonematales 162 Stratification 198 Stress 157, 280, 285, 286 additional 157 Stromatolite fossils 195 Substrate diffusion 104 Sugar 10, 136 beet molasses 136 cane 10 Sustainable soil management 6 Systems 6, 32, 101, 108, 122, 124, 139, 143, 150, 282 anaerobic fermentation 101 automatic 150 bioelectrochemical energy 108 developing breeding 6 effective agitation 122 food wastewater treatment 139 microalgae cultivation 124 photobioreactor 282 pressure swing adsorption 32 traditional treatment 143

Т

Taq polymerase 330 Technology 1, 9, 11, 73, 98, 140, 141, 146 fossil fuel 1.98 genetic engineering 146 high-efficiency energy 98 micro-algae 11 renewable energy 140, 141 solvent separation 9 third-generation biofuel 73 Thermal water sources 201 Thermistor thermal conductivity 19 Thermo liquefaction method 44 Thin layer chromotogram 177 Transesterification 59, 61, 62, 65, 66, 70, 93, 288, 289, 296 methods 61, 62, 70 reaction 59, 62, 65, 288, 289, 296 Treatment of biogas 19 Trichomes 172, 173, 174, 175, 179, 181, 186, 187, 189, 191, 193, 195, 196, 197, 198, 199, 200, 201, 202 soliterm 197 Triglyceride(s) 10, 44, 62, 65, 71, 280, 291, 296.297 non-transformed 291 pathways 44 Tubular photobioreactors 117, 118, 119, 120, 155, 280

V

Vegetable oils 61, 70, 81, 327, 328 Vehicle engines 21 Ventilation 102, 107, 134, 139, 142 process 139, 142 Viscosity 41, 59, 61, 68, 69, 70, 75, 76, 77, 93, 326 kinematic 59, 75

W

Waals forces 298

Waste(s) 4, 5, 6, 26, 27, 32, 101, 114, 125, 133, 138, 327 agricultural 4, 5, 26, 27 manure sludge 133 municipal solid 4, 32 sewage sludge 101 sludge 101 Wastewater 32, 108, 133, 138, 139, 140, 141, 142, 143, 146, 327 biological decomposition of 140, 143 food industry 133 food processing 140 hospital 108 industrial 32, 142 molasses 140 olive oil 138 organic 139, 142 pig 133 systems 133, 140 treated 134, 141, 143, 146, 327 Wastewater treatment 18, 100, 108, 109, 125, 126, 133, 134, 138, 140, 141, 142, 143, 149 olive oil 138 plants 141 processes 126 sustainable 108, 109, 133 Water 65, 98, 137, 138, 139, 150, 183, 198, 200, 324 bottom-filtered 324 brackish 150, 183 contaminated 198 dam 200 distilled 65 drainage 200 drinking 138 electrolysis 98 irrigation 137, 138, 139 process cooling 139 resources 138 Wood 4, 6, 7, 29 production 7 shaving 29 Woody biomass shavings 4 World energy consumption 6

Cemil Koyunoğlu

Subject Index

Y

Yeast 158, 296 Yeast wastewater 136, 137 discharge limits 136, 137 Recent Advances in Biotechnology, Vol. 6 349



Hüseyin KARACA

Hüseyin Karaca graduated as a chemical engineer from Ankara University of Turkey in 1990. He earned his MSc degree from Inonu University in 1993. He was awarded a PhD degree in chemical engineering from Ankara University in 1998. During this period, he worked as a research assistant in Inonu University. He has 32 international articles, 67 national and international papers and 22 national projects. He is currently working as a professor in the department of chemical engineering at Inonu University. His research interests are coal science and technology, liquefaction, energy technologies, biomass and kinetics.



Cemil KOYUNOĞLU

Dr. Cemil Koyunoğlu started his academic life with his teacher, professor Hüseyin Karaca during his last semester of BSc in 2007. Later, as soon as he graduated, he started his co-founder carrier between 2007-2010 by establishing İnönü-Pal internationally accredited fuel oil testing laboratory. He took his first staff in the Department of Energy Systems Engineering at Yalova University in 2010 and started his Ph.D. program at the Istanbul Technical University Energy Institute in 2011. He continued his research assistant position between 2012 and 2017 at the Istanbul Technical University Energy Institute. He went to the USA for his Ph.D. studies between 2015-2016. He graduated in 2021 with his Ph.D. To date, he has presented a number of papers and different presentations at many international energy congresses on clean coal and fuel technologies. He continues with Yalova University Energy Systems Engineering Department as doctoral research and teaching assistant position with his own "CML" equation and "C" constant for energy efficient studies".