# EMERGING COMPUTATIONAL APPROACHES IN TELEHEALTH AND TELEMEDICINE A LOOK AT THE POST COVID-19 LANDSCAPE

Editors: G. Madhu Sandeep Kautish A. Govardhan Mathura Prasad Thapliyal Avinash Sharma



01111

 $\left( \begin{array}{c} \\ \end{array} \right)$ 

# **Bentham Books**

# Emerging Computational Approaches in Telehealth and Telemedicine: A Look at The Post COVID-19 Landscape

# (Volume 1)

# Advances in Data Science-Driven Technologies

Edited by

# G. Madhu

Department of Information Technology VNR Vignana Jyothi Institute of Engineering & Technology Hyderabad- 500 090, Telangana, India

# Sandeep Kautish

LBEF Campus, Kathmandu (Nepal) (In Academic Collaboration with Asia Pacific University), Malaysia

# A. Govardhan

Professor of Computer Science & Engineering and Rector Jawaharlal Nehru Technological University Hyderabad-500085, India

# Mathura Prasad Thapliyal

Department of Computer Science & Engineering School of Engineering & Technology, Post Box- 54 HNB Garhwal University, (A Central University), Srinagar (Garhwal) Uttarakhand, INDIA

# **Avinash Sharma**

Principal & Professor, Maharishi Markandeshwar Engineering College, Mullana, Ambala (Haryana) Constituent institution of Maharishi Markandeshwar University, Mullana, India

### Advances in Data Science-Driven Technologies

(Volume 1)

*Emerging Computational Approaches in Telehealth and Telemedicine: A Look at The Post COVID-19 Landscape* 

Editors: G. Madhu, Sandeep Kautish, A. Govardhan, Mathura Prasad Thapliyal, and Avinash Sharma

ISBN (Online): 978-981-5079-27-2

ISBN (Print): 978-981-5079-28-9

ISBN (Paperback): 978-981-5079-29-6

© 2022, Bentham Books imprint.

Published by Bentham Science Publishers Pte. Ltd. Singapore. All Rights Reserved.

First published in 2022.

### BENTHAM SCIENCE PUBLISHERS LTD.

### End User License Agreement (for non-institutional, personal use)

This is an agreement between you and Bentham Science Publishers Ltd. Please read this License Agreement carefully before using the ebook/echapter/ejournal (**"Work"**). Your use of the Work constitutes your agreement to the terms and conditions set forth in this License Agreement. If you do not agree to these terms and conditions then you should not use the Work.

Bentham Science Publishers agrees to grant you a non-exclusive, non-transferable limited license to use the Work subject to and in accordance with the following terms and conditions. This License Agreement is for non-library, personal use only. For a library / institutional / multi user license in respect of the Work, please contact: permission@benthamscience.net.

### **Usage Rules:**

- 1. All rights reserved: The Work is the subject of copyright and Bentham Science Publishers either owns the Work (and the copyright in it) or is licensed to distribute the Work. You shall not copy, reproduce, modify, remove, delete, augment, add to, publish, transmit, sell, resell, create derivative works from, or in any way exploit the Work or make the Work available for others to do any of the same, in any form or by any means, in whole or in part, in each case without the prior written permission of Bentham Science Publishers, unless stated otherwise in this License Agreement.
- 2. You may download a copy of the Work on one occasion to one personal computer (including tablet, laptop, desktop, or other such devices). You may make one back-up copy of the Work to avoid losing it.
- 3. The unauthorised use or distribution of copyrighted or other proprietary content is illegal and could subject you to liability for substantial money damages. You will be liable for any damage resulting from your misuse of the Work or any violation of this License Agreement, including any infringement by you of copyrights or proprietary rights.

### **Disclaimer:**

Bentham Science Publishers does not guarantee that the information in the Work is error-free, or warrant that it will meet your requirements or that access to the Work will be uninterrupted or error-free. The Work is provided "as is" without warranty of any kind, either express or implied or statutory, including, without limitation, implied warranties of merchantability and fitness for a particular purpose. The entire risk as to the results and performance of the Work is assumed by you. No responsibility is assumed by Bentham Science Publishers, its staff, editors and/or authors for any injury and/or damage to persons or property as a matter of products liability, negligence or otherwise, or from any use or operation of any methods, products instruction, advertisements or ideas contained in the Work.

### Limitation of Liability:

In no event will Bentham Science Publishers, its staff, editors and/or authors, be liable for any damages, including, without limitation, special, incidental and/or consequential damages and/or damages for lost data and/or profits arising out of (whether directly or indirectly) the use or inability to use the Work. The entire liability of Bentham Science Publishers shall be limited to the amount actually paid by you for the Work.

### General:

<sup>1.</sup> Any dispute or claim arising out of or in connection with this License Agreement or the Work (including non-contractual disputes or claims) will be governed by and construed in accordance with the laws of Singapore. Each party agrees that the courts of the state of Singapore shall have exclusive jurisdiction to settle any dispute or claim arising out of or in connection with this License Agreement or the Work (including non-contractual disputes or claims).

<sup>2.</sup> Your rights under this License Agreement will automatically terminate without notice and without the

need for a court order if at any point you breach any terms of this License Agreement. In no event will any delay or failure by Bentham Science Publishers in enforcing your compliance with this License Agreement constitute a waiver of any of its rights.

3. You acknowledge that you have read this License Agreement, and agree to be bound by its terms and conditions. To the extent that any other terms and conditions presented on any website of Bentham Science Publishers conflict with, or are inconsistent with, the terms and conditions set out in this License Agreement, you acknowledge that the terms and conditions set out in this License Agreement shall prevail.

Bentham Science Publishers Pte. Ltd. 80 Robinson Road #02-00 Singapore 068898 Singapore Email: subscriptions@benthamscience.net



### CONTENTS

T OF CONTRIBUTORS	
APTER 1 APPLICATIONS OF INTERNET OF THINGS IN TELEMEDICINE	£
Kumari K Anitha, Avinash Sharma, T Subitsha, Varsini S Muhil and D Apoorva	
INTRODUCTION	
IOT ARCHITECTURE FOR THE HEALTHCARE DOMAIN	
Perception Layer	
Transport Layer	
Processing Layer	
Application Layer	
Business Layer	
Environmental Setup	
Sensors	
Network Connection	
Data Analytics	
Monitoring	
BENEFITS OF IOT IN HEALTHCARE	
Precautionary Medicines Abilities can be Improved by IoT	
Alerting Medical Personnel	
Faster Handling of Patient Data	
Better Control of Medicine and Medication Adherence	
Minimized Human Error Rate	
Reduction in Expenditures	
Healthcare Access in Villages and Towns	
Advantages in Health Insurance	
Sensors	
Air Bubble Detectors	
Force Sensors	
Infrared(IR) Temperature Sensors	
Humidity Sensors	
Magnetic Sensors	
Oxygen Sensors	
Biosensors	
Chemical Sensors	
Flow Sensors	
Pulse Rate Sensors	
Glucose Sensors	
Image Sensors	
Level Sensors	
Muscle Sensors	
Position Sensors	
Blood Pressure Sensors	
Heart Beat Sensor	
Notable Wearable Devices	
Hearables	
Smartwatches	
Smart Glasses for Virtual Reality and Augmented Reality	
Smart Dress	

Applications of lot in the Medical Domain	. 18
Glucose Level Monitoring Systems	18
Body Temperature Monitoring	
Monitoring Activities in Cancer Treatment	
Blood Pressure Tracking System	
Heart Monitoring System	
Oxygen Saturation Tracking	
Depression Tracking System	
Asthma Monitoring System	
Drug Management	
Hand Hygiene Monitoring	
Palm Hygiene Monitoring	
Parkinson's Ailment Monitoring	
Movable Chair Management	
Recuperation System	
Robotization of Healthcare	
CONCLUSION	
CONSENT FOR PUBLICATION	
CONFLICT OF INTEREST	
ACKNOWLEDGEMENTS	
REFERENCES	. 24
CHAPTER 2 ADOPTING ARTIFICIAL INTELLIGENCE FOR REMOTE PATIENT	20
MONITORING AND DIGITAL HEALTH CARE	. 26
K. Sharmila, V. Janaki and T. Sravanthi	26
INTRODUCTION	
LITERATURE SURVEY	
Overview of Telemedicine	
Existing Remote Patient Monitoring Systems	
Augmenting Technology in Healthcare	
PROPOSED WORK	
TelemedicineEquipment and Technical Considerations	
Doctor's Dashboard	
Patient's Dashboard	
Development of Health Monitoring Application using Artificial Intelligence and Internet o Things	
Experiments and Results	
•	
CONCLUSION CONSENT FOR PUBLICATION	
CONSENT FOR FUBLICATION	
ACKNOWLEDGEMENTS	
REFERENCES	
CHAPTER 3 PREDICTION OF SKIN LESIONS (MELANOMA) USING CONVOLUTIONAL	
NEURAL NETWORKS	43
Deepak Sukheja, B V Kiranmayee, T. Sunil Kumar, Malaya Nayak and Durgesh	
Mishra	
INTRODUCTION	
DEEP LEARNING METHODS FOR HEALTH CARE	
Deep Learning (DL)	
What are Melanocytes?	. 47

What is a Skin Lesion?	
Background of the work	49
Problem Definition	
OBJECTIVES	55
Implemented Methodology	55
Image Pre-processing	
Image Classification	
Dataset Description	
RESULTS	
CONCLUSION	
CONSENT FOR PUBLICATION	
CONFLICT OF INTEREST	
ACKNOWLEDGEMENTS	
REFERENCE	
CHAPTER 4 TELEMEDICINE USING MACHINE LEARNING: A BOON	70
Seema Yadav, Girish P. Bhole and Avinash Sharma	
INTRODUCTION	
WHAT IS TELEMEDICINE?	
Need of Telemedicine	
The Indian Healthcare Industry's Telemedicine Challenges	
RELATED WORKS	
Challenges Encountered by Telemedicine	
Lack of Alertness and Basic Structure	
Guidelines	
A Prerequisite for Relevant Planning	
Structural Challenges	
Solution	
Chatbots	
Wearable Devices	
Application of Wearable Technology	
Big Data Analytics in Wearable Technology	
Investigations	
Treatment Recommendations	
Role of Artificial Intelligence in Telehealth and Telemedicine	
Advancement in Healthcare Services through Artificial Intelligence	
How Artificial Intelligence Empowers Telemedicine and Telehealth	
Remote Patient Monitoring	
Assisting Eldercare	80
Offering Better Diagnosis	80
Taking up the Issues of the Hospital Workforce	81
Quality Improvement, AI, and Telehealth	81
Illustrative Example-1: Clinical Valuation and Assessment	81
Illustrative Example -2: Clinical Tele-Diagnosis	
New Healthcare Models, AI, and Telehealth	
Illustrative Example-1: Virtual Assistants and Conversational Agents	
Illustrative Example-2: Management and Remote Patient Monitoring	
COVID-19 Telemedicine Standards	
For COVID-19, India's Telehealth Endures: Internal and External	
CONCLUSION	
CONSENT FOR PUBLICATION	

CONFLICT OF INTEREST	
REFERENCES	
APTER 5 COVICARE: AN INTEGRATED SYSTEM FOR COVID-19	8
Sagar Yeruva, Junhua Ding, Ankitraj Gaddam and A Brahmananda Reddy	
INTRODUCTION	8
RELATED WORKS	
International Status	9
National Status	
Proposed System	
Working Flow Diagram	
Methodology Design	
The Entire Proposed Framework is Categorised into Various Stages	
Analysis of Data	
Architectural View of the System	
Pre-quarantine Data	1
Quarantine Data	1
Doctor Input	1
Patient Input	1
Medical Representative Input	1
Post-Quarantine Data	1
IMPLEMENTATION	1
Reading Raw Data	1
Preprocessing Data	1
Training Model	
Final Model Classification and Prediction	1
CONCLUSION	1
CONSENT FOR PUBLICATION	
CONFLICT OF INTEREST	
ACKNOWLEDGMENTS	
REFERENCES	1
APTER 6 COVICARE: CURRENT TRENDS AND CHALLENGES OF TEL	
NDIA: A CASE STUDY ON PATIENT SATISFACTION.	
Hari Murthy, Kukatlapalli Pradeep Kumar, Boppuru Rudra Prathap and Vinay Jh	a
Pillai	
INTRODUCTION	
TELEMEDICINE IN INDIA	
Types of Telemedicine	
Application of Telemedicine	
Issues In Implementing Telemedicine In India Laws And Legal	
Resources	
STATISTICAL ANALYSIS	
Methods	
Chi-Square Tests	
Chi-Square Tests Analysis of Variance (ANOVA) Test	1
Chi-Square Tests Analysis of Variance (ANOVA) Test Independent Sample T-Test	1 1
Chi-Square Tests Analysis of Variance (ANOVA) Test Independent Sample T-Test ICT and Telemedicine	1 1 1
Chi-Square Tests Analysis of Variance (ANOVA) Test Independent Sample T-Test	1 1 1 1

Medical	Equipment
	I Intelligence (AI) in Healthcare
	an Bharat Programme and AI in India
	RSPECTIVES AND CHALLENGES
	DN
	OR PUBLICATION
	OF INTEREST
	EDGEMENT
	ES
	AND CLOUD CONVERGENCE IN HEALTHCARE: AN EXPLORATION
	naik and Sushruta Mishra
	HE LATEST TECHNOLOGIES IN IMPLEMENTATION ARE
	d Regularly Interspaced Short Palindromic Repeats (CRISPR)
	DF IOT
	Applications of Iot
	Applications
	Applications
	al Applications
	tive Applications
Environ	mental Applications
	ture Applications
	pplications
Consum	er Applications
	OVERVIEW OF CLOUD SERVICE
SaaS (Se	oftware as a Service)
	Computing
Web Ser	rvices in the Cloud
Platform	n as a Service
Manage	d Service Providers
Service	Commerce Platforms
Internet	Integration
CONVERGE	NCE OF IOT WITH CLOUD
ADVANTAG	ES OF IOT- CLOUD CONVERGENCE
Remote	Operation and Interoperability
Unlimite	ed Data Storage
Unlimite	ed Processing Capabilities
Added S	Security Measures
Approac	ches For Iot-Cloud Convergence
	ased IoT
IoT - Ce	entric Cloud
Local C	louds
	al Cloud
	ENGES OF THE IoT-CLOUD INTEGRATION
	L IoT (SIoT)
	ND SECURITY CONCERNS IN IOT
	ication
	ntiality

Integrity	154
Availability	
PRIVACY AND SECURITY ISSUES OF CLOUD TRUST	
Insider Access	
Composite Services	
Visibility	
Risk Management	
Architecture	
Attack Surface	
Virtual Network Protection	
Ancillary Data	
Client-Side Protection	
Server Side Protection	
Identity Management	
Access Control	
Software Isolation	
Hypervisor Complexity	
Attack Vectors	
Data Protection	
DATA ISOLATION	
Data Sanitization	
Data Location	
Availability	
Temporary Outages	
Prolonged and Permanent Outages	
Denial of Service	
Value Concentration	
PRIVACY AND SECURITY REQUIREMENTS OF CLOUD-BASED IOT	159
IDENTITY PRIVACY	
Location Privacy	
Node Compromise Attack	
Layer Removing and Adding Attack	
Forward and Backward Security	
Semi-Trusted and/or Malicious Cloud Security	
Background Study	160
A CASE STUDY ANALYSIS ON VOICE PATHOLOGY MONITORING USING BIG	
DATA ANALYTICS	
Subjective Approach	
The Invasive Approach of Diagnosis	
The Non-Invasive Approach to Diagnosis	
DISADVANTAGES OF SUBJECTIVE METHODS	163
Experience of the Doctor	
The Severity of the Pathology	
The Rating Scale Used	
Speaking Style	
Discussed System	
ELM	
CHARACTERISTICS OF ELM	
Steps For The Discussed Voice Pathology Detection System	166
Results Obtained	167

CONCLUSION	169
CONSENT FOR PUBLICATION	170
CONFLICT OF INTEREST	170
ACKNOWLEDGEMENTS	170
REFERENCES	170
SUBJECT INDEX	396

### PREFACE

This book aims to compile innovative methods and literature related to telehealth and telemedicine that will assist in determining whether there is a need or urgency to intervene, as well as the risk to healthcare workers. Telehealth refers to a wide range of technology and services used to provide patient care and improve the overall healthcare delivery system. Telehealth is distinct from telemedicine because it encompasses a broader range of remote healthcare services.

The content presented in this book offers a variety of methods/techniques that will provide an effective and sustainable solution for precaution, prevention, and treatment to stem the spread of the COVID-19 virus. The Internet of Things (IoT) in Telemedicine, Artificial Intelligence for Remote Patient Monitoring System, Convolutional Neural Networks for Skin lesions prediction, Telemedicine with machine learning, Covid-19 virus contact tracing via mobile app, IoT and Cloud convergence in healthcare exploration analysis, and Lung cancer classification and detection using deep learning technique, have all been thoroughly covered. This edited book also sheds light on upcoming trends, challenges, and future research directions in telehealth and telemedicine for the control of infectious diseases. We editors believe that this book will help the researchers, students, academicians, and medical practitioners know and adopt state-of-the-art technologies in telemedicine.

We would like to express our heartfelt gratitude to our reviewers, who have helped despite their hectic schedules. Thank you very much to all our authors for submitting their work. We would like to express our heartfelt gratitude to Bentham Science Publishers for accepting our proposal to edit this book and for their unwavering support throughout the editing process. Thank you to everyone who has contributed, directly or indirectly, to the completion of this edited book.

We believe the efforts we rendered for editing the book are worthwhile only if this book is of any use to the ordinary end-users of our society. This gratification will motivate us to produce more edited publications that will benefit society.

> **G. Madhu** Professor, Department of Information Technology VNR Vignana Jyothi Institute of Engineering & Technology Hyderabad- 500 090, Telangana, India

#### Sandeep Kautish

LBEF Campus, Kathmandu (Nepal) In Academic Collaboration with Asia Pacific University, Malaysia

# **List of Contributors**

Ankit Raj Gaddam	Department of Computer Science and Engineering, VNR Vignana Jyothi Institute of Engineering and Technology Pragathi Nagar, Hyderabad, India- 500090
Avinash Sharma	Maharishi Markandeshwar Deemed to be University, Ambala, Haryana, India
Aashrita Roy P	Department of EIE, VNR Vignana Jyothi Institute of Engineering and Technology, Pragathi Nagar, Hyderabad-500090, India
Apoorva D	UG Scholars, Department of Information Technology, PSG College of Technology, Tamil Nadu, India
Boppuru Rudra Prathap	Department of Computer Science and Engineering, CHRIST (Deemed to be University), Kanminike, Bengaluru – 560074, Karnataka, India
Brahmananda Reddy. A	Department of Computer Science and Engineering, VNR Vignana Jyothi Institute of Engineering and Technology, Pragathi Nagar, Hyderabad, India- 500090
B V Kiranmayee	Department of Computer Science and Engineering VNR Vignana Jyothi Institute of Engineering and Technology, Hyderabad, India
Ch. Priyank	Department of EIE, VNR Vignana Jyothi Institute of Engineering and Technology, Pragathi Nagar, Hyderabad, India- 500090
Deepak Sukheja	Department of Computer Science and Engineering VNR Vignana Jyothi Institute of Engineering and Technology, Hyderabad, India
Durgesh Mishra	Professor (CSE) and Director Sri Aurobindo Institute of Technology, Indore, MP, India
Girish P. Bhole	Associate Professor, Veermata Jijabai Technological Institute, Matunga, Mumbai, India
Hari Murthy	Department of Electronics and Communication Engineering, CHRIST (Deemed to be University), Kanminike, Bengaluru – 560074, Karnataka, India
Junhua Ding	Department of Information Science, University of North Texas, Denton, Texas, USA
Javeriaya Fathima	Department of Computer Science and Engineering, VNR Vignana Jyothi Institute of Engineering and Technology, Pragathi Nagar Hyderabad, India- 500090
Jeevan Galipelli	Department of Computer Science and Engineering, VNR Vignana Jyothi Institute of Engineering and Technology, Pragathi Nagar, Hyderabad, India- 500090
Kukatlapalli Pradeep Kumar	Department of Computer Science and Engineering, CHRIST (Deemed to be University), Kanminike, Bengaluru – 560074, Karnataka, India
Mani Kumari	Mechanical Department, Osmania University, Hyderabad, India
Moushita Patnai	School of Computer Engineering, Kalinga Institute of Industrial Technology, Deemed to be University, Bhubaneswar, Odisha, India
Muhil Varsini S	Department of Information Technology, PSG College of Technology, Tamil Nadu, India

Malaya Nayak	IT Buzz Ltd, Executive Director, 6th Floor, Whitehall House, 41 Whitehall, London SW1A 2BY
Ravi B	Department of EIE, VNR Vignana Jyothi Institute of Engineering and Technology, Pragathi Nagar, Hyderabad, India- 500090
Seema Yadav	Veermata Jijabai Technological Institute, Matunga, Mumbai, India
Sharmila K.	Department of CSE, Vaagdevi Engineering College, Warangal, Telangana, India
Sravanthi T.	Department of CSE, Vaagdevi Engineering College, Warangal, Telangana, India
Subitsha T	UG Scholars, Department of Information Technology, PSG College of Technology, Tamil Nadu, India
Sunil Kumar Talluri	Department of Computer Science and Engineering VNR Vignana Jyothi Institute of Engineering and Technology, Hyderabad, India
Sagar Yeruva	Department of Computer Science and Engineering, VNR Vignana Jyothi Institute of Engineering and Technology, Pragathi Nagar, Hyderabad, India- 500090
Sunil Shatagopa	Department of Computer Science and Engineering, VNR Vignana Jyothi Institute of Engineering and Technology, Pragathi Nagar, Hyderabad, India- 500090
Srujana Gundu	Department of Computer Science and Engineering, VNR Vignana Jyothi Institute of Engineering and Technology, Pragathi Nagar, Hyderabad, India- 500090
Sushruta Mishra	School of Computer Engineering, Kalinga Institute of Industrial Technology, Deemed to be University, Bhubaneswar, Odisha, India
Vinay Jha Pillai	Department of Electronics and Communication Engineering, CHRIST (Deemed to be University), Kanminike, Bengaluru – 560074, Karnataka, India
V. Janaki	Department of CSE, Vaagdevi College of Engineering, Warangal, Telangana, India

### **Applications of Internet of Things in Telemedicine**

Kumari K Anitha<sup>1,\*</sup>, Avinash Sharma<sup>2</sup>, T Subitsha<sup>1</sup>, Varsini S Muhil<sup>1</sup> and D Apoorva<sup>1</sup>

<sup>1</sup> Associate Professor, UG Scholars, Department of Information Technology, PSG College of Technology, Tamil Nadu, India

<sup>2</sup> Professor, Department of Computer Science and Engineering, Maharishi Markandeshwar University, Mullana, Haryana, India

**Abstract:** The term 'telemedicine' is referred to as healing remotely with the help of digital technologies by healthcare providers to detect and treat sufferers. Due to necessary physical distancing and lack of appropriate treatments during the Covid-19 pandemic times, telemedicine has proven to be a secure interactive mechanism between patients and medical professionals. The telemedicine framework is part of the Internet of Medical Things (IoMT) since it allows many medical devices to connect and share data. IoT has a lot of benefits in Telemedicine. It aids doctors in gaining access to vital data from medical devices, real-time monitoring of patients, assisting sick and elderly people, and distant medical support. Apart from benefits for patients, it also benefits hospitals and insurance companies. Moreover, distant monitoring of a patient's condition tends to shorten hospital stays. It has a huge effect on lowering healthcare costs and enhancing treatment methods. Many wearable devices, like heart rate monitoring devices, blood pressure monitoring devices, glucometers, etc., provide a way to access the patient's health information. The proposed study revealed different applications of IoT in healthcare for various diseases and disorders, various medical sensors, and notable wearable devices in healthcare.

**Keywords:** Internet of Medical Things (IoMT), Internet of Things, IoT healthcare, Medical sensors, Telemedicine.

### INTRODUCTION

The world has shrunk in size as a result of technological advancements, and individuals increasingly interact with things as well as other people. Everything may now be internet-connected due to the Internet of Things.

<sup>\*</sup> **Corresponding author Anitha Kumari K:** Associate Professor, UG Scholars, Department of Information Technology, PSG College of Technology, Tamil Nadu, India; Tel: +91-9842525820; E-mail: anitha.psgsoft@gmail.com

G. Madhu, Sandeep Kautish, A. Govardhan, Mathura Thapliyal & Avinash Sharma (Eds.) All rights reserved-© 2022 Bentham Science Publishers

The Internet of Things connects multiple devices. As a result, this notion makes life much easier for humans. Since the Middle Ages, one of the most pressing issues people have faced has been health.

Even though health conditions are becoming more prevalent, the globe lacks sufficient health professionals to address them. Health issues are one of the major concerns of governments and organizations in developing economies. A key issue is a lack of facilities to provide home therapy. It has piqued the interest of IoT experts, and it is the most promising option we have since IoT allows people to control their health problems while still receiving assistance in critical situations. Doctors, on the other side, can simply manage and consult patients.

Numerous innovative IoT apps have been created to assist doctors and healthcare officials throughout the years. IoT aids healthcare in providing better functionality by enabling patient administration, medical recordkeeping, healthcare emergency preparedness, treatment supervision, and other services, all of which contribute to the overall quality of service applications. IoT is used in hospitals to continually monitor patients and deliver real-time health care services.

The IoT can properly track people, services, and objects. As a consequence, examining the data yields precise findings. As in the health sector, precise data leads to the most effective treatments. Through IoT, clinicians may use connected instruments to monitor vital signs as well as other biometric data of patients. As a result, illnesses and issues might be identified rapidly. IoT allows hospitals and ambulance services to be alerted rapidly whenever patients want their services. Additionally, IoT allows roads and traffic signals to be regulated to enable ambulances to get to the clinic fast.

The quick increase in population has created several obstacles for health care, eventually resulting in a lack of healthcare resources. It is critical to tackle these problems and give a quick remedy based on minimal available resources. Because of its ease of use, IoT, smartphone, and internet connectivity give the greatest option. The primary goal of IoT-based medical care is to deliver a great user experience at a reasonable cost while also improving the quality of life. The main purpose of the Internet of Things is to link patients with chronic conditions to access healthcare resources and to offer them trustworthy, efficient, and intelligent healthcare services [1].

Mobile computing, in turn, delivers services to IoT through mobile phone services, applications, and the m-health medical system. M-health helps the Internet of Things by providing features such as portability, IP connection, low battery utilization, and security. IoT can keep people healthy by reminding them to perform the essential steps to stay healthy. People are familiar with smart

### Internet of Things

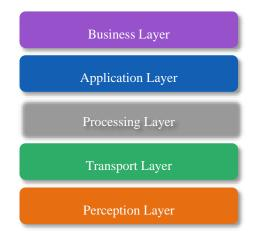
wearable gadgets. IoT can maintain physical fit by reminding them to take the essential steps to stay healthy. People are familiar with wearable medical gadgets, and they have influenced the wellness domain [2].

Physicians can communicate with patients more effectively than before with such facts, and people are happy with their treatments. Even though IoT promises to enhance patient care, increase healthcare services and workflows, continually enhance, and generate cost reduction, there are enough challenges to solve. Confidentiality, security, availability, and technical difficulties were among the challenges. IoT is indeed a relatively new idea like many health care providers and patients, particularly the aged, who stand to profit from it more. The application of IoT in medical care, on the other hand, is unavoidable [3].

### **IOT ARCHITECTURE FOR THE HEALTHCARE DOMAIN**

There is no broadly agreed-upon structure for the Internet of Things. Several researchers have identified various designs [4 - 6].

Fig. (1) shows the five-layered architecture of IoT. The IoT framework in health care delivery is made up of five main levels they are,



**Fig. (1).** Five layered architecture of IoT.

### **Perception Layer**

The physical layer, which contains sensors for perceiving and receiving information about the surroundings, is the perception layer. It detects physical characteristics or recognizes other smart things in the surroundings. Its capabilities are also employed to receive and interpret sensor data.

### **CHAPTER 2**

# Adopting Artificial Intelligence for Remote Patient Monitoring and Digital Health Care

K. Sharmila<sup>1,\*</sup>, V. Janaki<sup>2</sup> and T. Sravanthi<sup>3</sup>

<sup>1</sup> Department of CSE, Vaagdevi Engineering College, Warangal, Telangana, India

<sup>2</sup> Department of CSE, Vaagdevi College of Engineering, Warangal, Telangana, India

<sup>3</sup> Department of CSE, Vaagdevi Engineering College, Warangal, Telangana, India

Abstract: The COVID-19 pandemic has created a new culture in the working style in all fields across the globe. While trauma is continuing to rise in many parts of the world, some countries are now working to sustain the stress and are recreating their health and economies. In a few developing countries, there is a shortage of doctors, and treatment is not being provided to all patients due to the lack of time that doctors can spend with patients. In such a situation, getting appointments and treatment is always a challenge for patients and elderly people who cannot resist longer waiting times. Another rising problem is the restriction on visiting the hospitals during the pandemic spread time, except in emergencies. To overcome this problem, we are proposing a Remote Health Monitoring Application for patients, which helps all categories of people consult the doctor over the telephone, explain their symptoms, and get their required treatment. In this chapter, we will discuss a Health Monitoring Application that employs Artificial Intelligence, which enables the patient to consult the doctor remotely and get treatment through digital mode.

Keywords: Artificial Intelligence, Digital Health Care, Remote Health Monitoring Application, Telemedicine.

### INTRODUCTION

The implementation of Artificial Intelligence in the field of health informatics enhances the provision of improving the quality and effectiveness of the decisionmaking process regarding the health condition of a patient. Its integration in treating a patient remotely, not only supports collecting the complete healthrelated information about the patient, but also in analyzing the health record by learning from the real-time data. This automatically can make improvements in making predictions on the patient's health condition in the near future [1].

G. Madhu, Sandeep Kautish, A. Govardhan, Mathura Thapliyal & Avinash Sharma (Eds.) All rights reserved-© 2022 Bentham Science Publishers

26

<sup>\*</sup> Corresponding author K. Sharmila: Associate Professor, Department of CSE, Vaagdevi Engineering College, Warangal, Telangana, India; E-mail: sharmilakreddy@gmail.com

### Adopting Artificial Intelligence Emerging Computational Approaches in Telehealth and Telemedicine 27

In a remote health monitoring system, the patient suffering from ill health can get an appointment online and get treated by a doctor. Based on the condition of the patient, he will be under the remote observation of the doctor [2].

The remote health monitoring system and digital health care present an effective solution to control and monitor a growing number of patients, especially elderly patients and those people who require emergency health support [2]. They can be implemented with Artificial Intelligence and the Internet of Things, operated with an application installed on a mobile phone. They can be connected to a wearable device that establishes a connection between the device and the patient, thereby generating visual analytics for gaining insight into the patient's information [3].

A few decades ago, gaining access to all the information through our fingertips was a distant dream. Nevertheless, the world has witnessed revolutionary changes in the recent past, leading to the complete transformation of our lives [4 - 6]. The world of computers and Information Technology has risen completely and has now led to Industry 4.0, the amalgamation of recent trending technologies like Cloud Computing, Internet of Things, Artificial Intelligence, Machine Learning, Cognitive Computing, Cyber Security, and many more. The inclusion of all these technologies in our daily routine has created a niche for a new digitalized lifestyle [5, 6].

Artificial Intelligence and the Internet of Things are the cutting-edge technologies in this era that enable electronic gadgets and devices to perform cognitive tasks like human beings. These tasks include understanding, identifying, thinking, learning, problem-solving, and decisions making. It was initially developed as a technology that can act with human intelligence, but it got progressed in many ways, more than expected. The usage of the Internet has been growing radically, and so has the amount of data storage on the cloud, which has created an implausible advancement in data collection, processing, and computation power. The human-alike intelligent systems are able to be adapted over diverse areas, thus enabling connectivity through the Internet of Things [4, 5].

As the capability of Artificial Intelligence algorithms and their implementation have been intensively growing, its utilization is also being expanded to many fields, which was possible through the true transformation ability of the technology. While Artificial Intelligence has a true potential to transform technology in diverse areas, its adaption to a specific sector provides an opportunity to fulfill the needs of that sector by including the emerging technology [5]. Artificial Intelligence can benefit many sectors like Healthcare, Agriculture, Education, Transportation and Logistics, Traffic management, Smart

Sharmila et al.

Cities, Smart Home Automation, Smart kitchens and Appliances, and many more [6].

Artificial Intelligence, combined with the Internet of Things is a cluster of technologies that allows devices to act with advanced levels of intellect and perform the same tasks as human abilities of sensing, understanding, and acting accordingly. This process thereby enables the audio and video processing of the device to actively observe and distinguish the world around it by acquiring and processing data in terms of images, sound, and speech [7, 8]. Human-like abilities are applied by learning from past experiences and getting adapted. Every application has lots of data, which is one of the main driving sources for Artificial Intelligence and IoT solutions, and it is always a challenge to handle a large amount of data, ensuring privacy and security [8]. In this chapter, we discuss different methods of implementing Artificial Intelligence in diverse areas of health care, especially in the field of telemedicine.

### LITERATURE SURVEY

Health care plays a vital role and forms a major part of a nation's development. The COVID-19 pandemic has brought a lot of changes in the lives of people across the globe. Every country is conducting a lot of research in health care and is focussing on treating illness. The world is now undergoing a revolutionary transformation towards health-based research and approaches. As Artificial Intelligence is an emerging technology, it is very important to understand and analyze how it can be implemented and applied with reference to the healthcare context. Artificial Intelligence provides automation and recommendations through a wide variety of tools and visualizes the data for easy understandability of the user [9, 10].

### **Overview of Telemedicine**

Telemedicine can be defined as the usage of cutting-edge technologies in the health sector perspective to reduce the time and effort taken by the patient to meet a doctor personally. The technology used to bridge the gap of distant medical assistance using communication and technology benefits both the doctor and the patients too. It came into existence during the last century itself [11 - 13].

Telemedicine provides health services to people who seek healthcare facilities through information technology and the Internet. It reduces the time and travel between the doctor and patients. Usage of Telemedicine had come to arise during the COVID-19 pandemic when the general public was not permitted to go out for a visit to a doctor due to the guidelines framed by the respective national governments [4, 14]. It is mainly used to overcome the travel time and waiting

# **Prediction of Skin lesions (Melanoma) using Convolutional Neural Networks**

Deepak Sukheja<sup>1,\*</sup>, B V Kiranmayee<sup>1</sup>, T. Sunil Kumar<sup>1</sup>, Malaya Nayak<sup>2</sup> and Durgesh Mishra<sup>3</sup>

<sup>1</sup> Department of CSE, VNR Vignana Jyothi Institute of Engineering and Technology, Hyderabad, India

<sup>2</sup> IT Buzz Ltd, Executive Director, 6th Floor, Whitehall House., 41 Whitehall, London

<sup>3</sup> Sri Aurobindo Institute of Technology, Indore, MP, India

Abstract: Nowadays, computational technology is given great importance in the health care system to understand the importance of advanced computational technologies. Skin cancer or skin disease (melanoma) has been considered in this chapter. As we know, the detection of skin lesions caused by exposure to UV rays over the human body would be a difficult task for doctors to diagnose in the initial stages due to the low contrast of the affected portion of the body. Early prediction campaigns are expected to diminish the incidence of new instances of melanoma by lessening the populace's openness to sunlight. While beginning phase forecast campaigns have ordinarily been aimed at whole campaigns or the public, regardless of the real dangers of disease among people, most specialists prescribe that melanoma reconnaissance be confined to patients who are in great danger of disease. The test for specialists is the way to characterise a patient's real danger of melanoma since none of the rules, in actuality, throughout the communities offer an approved algorithm through which melanoma risk may be assessed. The main objective of this chapter is to describe the employment of the deep learning (DL) approach to predict melanoma at an early stage. The implemented approach uses a novel hair removal algorithm for preprocessing. The kmeans clustering technique and the CNN architecture are then used to differentiate between normal and abnormal skin lesions. The approach is tested using the ISIC International Skin Imaging Collaboration Archive set, which contains different images of melanoma and non-melanoma.

Keywords: Convolutional Neural Networks, Deep Learning, Hair Removal, Melanoma, Sequential Model, Skin Lesions.

G. Madhu, Sandeep Kautish, A. Govardhan, Mathura Thapliyal & Avinash Sharma (Eds.) All rights reserved-© 2022 Bentham Science Publishers

<sup>\*</sup> **Corresponding author Deepak Sukheja:** Associate Professor, Department of CSE, VNR Vignana Jyothi Institute of Engineering and Technology, Hyderabad, India; E-mail: deepak\_s@vnrvjiet.in

### **INTRODUCTION**

### **DEEP LEARNING METHODS FOR HEALTH CARE**

Deep Learning (DL) and machine learning (ML) are tightly coupled and have been used in many applications of AI in image analysis, radiology, etc. Health care is the most important sector to be focused on uplifting human life. Nowadays, most of these things are implemented with many advancements as many people are using the internet rapidly for different purposes. There are many other applications in different domains to make the process of doing the tasks easier. Likewise, in health care, we have some applications like medicine delivery, online appointment booking, telemedicine, smart wrist bands, digital BP apparatus, digital oximeters, glucometers, etc [1]. These kinds of advancements reduce the need for human analysis of a sample of data. By making the applications work smart, human intervention is gradually reduced even in diagnosis, quantification, planning, monitoring, reconstruction, analysis, medical reporting, *etc.* DL is one such approach that helps in the analysis as a human does. To analyse the data, the layered architecture, *i.e.*, neural networks, is used. The tasks of mathematical translation are done to turn the raw input into a meaningful one [2].

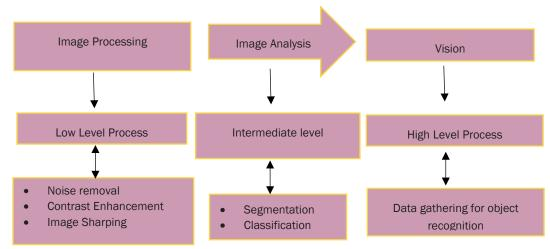


Fig. (1). Illustration of the Image analysis process.

Radiology, the department of diagnosing diseases, has its challenges. At times, few diagnoses cannot be made with the help of a human's naked eye. It is required to analyze the image of the affected portion of the body to diagnose it correctly at an earlier stage of the disease. To implement this without any human intervention (sometimes humans also make mistakes), the image analysis that

Prediction of Skin lesions Emerging Computational Approaches in Telehealth and Telemedicine 45

involves the image pre-processing followed by the analysis, helps us diagnose the disease [3]. The phase-wise process of image analysis is shown in Fig. (1).

In the process analysis, the digital image processing is done in different steps, as shown in Fig. (2) below.

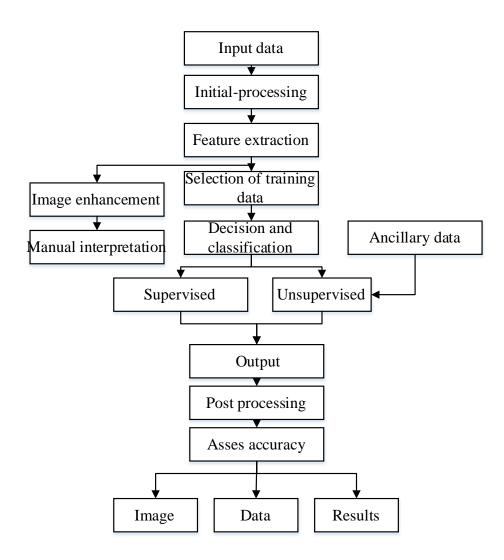


Fig. (2). Stage-wise flow diagram of Digital Image Processing.

### **CHAPTER 4**

### **Telemedicine using Machine Learning: A Boon**

Seema Yadav<sup>1,\*</sup>, Girish P. Bhole<sup>1</sup> and Avinash Sharma<sup>2</sup>

<sup>1</sup> Veermata Jijabai Technological Institute, Matunga, Mumbai, India

<sup>2</sup> Computer Science Department, Maharishi Markandeshwar Deemed to be University, Ambala, Haryana, India

Abstract: Telemedicine is a part of e-Health that employs information communication technologies (ICT) to transmit healthcare information required for educational and therapeutic purposes. Telehealth attempts to overcome the challenges in the delivery of health services due to distance, time, and challenging landscapes. It plays a significant role during floods and earthquakes. It enables better access and cost-effectiveness in both developing and developed world locations. The health sector has been dramatically influenced and affected by the Covid-19 pandemic with the adoption of improved technology that has allowed many people to access healthcare from the comfort of their homes. Remote follow-up and monitoring are also provided through Telemedicine as postoperative care. The possible scope and application of Artificial Intelligence techniques in the Telehealth area are discussed in this paper. The paper also focuses on different computational solutions involving machine learning and Artificial Intelligence to tackle the crisis. The methods focus on two major areas: 1) improvement in the quality of existing clinical practices, and service delivery. 2) the growth besides the support of innovative models for healthcare. The methods to improve quality include digital storage of patient data and large datasets, automation of manual tasks for CT scans, conducting X-rays and handling the emergency, and electronic consultation for diagnosis, treatment, and monitoring of patients. Innovative methods such as ICT and technology such as accelerometers, GPS, gyroscopes, motion sensors, and so on, are used in healthcare.

**Keywords:** Artificial Intelligence, E-Health, Healthcare, ICT, Machine Learning, Remote Monitoring, Telehealth, Telemedicine.

### INTRODUCTION

*Telemedicine* is communication with care providers or doctors through email or sharing of medical information online. It is a component of e-Health that uses communication technology and information for the conveyance of well-being care facilities to overcome distance and connect patients with doctors or providers.

G. Madhu, Sandeep Kautish, A. Govardhan, Mathura Thapliyal & Avinash Sharma (Eds.) All rights reserved-© 2022 Bentham Science Publishers

70

<sup>\*</sup> Corresponding author Seema Yadav: Veermata Jijabai Technological Institute, Matunga, Mumba, India; E-mail: ssyadav\_p17@ce.vjti.ac.in

### Telemedicine

### Emerging Computational Approaches in Telehealth and Telemedicine 71

Telehealth is not about the patient and the treatment provided by the doctor but also provides the knowledge of equipment [1]. In the United States, practicing *telemedicine* has a long history. At the beginning of 1960, NASA funded a Telemedicine project to provide healthcare to astronauts in space. In rural areas, since 1999, the Medicaid Service Centre has provided distant contact to specialists to meet the requirements of patients. Outpatient telemedicine services are only paid half the price of in-person specialist appointments. The spender is more worried approximately the increasing expenses of patients getting to healthcare regularly than they might be something else. Since we were all forced to stay at home during the Covid-19 outbreak, the Center for Medicare has made telemedicine a viable option for all patients.

Using mobile and wireless technologies is referred to as *mHealth* when we talk about telemedicine. Nowadays, there are many mobile applications that offer a range of services like mental and medical healthcare, health tips, reminders, and remote following of crucial signs utilizing our gadgets. These facilities perceive artificial intelligence and machine learning to provide solutions for problems that have afflicted healthcare.

In this chapter, we'll discuss numerous approaches that the healthcare framework has resisted to provide the highest level of service quality, as well as the usage of machine learning to improve the methods that are required to give healthcare. While discussing the usage of artificial intelligence in healthcare applications, various ethical issues are required.

### WHAT IS TELEMEDICINE?

Comparing telemedicine with physical consultation, where patients visit the clinic or hospitals nonetheless, rather than talking to the physician personally, telemedicine allows patients to have conversations with the specialist using video as well as audio, thus the patient visits the specialist virtually. IT technologies are used to distribute health-related services. Thus, *telemedicine* is a part of telehealth.

A telemedicine network involves three ends: 1) the communication link, 2) the patient end, and 3) the specialist's end. Since a significant amount of Indian citizens reside in rural areas, accessibility to appropriate healthcare facilities could be a challenge. In such cases, telemedicine plays an important role. Nevertheless, the Indian business needs to address numerous problems in advance so that telemedicine can become the standard.

Telemedicine helps facilitate the effective delivery of medical care in isolated areas, aging populations, and vulnerable groups for teleconsultation and Tele-

### 72 Emerging Computational Approaches in Telehealth and Telemedicine

education for the local doctors [2]. It is also helpful in postoperative care through remote monitoring and follow-up [3, 4]. An effective telemedicine initiative requires an active ecosystem comprised of patients, care providers, participating hospitals within the network, and information technology. Pre-emptive telemedicine governance helps to ensure an effective healthcare delivery system and improve the quality of experience.

### Need of Telemedicine

Medical experts are currently experiencing a great deal of difficulty. Firstly, there is extensive unavailability of doctors and nurses. The fact is that the doctors are very busy and don't have ample time to spend with the patients. It becomes difficult for them to gather the satisfactory history of the patient, which could be dangerous for appropriate findings and treatment. In addition to this, doctors cannot promise their crucial time to update themselves with the most recent cutting-edge findings in medicine. The actual study revealed that for analysis of all significant and latest literature [3], a primary care physician would take 29 hours per weekday. Due to this, the patients are receiving incorrect diagnoses besides the required quality treatment.

From the patient's point of view, it could be challenging to search for a specialist providing premier quality treatment. In rural areas, finding a doctor can be a challenging task. Moreover, some patients can't afford the fees of visiting doctors.

According to the most recent assessment of current telehealth advancements, there are two motivations for change:

1. High volume demand and associated data become more challenging due to the physical gathering of patients, and clinicians.

2. Applications with high criticality, in which highly specialized competence is needed now at a particular time for the medical requirement.

Telehealth can use ICT tools to report concerns with unsatisfied demand for healthcare services compared to supply. Artificial Intelligence (AI) can help solve this challenge by using complex algorithms to match the availability of a healthcare professional with relevant medical competence to the use of such experience in the immediate area.

Telehealth has many operational issues, such as the communications link going down or if the doctor is unavailable physically. AI may help in such situations by giving ways in-person or digital communications, addressing the issues that

### **CHAPTER 5**

### **CoviCare: An Integrated System for COVID-19**

# Sagar Yeruva<sup>1,\*</sup>, Junhua Ding<sup>2</sup>, Ankitraj Gaddam<sup>1</sup> and A Brahmananda Reddy<sup>1</sup>

<sup>1</sup> Department of Computer Science and Engineering, VNR Vignana Jyothi Institute of Engineering and Technology, Pragathi Nagar, Hyderabad, India- 500090

<sup>2</sup> Department of Information Science, University of North Texas, Denton, Texas, USA

Abstract: Pandemics are large-scale infectious disease outbreaks that can dramatically increase morbidity and mortality over a wider geographic region and trigger substantial economic, social, and political damage. Currently, the world is facing the coronavirus (COVID-19) pandemic. COVID-19 is considered a dangerous disease affecting all entire humanity and reports death cases in the thousands each day (as per the source from Wikipedia, it is 3,690,000 deaths and 172,000,000 cases identified as COVID-19 positive as of 04-June-2021) and quietly throws dangerous bells on the entire humanity, causing health emergencies in every country, worldwide. Due to the ongoing pandemic, the healthcare infrastructure has been stretched. With the limited healthcare infrastructure and the number of COVID-19 cases spiking up, many countries have opted to treat their patients from the patient home, providing at-home medical facilities and continuous monitoring by medical officials at regular intervals. Health is of considerable importance in the new global situation. Providing smart healthcare is important for all people to monitor continuously and maintain good health. A powerful new mobile application and the usage of machine learning techniques can be an innovative solution to the healthcare problems in these pandemic times for patient management and disease management. This solution can directly impact clinical decision-making. The proposed mobile application is a utility tool for COVID-19 patients during and after the quarantine period/home isolation. This application is aimed at being a friendly interface that can record every detail of COVID-19 patient activity from the day of admission to the day of discharge. This facilitates the proposed system to record all symptoms, medication, responses to medicine, diet aspects, and physical and mental aspects of the patients. The proposed system is designed in such a way that we can get the data from the application that monitors the person's health activities, and that data will be used for the analysis to extract useful information by using machine learning techniques. The data that is collected from each patient is provided to the machine learning domain to find common features and patterns that help us to gain further insights into the disease and could help to develop better medications, vaccine development, immunisation knowledge base, recovery aspects,

G. Madhu, Sandeep Kautish, A. Govardhan, Mathura Thapliyal & Avinash Sharma (Eds.) All rights reserved-© 2022 Bentham Science Publishers

88

<sup>\*</sup> **Corresponding author Sagar Yeruva:** Department of Computer Science and Engineering, VNR Vignana Jyothi Institute of Engineering and Technology, Pragathi Nagar, Hyderabad, India- 500090; E-mail: sagar\_y@vnrvjiet.in

### **Emerging Computational Approaches in Telehealth and Telemedicine** 89

and symptomatic approaches for the future generation. This knowledge extracted from the machine learning techniques can be used for better treatment and prediction of disease at the initial stages, which could mitigate the life risk and help to stop the spread of the disease.

**Keywords:** Coronavirus, CoviCare, COVID-19, Data Analysis, Data Collection, Machine Learning.

### **INTRODUCTION**

The coronavirus outbreak has spread throughout the globe. The COVID-19 coronavirus pandemic is the most pressing global health catastrophe of our time in this century, posing the biggest threat to humanity since WWII. The virus has spread and conquered every continent in the world except Antarctica, after its first identification in Asia (China) in December 2019. The human family is bearing an almost unimaginable burden of loss, as we have already surpassed the horrific milestone of more than three million fatalities globally. However, in addition to being a health disaster, the pandemic is also a continuous socioeconomic calamity. It has the potential to have devastating social, economic, and political consequences in whatever country it strikes, leaving profound and long-lasting scars [1].

The rapidly rising incidence of severe acute respiratory syndrome coronavirus 2 (SARS-CoV-2) [2] infections has necessitated a surge in public health efforts to better understand and characterise the new virus's epidemiology, considering infection risk factors and predictors of future consequences to gain a better understanding of the 2019 coronavirus disease (COVID-19) pandemic. The pandemic's rapid spread, on the other hand, poses an unprecedented challenge in terms of gathering exposure data to characterise the full scope of the epidemic's severity, thwarting efforts to disseminate reliable information on time to influence public health preparation and clinical management. An adaptable system for real-time data collection and analysis that encompasses the continuum of subclinical and acute presentations and addresses inequalities in diagnosis, treatment, and clinical performance is also urgently required. Taking care of this priority would enable more precise illness incidence estimates, risk-reduction measures to encourage the allocation of limited research resources, and proper quarantine and treatment for those impacted [3].

We believe that being able to forecast COVID-19 patients using clinical factors and a simple computer model would be extremely beneficial in solving the global shortage of COVID-19 testing capacity. Many governments and institutions are unable to provide adequate testing resources, leaving healthcare systems in a state of deprivation. Identification of the disease's most happening hotspots and

### CoviCare

targeted action against locations and individuals with the disease is one of their most potent tools for controlling the epidemic. The severity of the testing gap demands COVID-19 detection techniques that make use of available resources in local healthcare facilities. We propose developing a disease prediction model based on clinical factors and standard clinical laboratory testing.

Hence, producing a system that records all the activities of the patient with the mobile application and later using that data to create knowledge and insights into the disease will help the medical systems to provide proper care and facilities to curb the disease and end the pandemic, which also uplifts the socio-economic nature of the country.

The introduction section concludes here, and the next section introduces us to the related work done at the international level as well as at the national level, and the following section is about the proposed work with the working flow model, methodology design, and analysis of data. The next section is the implementation, which explains the detailed work of the proposed work. The closing section is the conclusion that concludes the work with references.

### **RELATED WORKS**

### **International Status**

In the current scenario, this virus is spreading from China (City of Wuhan) [4] and all over the world. Most countries are getting destroyed in all aspects, such as social, economic, and cultural communities, and they are having difficulties surviving their families, organizations, industries, and government sectors in any way. There is a need to analyse the pre and post-implications of COVID-19 and its associated viral infections on the respiratory systems in terms of health and wealth perspectives across the world [5].

The study [6] dated March 22, 2020, shows that the effect of COVID-19 will be felt more in the next few months/years. According to Dr. Ramanan Laxmi Narayanan of the Centre for Disease Dynamics in Washington and a lecturer at Princeton University, 30-50 crore people will be affected in India by July, with 10-12 lakh deaths, which is another alarming sign, particularly in the context of the Indian scenario.

The availability of health care, medicine, and other aspects like diagnosis methods is quite challenging. Among the three stages identified for COVID-19, the first stage and its early diagnosis are quite complicated and need to be done as soon as possible. The statistics also show the following [7] in Table 1, where COVID-19 has its effects on people over 50 years of age. It will be more critical as the age is

### **CHAPTER 6**

# **CoviCare: Current Trends and Challenges of Telemedicine in India: A Case Study on Patient Satisfaction.**

Hari Murthy<sup>1,\*</sup>, Kukatlapalli Pradeep Kumar<sup>2</sup>, Boppuru Rudra Prathap<sup>2</sup> and Vinay Jha Pillai<sup>1</sup>

<sup>1</sup> Department of Electronics and Communication Engineering, CHRIST (Deemed to be University), Kanminike, Bengaluru – 560074, Karnataka, India

<sup>2</sup> Department of Computer Science and Engineering, CHRIST (Deemed to be University), Kanminike, Bengalur – 560074, Karnataka, India

Abstract: The Indian economy has been witnessing remarkable economic growth in recent times, but the increasing healthcare overheads are still a major challenge. Telemedicine is a distant health service that uses electronic methods to diagnose, treat, and prevent disease and damage, as well as to conduct research and educate health care practitioners. Because of the diversified geography, challenging terrain, and a large number of people, it helps to bridge the gap between resources and demand in the healthcare system. It provides a chance for successful collaboration between primary and secondary healthcare centers, as well as reaching out to the rural masses. The Internet of Things (IoT), artificial intelligence (AI), machine learning (ML), and big data science have emerged as promising technologies. All patient data may be transferred to the cloud for continued monitoring, which can then be consulted by medical specialists at any time and from anywhere. With the increasing use of cyberspace for teleconsultation, data storage, data protection, and confidentiality obligations become imperative. The Telemedicine Guidelines of India (2020) are the first step in standardizing teleconsultation services in India. A case study was conducted to determine the level of satisfaction among the patients from the telemedicine aspect. A sample size of 100 individuals was collected on various parameters namely, age, marital status, education, gender, income, income category, and telemedicine satisfaction. IBM's SPSS tool was used to understand the statistical aspects. In almost all cases, the survey showed that the patients had good feedback which shows that telemedicine is the way forward where patients can consult with doctors in the comfort of their homes instead of visiting clinics. The goal of the chapter is to explore the current state of telemedicine in India, as well as its uses, problems, and future potential.

<sup>\*</sup> **Corresponding author Hari Murthy:** Department of Electronics and Communication Engineering, CHRIST (Deemed to be University), Kanminike, Bengaluru – 560074, Karnataka, India; E-mail: hari.murthy@christuniversity.in

G. Madhu, Sandeep Kautish, A. Govardhan, Mathura Thapliyal & Avinash Sharma (Eds.) All rights reserved-© 2022 Bentham Science Publishers

**Current Trends** 

Keywords: AI, Challenges, Data Science, Machine Learning, Telemedicine.

### **INTRODUCTION**

It is often seen that a visit to the physician requires the person to take time off work or make childcare arrangements. People with persistent medical issues or a compromised immune system are vulnerable to acquiring an infection while at the doctor's office due to proximity to other patients. Healthcare delivery can be made more accessible by combining advanced technology with high-quality network services. The term telemedicine was first introduced in the 1970s and refers to remote healing. [1]. It is the use of ICT-Information and Communication Technology to improve patient outcomes by increasing remote access to treatment and medical information. Telemedicine is a more advantageous technology that can assist individuals to obtain preventative therapy and improve their long-term health. This is especially true for people who are unable to receive appropriate care due to financial or geographical constraints. The technology allows patients to get medical care at a time that is convenient for both the physician and the patient while ensuring that both the patient and caregivers are safe. Clinics have discovered that telemedicine helps them augment their revenue by allowing them to see more patients albeit at lower operating costs.

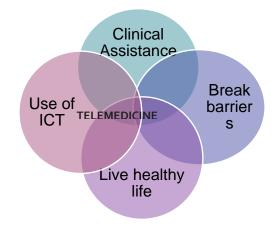


Fig. (1). Aspects of Telemedicine – The use of ICT for clinical assistance by breaking geographical barriers and allowing people to lead a healthy life.

People distinguish between telemedicine and telehealth, with the former referring to services only given by doctors and the latter referring to services provided by all health professionals, including nurses, pharmacists, and others. Fig. (1) depicts the four fundamental aspects of telemedicine – the use of ICT for providing

Murthy et al.

clinical assistance that would connect patients from remote locations to health care centers and help them live a healthy life. According to the Indian Medical Council, telemedicine is the delivery of health care services, where distance is a critical factor, by all health care professionals using information and communication technologies for the exchange of valid information for the diagnosis, treatment, and prevention of disease and injuries, research and evaluation, and for the continuing education of health care providers, all in the interests of advancing the health of individuals and their communities. Tele-health is defined as the delivery and facilitation of health and health-related services including medical care, provider and patient education, health information services, and self-care *via* telecommunications and digital communication technologies [2].

Medical consultation, remote patient monitoring, and remotely guided treatment are parts of telemedicine in a nutshell [3]. Healthcare practitioners can evaluate, diagnose, and treat patients remotely utilizing digital communication technologies, eliminating the need for in-person visits. Medical consultations, follow-up appointments, self-management advice, rehabilitation, and medication management are just a few of the therapeutic services that are delivered *via* secure video and voice connections [4]. People can use this technology to take blood pressure medication, renew prescriptions, and remember appointments. Patients may also send physicians an email describing their symptoms, undergo a series of self-tests, and enroll in step-by-step training programs customized to their illness. Electronic health technology simplifies chronic illness management in all circumstances by putting care monitoring applications and cellphones in the hands of patients. In the event of an emergency, a personal health report will immediately offer vital information to emergency responders, such as diagnoses, medications, drug preferences, and the doctor's contact information. The technology aids clients in organising their medical records in one secure area [5].

The work's goal is to examine current trends and difficulties in the adoption of telemedicine in India. The chapter has been organized into the following sections:

- a. The first section looks into the history of telemedicine both in a global as well as in an Indian context.
- b. Next, the types and applications of telemedicine are discussed.
- c. The legal issues associated with the practice and implementation of telemedicine are put forth.
- d. The integration of IT into telemedicine is then showcased followed by a case study.

### **CHAPTER 7**

# IoT and Cloud Convergence in Healthcare: An Exploration Analysis

Moushita Patnaik<sup>1</sup> and Sushruta Mishra<sup>1,\*</sup>

<sup>1</sup> School of Computer Engineering, KIIT Deemed to be University, Bhubaneswar, Odisha, India

Abstract: IoT and cloud are the fastest growing technologies today. The convergence of IoT and cloud opens up various new horizons. In the last few years, this convergence of IoT and cloud architecture has dominated not only the research field but also the business sector. The compatibility of these two entirely versatile ideas is their ability to manage the app, user interfaces, and the data stream simultaneously, especially in a high-performance support structure. But along with the advantages comes some disadvantages as well. The major concerns in the IoT - cloud convergence are privacy and security. Therefore, confidentiality must be maintained at all costs. The chapter discusses some prime benefits of IoT and cloud convergence issues and also the challenging concerns of those. This chapter discusses the issues concerned with IoT - cloud convergence and possible solutions to overcome those issues. Later privacy issues of IoT are presented. Then, a case study denoting a pathology tracking model using big data analytics is presented in detail.

**Keywords:** Big data, Cloud, Extreme Learning Machine, Healthcare, Internet of Things (IoT), Voice Pathology.

### **INTRODUCTION**

It is a widely accepted fact that healing happens faster in the comforts of home. Hospital environments can be very stressful for patients, especially senior citizens and children. Smart healthcare aims at keeping hospital interactions as minimal as possible by making the diagnosis and treatment procedure faster [1]. The world population keeps rising every minute, and so does the number of people who face a health issue. Unfortunately, our healthcare system does not have as many doctors to attend to every patient individually. Smart healthcare helps optimize this doctor-patient ratio such that all patients can get the attention they require. It prioritizes fatal diseases over non-critical ones. Smart healthcare ensures that all

G. Madhu, Sandeep Kautish, A. Govardhan, Mathura Thapliyal & Avinash Sharma (Eds.) All rights reserved-© 2022 Bentham Science Publishers

140

<sup>\*</sup> Corresponding author Sushruta Mishra: School of Computer Engineering, Kalinga Institute of Industrial Technology, Deemed to be University, Bhubaneswar, Odisha, India; E-mail: sushruta.mishrafcs@kiit.ac.in

Cloud Convergence

the available resources at a given point in time are used to their maximum potential.

# SOME OF THE LATEST TECHNOLOGIES IN IMPLEMENTATION ARE

### **Clustered Regularly Interspaced Short Palindromic Repeats (CRISPR)**

This technology harnesses the neural mechanism of the bacteria and identifies the DNA strands which are infected. It then cuts out those infected strands. It helps to cure the disease from the root [2]. This is the most advanced smart healthcare technology yet.

### • Telehealth

This technology helps patients to derive healthcare advice through their digital devices. By 2025, the global telehealth market is expected to be worth \$113.1 billion.

### • Virtual Reality

Even though virtual reality has been in the market for a long time now, its applications in healthcare are only beginning. Virtual reality would be helpful in diagnosis, treatment plans, and preparation for the procedure.

### • Precision Medicine

Precision medicine prevents the painful procedure of surgery if medicine can cure the disease. These medicines directly attack the tumor or the virus and weaken them thus curing the disease.

### Artificial Organs

Getting an organ donor is almost impossible. In a few years, that won't be a problem at all. Scientists have been able to design synthetic organs, blood vessels, *etc.* using 3D printers, that grow inside the body and replace the originally faulty ones. The 3D printers help create both long-lasting and soluble items. This makes surviving an organ failure easier, if not confirmed.

### Wireless Brain Sensors

Scientists have been able to create an implant that can read brain data and can dissolve when it's no longer needed. This makes the reading much more accurate while allowing the patient to be comfortable during the process.

### Robotic Surgery

Robotic surgery is still in research. Though it is not completely trustworthy yet, in a few years it will be ready to provide service whenever needed. Enabling robotic surgery will hugely help in attending to emergency surgeries when a doctor is unavailable.

### 142 Emerging Computational Approaches in Telehealth and Telemedicine

### • Smart Inhalers

It tracks the daily inhaler usage of asthma patients and alerts them about their current health condition so that they contact a doctor accordingly.

These are only some of the latest works that are in progress at this moment. There will be many more inventions to look forward to in the future. The one major issue with these technologies is tons of data and their security. A huge amount of data is generated every day and this number will only keep increasing through the years. Managing all the data and keeping the data secure is going to be a major problem for IoT-cloud convergence. A huge amount of data will require large memory space for storage and processing. This memory space must be safe from all sorts of external and internal attacks like hacking attempts, untrustworthy employees, weak software security architecture, *etc.* This review elaborates on these issues and what strategies can be applied to tackle these. The case study at the end of this review highlights how the IoT cloud convergence can be utilized along with keeping the data secure.

### **CONCEPT OF IOT**

IoT is a network of physical objects, pieces of equipment, devices, automobiles, buildings, and other components incorporated into electronics, software circuits, transmitters, and network connectivity that enables data collection and trade is also known as the Internet of Things. In other words, IoT enables items to be remotely detected and controlled using current network frames. In multiple instances, it has been said that IoT is already here. It is not the future, but the present. IoT has quickly risen as a method of implementing cutting-edge technologies for various industries, even for those whose focus does not lie within the areas of technologies, like, media and communications, health sectors, *etc* [3]. Today, almost all industries are working on the deployment of IoT technologies in some way or the other. But, IoT is not something tangible. We won't see it as it grows. It is how more and more devices are being connected. It is a way devices can communicate with each other faster. Thus, IoT is something we will experience. More connectivity, faster communication, and access to more data are all indicators of IoT [4].

### **Feasible Applications of Iot**

IoT being the most demanded technology of today finds implementation in all fields of the industry, as shown in Fig. (1).

### **SUBJECT INDEX**

### A

Accelerometers 70, 84, 144 Access 154, 158 control system 154 restrictions 158 Access healthcare 2, 70 resources 2 Acute respiratory disease (ARD) 91 ADP payroll processing 146 Algorithms 43, 53, 60, 64, 66, 77, 78, 111, 109.131.135 comprehensive learning 131 machine-learning 111 meta-learning 53 Amalgamation 27 Analog communication techniques 119 Analysis of variance (ANOVA) 127, 128 Analyte 10 organic 10 Analytical algorithms 31 Anesthetic delivery devices 11 Apollo Telemedicine Networking Foundation (ATNF) 120 Applications 21, 130, 154 mobile-based 130 smartphone 21 software 154 Applied classification techniques 96 Apps 74, 94, 95, 96, 100, 102, 105, 130, 140, 147, 153, 155, 157 digital health 74 mobile 94. 95 Architecture 6, 53, 61, 94, 147, 149, 151, 155, 156, 161 cloud-based 149 fog-based 161 secure website 156 Arrhythmias 19 Artificial intelligence 26, 27, 28, 30, 31, 32, 33, 38, 39, 40, 70, 71, 72, 79, 84, 131 for telemonitoring 84

techniques 70 Aspirin 82 Asthma 20 attack 20 monitoring system 20 Audio-visual technology, real-time 135 Augmenting technology in healthcare 31 Authentication 93, 153, 157, 164 Automation 23, 28, 46, 70, 82 medical 23 muscles Robotic 23 Automobiles 142 Automotive applications 144

### B

Big data analytics in healthcare 78 Biometric-based authentication technique 93 Blood 8, 12, 13, 14, 15 heart pumping 12 Blood pressure 14, 15, 19, 20, 118 medication 118 sensors 14 tracking system 19 Bluetooth 6, 17, 164, 167 enabled transportable recording device 167 technology 164 Body area networks (BANs) 161

### С

Cameras 94, 144, 169 fast vocal folding 169 thermal 94 Cancer 22, 32, 47, 80, 82, 121, 132 screening outreach programs 121 therapy 22 Capabilities 3, 7, 27, 148, 150, 151 infinite virtual processing 148 Cardiovascular indicators 16

G. Madhu, Sandeep Kautish, A. Govardhan, Mathura Thapliyal & Avinash Sharma (Eds.) All rights reserved-© 2022 Bentham Science Publishers

#### 174

#### Subject Index

Cloud 19, 96, 108, 140, 145, 146, 147, 148, 149, 151, 153, 159, 160, 161, 163, 164, 168, 169, 170 and fog computing 19 architecture 140, 161 based anti-spam services 146 based IoT 147. 149 destination 153 ecosystems 170 global 151 integration 148 server instances 168 services integration 146 storage 96, 108 technology 169 Cloud computing 4, 20, 27, 93, 132, 147, 155, 156, 158 environment 155 platforms 132 systems 156 Clustered regularly interspaced short palindromic repeats (CRISPR) 141 Cognitive disabilities 22 Communication 23, 28, 29, 70, 79, 80, 83, 84, 117, 118, 119, 120, 121, 124, 133, 160, 161 encrypted 160 real-time electronic 79 technology 23, 70, 84, 117, 118, 119, 133 video-audio-based 120 Company medical realities 17 Compromised immune system 117 Computer vision 78 Consultation 16, 30, 70, 85, 120 electronic 70 Coronavirus 73, 74, 88, 89, 95, 96, 97 acute respiratory syndrome 89 disease 89 epidemic 74 outbreak 73.89 Cough 91, 92, 97 Covicare mobile application 96, 100, 102, 104, 105, 106, 107, 108 COVID-19 1, 26, 28, 31, 32, 38, 40, 70, 80, 85, 91, 96, 100, 109, 169

and influenza datasets 109 epidemic 80, 169 human-to-human transmission 91 pandemic 1, 26, 28, 31, 32, 38, 40, 70, 85, 96 transmission of 91, 100 Cross-validation method 167 Cryptography 143 Cutting-edge 20, 27, 28, 74 IoT 20 technologies 27, 28, 74 Cyber 27, 123 security 27 terrorism 123

### D

Damage, political 88 Database(s) 4, 14, 51, 95, 96, 100, 101, 103, 104, 105, 107, 108, 167 firebase 96. 108 public 95 real-time cloud 100, 101, 103, 104, 105, 107 systems 4 Data 158 sanitization processes 158 transfer 158 Dataset 54, 55 dermoscopic 54 gigantic 55 Deep 52, 79 reinforcement learning 79 residual network (DRN) 52 Deep learning (DL) 5, 30, 43, 44, 46, 53, 66, 131 and IoT 5 methods 44 technology 66 Depression tracking system 20 Detecting cardiovascular disease 94 Detection 14, 43, 46, 52, 53, 66, 91, 143, 167 automatic border 52 breast cancer 46 Development 88, 111, 146

environments 146 vaccination 111 vaccine 88 Devices 11, 12, 13, 14, 15, 18, 19, 21, 22, 27, 28, 129, 130, 131, 133, 142, 144, 145, 153, 154, 161 cuffless 19 diagnostic 11 infrared 18 mobile 133, 161 neuromonitoring 15 obstetric 15 rehabilitation 15 therapeutic 15 wireless 131 Diabetes 5, 13, 16, 18, 30, 31, 84, 109, 132 educator 13 mellitus (DM) 84 Diabetic retinopathy 78, 80 Diagnose voice pathology 161, 162 Diagnosing 48, 162 melanoma and non-melanoma 48 vocal pathology 162 Diagnostic 81, 131 processes 131 techniques 81 **Dialysis machinery 8** Diarrhea 92, 95, 109 Discreet transform wavelet 164 Disease(s) 23, 30, 31, 32, 40, 43, 44, 47, 49, 55, 82, 84, 88, 89, 90, 93, 96, 98, 109, 141 chronic obstructive pulmonary 84

dangerous 88 life-threatening 32

renal 109 viral 47

reducing infectious 23

Disorders 1, 5, 18, 49, 122

cardiovascular 49

digestive 122

neurological 5

### Е

EHR systems 73 Electrical activity 13 Electrocardiogram 5, 161, 164 Electroencephalogram 161 Electromyography 13 Electronic health technology 118 Encryption, hyper elliptical curve 143 Energy 9, 94, 144 consumption 144 harvesting technique 94 infrared 9

### F

Fatigue 95, 109 Finger stick blood glucose measurements 12 Fitness trackers 15, 17 consumer-grade 17 Fluid, interstitial 12 Force sensors 9 Fourier transform 164 Fourth-generation mobile networks 4 Framework 14, 52, 82, 98, 109, 147, 153, 169 cardiac sensor 14 Functions 13, 46, 110, 132, 144, 145, 153, 166 activation 46, 166 radial basis 166 Fungus 107 white 107 vellow 107 Fuzzy inference system 94

### G

Gadgets 3, 19, 33 wearable 3, 19, 33 wearable medical 3 Game-changing telehealthcare technology 133 Gene expression 73 Geolocation 16 Glucometers 1, 44

#### Subject Index

Glucose 12, 15, 16, 18 constant blood 16 meter 12 monitoring devices 15 sensors 12 Google 95, 146 App Engine 146 Maps 146 Play 95 Scholar 95 GPS technology 95

### Η

Hadoop processing 94 Hair removal 43, 57, 59, 60, 66 algorithm 57, 60, 66 Health 2, 5, 7, 26, 32, 33, 37, 38, 39, 81, 83, 93, 95, 117, 119, 122, 133, 135 conditions 2, 26, 32, 37, 38 management system 33 monitoring system 93 mental 83 practitioner 7 problems 2, 37, 39, 119 professionals 2, 81, 117 psychological 5 public 122, 133 recommender systems (HRS) 135 workers 95 Healthcare 2, 3, 4, 7, 21, 28, 29, 71, 72, 73, 79, 81, 83, 84, 88, 89, 93, 116, 117, 119, 122, 125, 131, 132, 135, 140 delivery 81, 117, 122 development 131 emergency preparedness 2 facilities 28, 119 facility wash 21 framework 71 infrastructure 73, 88 IoT devices 4 management 122 medical 71 remote 83

services 3, 29, 72, 79 systems 73, 84, 89, 93, 116, 119, 125, 132, 135, 140 technologies, traditional 131 telemedicine 7 virtual 81 Healthcare automation 23 systems 23 Healthcare industry 21, 23, 73, 133 global 133 Heart 19, 32, 107 attacks 32, 107 failure 107 monitoring system 19 High resolution images 59 Homeostasis 18 Home therapy 2 Human 27, 85 alike intelligent systems 27 Artificial Intelligence 85 Humidity 9, 10, 17, 164 environmental 164 sensors 9, 10 Hypertension 31, 132 Hypervisor 155, 156, 157 complexity 157

### I

Illness 2, 28, 29, 32, 40, 73, 84, 94, 118, 164 chronic 84
Images 13, 22, 44, 46, 48, 52, 53, 55, 57, 60, 61, 62, 63, 65, 66, 78 analysis process 44 preprocessing 46, 55, 60 processing 22 segmenting medium-resolution 52 sensors 13
Immunotherapy 48
Implementation of analytical algorithms 31
Indian 119, 133 Healthcare Delivery System 119 healthcare system 133
Industrial internet of things (IIoT) 144

### Emerging Computational Approaches in Telehealth and Telemedicine 177

Infection 18, 32, 33, 34, 48, 89, 100, 107, 117, 122 fungal 107 risk factors 89 Influenza research database 109 Information communication technologies (ICT) 70, 83, 119, 129, 130, 133 Infrared radiation 9 Integrated health information program (IHIP) 133 Intelligence, machine 8 Intelligent transportation systems 144 Internet 1, 18, 133 of medical things (IoMT) 1, 133 of-things technology 18 Intraepithelial carcinoma 54 IoT 3, 5, 6, 7, 8, 18, 23, 144, 145, 148, 160 equipment by malicious devices 160 framework in health care delivery 3 integrated industrial applications 144 monitoring systems 7 sensors 5.18 software developers 145 vstems 5, 6, 8, 23, 148 IoT and cloud 169, 170 ecosystems 170 technology 169 IoT applications 1, 5, 18, 143, 144, 152, 160 in healthcare 18 IoT-based 2, 5, 18, 20, 22 Applications 5 monitoring devices 20 medical care 2 technologies 22 temperature monitoring system 18 wheelchair tracking system 22 IoT-cloud 140, 142, 147, 148, 149, 151 convergence 140, 142, 147, 148, 149, 151 framework for 147, 148 integration 151 IoT devices 6, 18, 93, 148, 149, 150, 151, 152, 153 spanning 150 virtualization 151

### Κ

Karnataka telemedicine 120

### L

Laryngoscopes 162, 164 Learning 109, 165 algorithm 165 implementing machine 109 Light 4, 10, 12, 14, 15, 33 detecting resistor 12, 14 intensity 10 passing 14 sensors 4 Live migration 157 Lymphocytes 109

### Μ

Machine learning 10, 22, 73, 75, 77, 78, 88, 89, 94, 95, 96, 98, 108, 109, 111 algorithms 75, 77 inference 98 methods 78 techniques 22, 73, 88, 89, 94, 95, 96, 108, 109.111 Sensors 10 Maladaptive effects 136 Malignancies 49, 82 ordinary 49 prevalent 82 Malignant growths 49 Management 122, 144 disaster 122 waste 144 Mandatory processes 19 Measure 9, 10 humidity 9 magnetic fields 10 Mechanical congregations 49 Medical 1, 3, 9, 10, 16, 17, 71, 88, 117, 118, 125, 130, 131, 135

Madhu et al.

#### Subject Index

#### **Emerging Computational Approaches in Telehealth and Telemedicine** 179

care 3, 71, 117, 118, 135 devices 1 education 16, 17, 125, 135 educators 16 equipment 9, 10, 130, 131 grade blood pressure screens 16 internet of things (MIoT) 135 officials 88 Medical sensors 1, 4, 8, 94 battery-operated 94 Melanin 47 pigment 47 Melanocytes 47 Melanoma 43, 47, 50, 51, 55 detection 51 malignant 47 risk 43, 50, 55 Mel-frequency cepstral coefficients (MFCCs) 167 Methods 19, 23, 74, 82, 119, 163 computational 82 dynamic 74 multimedia 119 non-invasive 19, 163 non-parametric 23 Minimal laboratory tests 31 Mobile applications 21, 22, 30, 71, 88, 90, 95, 96, 98, 100 remote 30 stores 100 Mobile Based Applications 130 Multiple sclerosis 122 Music amplification 15 Myocardial 82,100, 106 biomarkers 100, 106 infarction 82

### Ν

National teleconsultation service 130 Natural 33, 76, 135, 144 disasters 135, 144 language processing 33, 76 Network 4, 52, 97, 121, 123, 131, 142, 143, 149, 151, 155, 161, 165 community 97 mobile 161 Neural conditions 46 Neural networks 44, 46, 52, 61, 78, 94 artificial 46 Nodular melanoma 47 Non-COVID vaccine 85 Non-cryptographic security techniques 153 Non-invasive technique 19

### 0

Obstacles, legislative 124 Open artificial pancreas system (OpenAPS) 143 Oscillometric readings 16 Otorhinolaryngology 122 Oxygenation 19 Oxygen sensors 10

### P

Physiology-based end-to-end security (PEES) 161 Post-COVID data 111 Pre-assessment techniques 98 Pressures 9, 14, 16, 19 diastolic 14.16 systolic 14, 19 Pseudonym technique 159 Psychotropic substances 123 Public health 89 efforts 89 preparation 89 Pulmonology 37 Python 60, 61, 110 language 110 libraries 60, 61

### Q

Quarantine period 102

Madhu et al.

### R

Radiography 121 Recuperation therapy system 22 Registered medical practitioner (RMP) 123 Regulations, implemented new telemedicine 73 Reinforcement learning (RL) 79 Remote health monitoring application (RHMA) 26, 33, 34, 35, 37, 38, 39, 40 Resistive humidity sensors 9 Resources 2, 90, 116, 124, 125, 141, 150, 151, 157. 159. 160. 161 combined 150 diverse 161 Respiratory therapy devices 15 Retinal conditions 46 Reverse-transcriptase polymerase chain reaction 92 Revolutionary transformation 28 **Risk-reduction measures 89** RL applications in healthcare 79 Robotization of healthcare 23

### S

Saarbrucken voice database (SVD) 164, 167 Saas desktop applications 145 Satcom-based telemedicine technology 120 Security 149, 155, 158 ramifications 158 vulnerabilities 149, 155 Segmentation 51, 52, 53 melanocytic lesion 52 methods 52 Sensor(s) 3, 4, 5, 6, 8, 9, 10, 11, 12, 13, 14, 17, 18, 22, 94 biochemical 17 electrodes 9 float 13 optical heart rate 12 pressure 4 Service(s) 2, 71, 73, 79, 118, 134, 135, 159 health-related 71, 118

medical 73, 79 mobile 134 mobile phone 2 providers, public Healthcare 135 repository bookmark 159 therapeutic 118 Signal 10, 11, 15 electroencephalogram 15 transducer 10 transduction 11 Signs monitoring devices 15 SIoT 151, 152 general 151 method 152 recommendation system 152 Skills speaking 163 Skin 43, 46, 53, 55, 61, 83 cancer 43, 46, 83 conditions 46 deformities 46 injuries 53, 61 malignancies 55 Skin diseases 43, 52, 54 non-segmented 54 Skin lesions 43, 51, 52 analysis 51 abnormal 43 analyses 52 melanocytic 52 Sleep monitoring devices 15 Smart 17, 76, 135, 144 electronic devices monitor 76 fabrics 17 health recommender systems 135 training IoT technology 144 Smartphones 2, 17, 18, 33, 35, 74, 94, 133, 150, 164, 167 mobile 18 Smartwatches 15, 16, 38 Social IoT (SIoT) 151, 152 Software 31, 95, 124, 125, 129, 130, 131, 142, 145, 154, 156 circuits 142 industry 31 networking 156

#### Subject Index

open-source 95 operating system 154 services 129 solutions 130, 131 web-based 130 well-developed 129 Soil analysis 144 Sore throat 91, 109 Speech 16, 83, 163 data 163 therapy 16 to-text conversion 83 Sphygmomanometer 5 Storage 134, 142, 145, 146, 147, 150, 151, 164 constrained 147 and processing of Big data 134 Streptokinase 82 Sunlight-based keratosis 54 Surgeries 16, 30, 32, 122, 134, 141 plastic 122 robotic 141 System 21, 22, 46, 79, 88, 89, 90, 93, 95, 96, 97, 98, 99, 100, 130, 134, 153, 155, 157, 164.167.169 cloud-based 79, 155 cyber-physical 134 hypervisor 157 mobile-based 130 respiratory 90, 97, 98

### Т

Tasks 27, 52 cognitive 27 troublesome 52 Technologies 4, 19, 27, 36, 71, 81, 82, 132 deep-learning 36 imaging 81 leverage 132 mobile 82 sensor 4, 19 transform 27 wireless 71 Technology harnesses 141 **Telecommunications 118 Teleconference 35** Teleconsultation 38, 71, 74, 116, 119, 122, 125 Tele 79, 80, 82, 118, 120, 133 dermatology 79, 80, 82 education 120, 133 health 118 Telediagnosis 82, 85 Telegram 35 Telehealth 79 asynchronous 79 synchronous 79 Telehealth market 74 **Telematics** 144 Telemedicine 1, 29, 34, 38, 71, 73, 74, 81, 119, 120, 124, 125, 129, 131, 133, 134, 135 delivered 120 efforts 120 framework 1 implementation of 73, 81, 119, 124, 125, 133 networks 71, 120 practice 74 procedure 34 programs 135 satellite-based 120 screening 134 services 29, 38, 120, 124 system 129, 131 Telemedicine application 30, 32, 33, 38, 118, 122 remote health monitoring 33 Telemedicine software 129, 130 web-based 130 Teleradiology 38 **Telesurgery 38** Therapy 16, 22, 48, 121, 131 radiation 48 surgical 16 techniques 131 Thermal conductivity humidity sensors 9 Tomography, computed 92

### 182 Emerging Computational Approaches in Telehealth and Telemedicine

Tools 28, 40, 53, 77, 84, 86 audio communication 86 support analytics 77 Tracking, obesity 16 Traditional confidentiality algorithms 154 Translation, mathematical 44 Transmit healthcare information 70 Trauma 18, 26

### U

UV radiation 47

### V

Vasopressor 79 Vehicle telematics 144 Video 28, 79 communication 79 processing 28 Virtual 83, 156 care diagnostics 83 healing 83 network protection 156 server-based Web sites 156 Virtual reality (VR) 16, 17, 134, 141 technologies 16 Virus transmission 135 Vocal pathology 162, 163 Voice 161, 162, 166, 168, 169 disease 161, 162 pathology detection system 166, 168, 169

### W

Wearable devices 1, 15, 23, 27, 38, 76, 77, 93, 135 Web 33, 146 camera 33 services 146 Web-based 119, 130 applications 119, 130 software 130 Madhu et al.

Wireless 4, 13, 131, 151

pill endoscopy 13

network connections 4



## G. Madhu

Dr.G.Madhu is a professor in the Department of Information Technology, VNR Vignana Jyothi Institute of Engineering and Technology, Hyderabad-90, India. His research interests are in computer vision, machine learning, and deep learning, which include the fundamentals of algorithms and mathematical modeling.



# Sandeep Kautish

Dr. Sandeep Kautish is working as Professor and Dean-Academics at LBEF Campus, Kathmandu, Nepal, in academic collaboration with Asia Pacific University of Technology & Innovation Malaysia. His research interests are in computational intelligence in healthcare, business intelligence, machine learning, the Internet of Things, and intelligent systems in social networks.



# A. Govardhan

Dr.A.Govardhan is presently a Professor of Computer Science & Engineering and Rector, Jawaharlal Nehru Technological University, Hyderabad (JNTUH), India. He is the recipient of the Best Senior Scientist Award (2018), Dewang Mehta Academic Leadership Award (2017), Dr. Sarvepalli Radhakrishnan National Award, A.P. State Government Best Teacher Award (2012), Pride of Asia International Award, Best Principal, Bharat Seva Ratna Puraskar, CSI Chapter Patron Award, and Bharat Jyoti Award. His research interests are in areas including Data Warehousing & Mining, Information Retrieval Systems, Database Management Systems, Distributed Databases, Software Engineering, Object-Oriented Analysis & Design, and Software Testing Methodologies.



### Mathura Prasad Thapliyal

Dr. Mathura Prasad Thapliyal is a Professor in the Department of Computer Science Engineering, School of Engineering and Technology, HNB Garhwal University (A Central University), Srinagar (Garhwal), Uttaranchal, India. His areas of interest are Human-Computer Interaction, Mobile-HCI, Software Engineering, and Data Mining.



### Avinash Sharma

Dr. Avinash Sharma, presently Professor, Maharishi Markandeshwar Engineering College, Mullana, Ambala (Haryana), India. His research interests are in software engineering, machine learning, big data, cloud computing, and IoT.